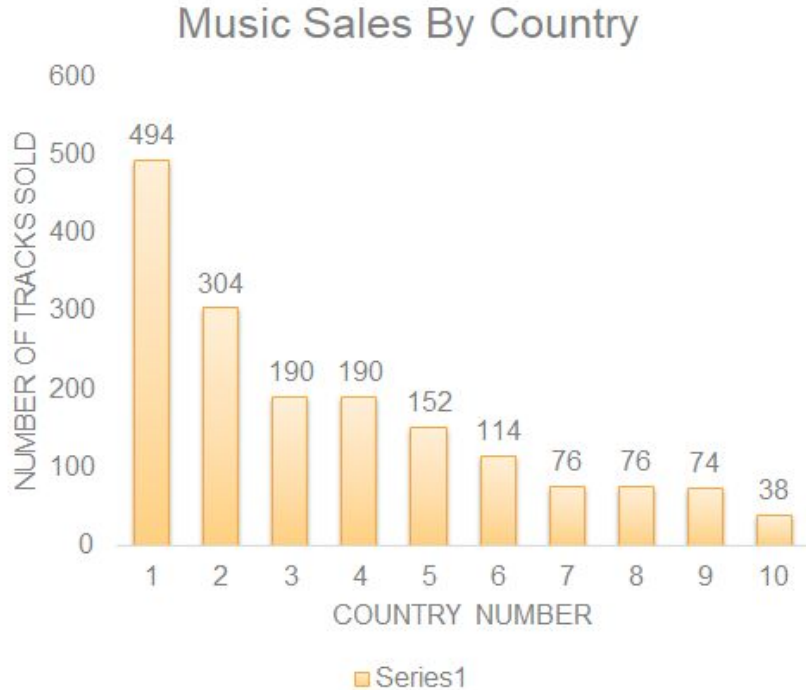


SQL Project

By Michael Johnson

Track Sales By Country

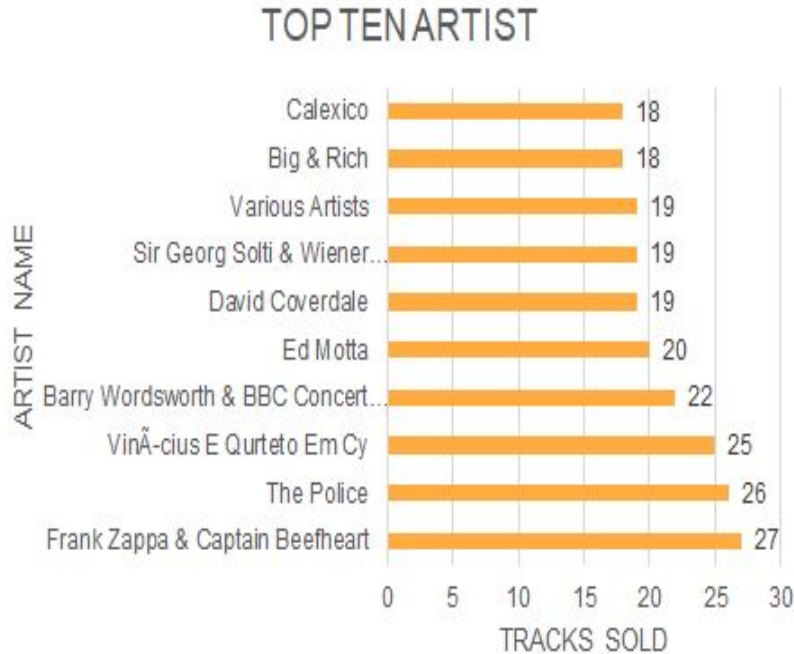


Country By Number

- | | |
|------------------|---------------|
| 1. United States | 6. UK |
| 2. Canada | 7. Czech |
| 3. Brazil | 8. Portugal |
| 4. France | 9. India |
| 5. Germany | 10. Argentina |

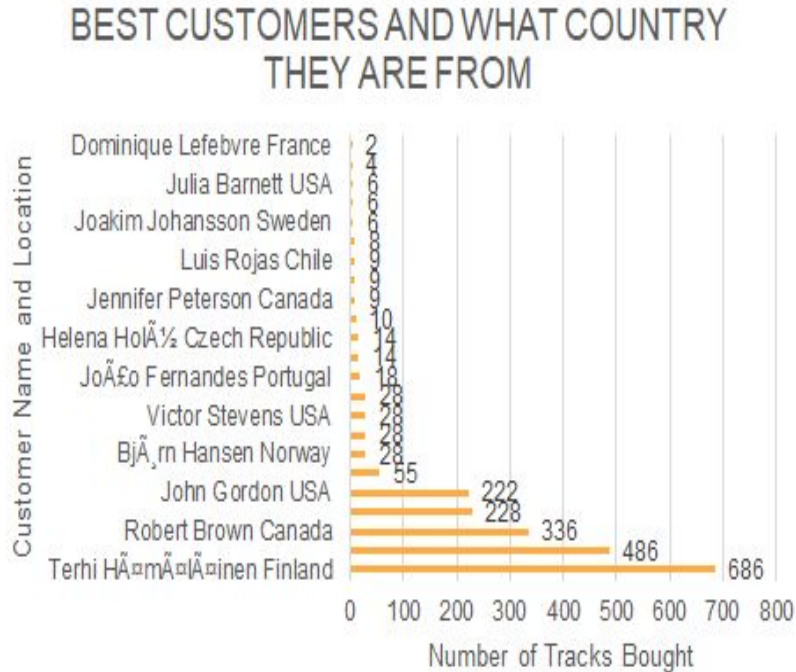
The country that sells the most music is the United States with a total of 494 tracks sold. This is followed by Canada with a total of 304 tracks sold and coming in third was Brazil with 190 tracks sold. The top two countries were in North America and are English speaking.

Top Ten Artist Of Tracks Sold



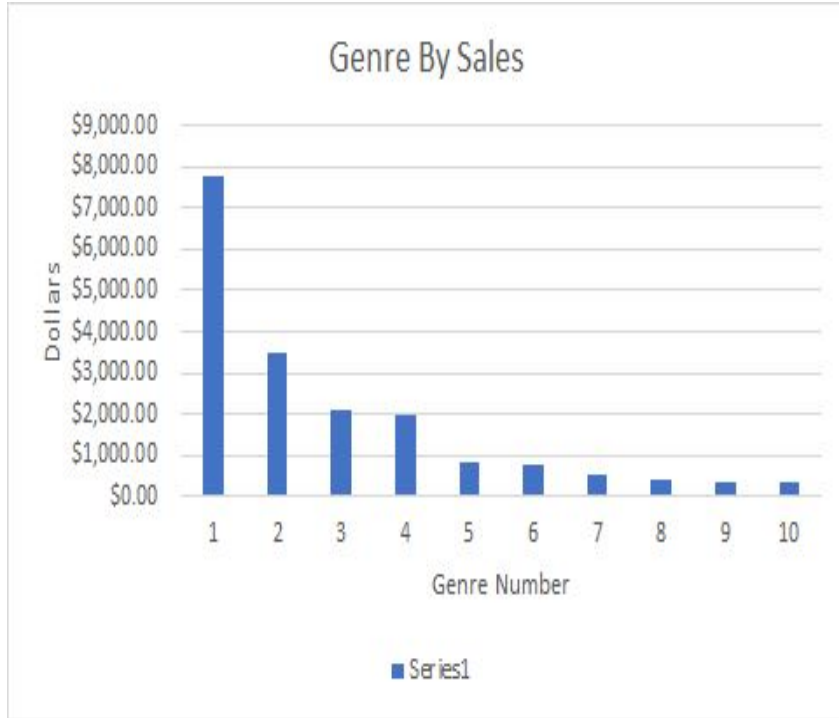
The best artist selling is Frank Zappa & Captain Beefheart with 27 songs sold followed by The Police with 26 and finally VinA-cius E Qurteto m Cy with 25 songs sold. The top two bands were American bands while the third one was a Brazilian band.

Tracks Sold By Customer



The customer who bought the most tracks was from Finland and their name was Terhi (?). They were followed by Robert Brown from Canada and John Gordon from the United States. The most country represented in this data set was the United States.

Amount The Top Ten Genre Sold



Country Code

- | | |
|-----------------------|-------------|
| 1. Rock | 6. Jazz |
| 2. Latin | 7. Drama |
| 3. Metal | 8. Blues |
| 4. Alternative & Punk | 9. R&B Soul |
| 5. TV Show | 10. Reggae |

As we clearly see the most popular genre of music sales is rock or rock and roll. It is more than double the second one which is Latin.