

## FILTER PANEL

Outlet Location... ▾

All ▾

Outlet Size ▾

All ▾

Item Type ▾

All ▾

**\$1.20M**

TOTAL SALES



**\$141**

AVERAGE SALES



**8523**

NO OF ITEMS



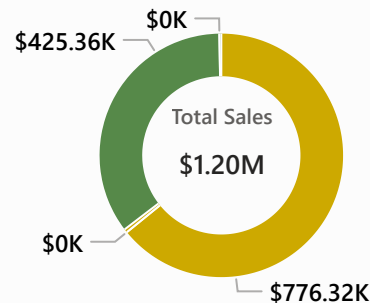
**3.9**

AVERAGE RATING



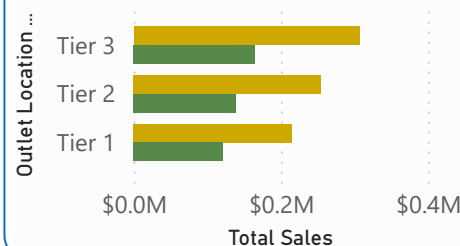
### FAT CONTENT

● Low Fat ● Regular



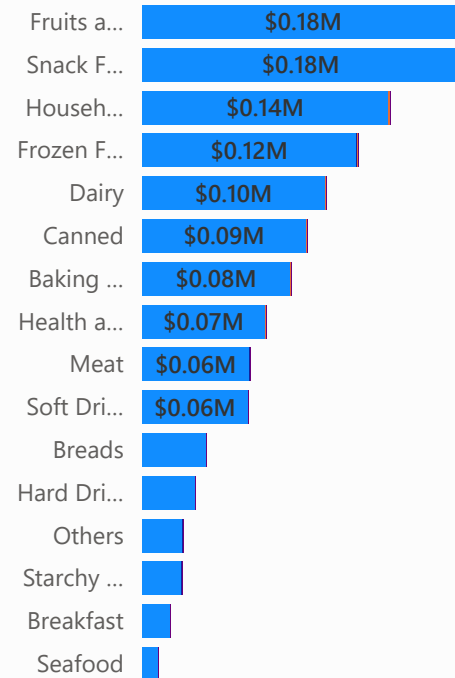
### FAT BU OUTLET

● Low Fat ● Regular

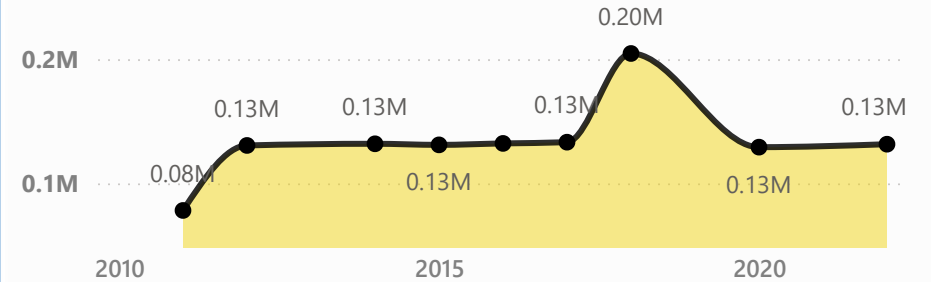


### ITEM TYPE

● Total Sal... ● Average... ● No of it...

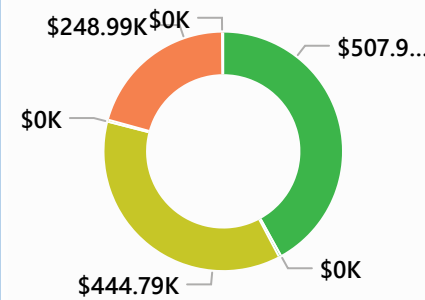


### OUTLET STABLISHMENT

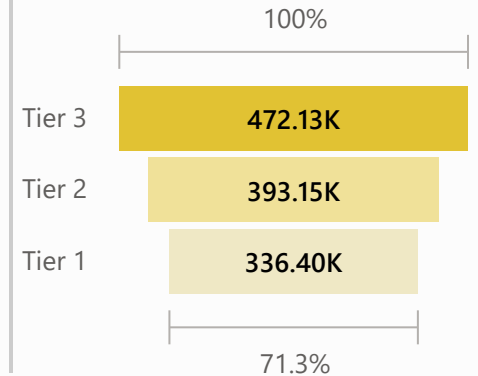


### OUTLET SIZE

● Medium ● Small ● High



### OUTLET LOCATION



Outlet Type	Total Sales	Average Rating	No of item	Average Sales	Item Visibility
Supermarket Type2	\$1,31,478	3.93	928	\$142	56.62
Grocery Store	\$1,51,939	3.93	1083	\$140	113.57
Supermarket Type1	\$7,87,550	3.92	5577	\$141	338.65
Supermarket Type3	\$1,30,715	3.91	935	\$140	54.80
Total	\$12,01,681	3.92	8523	\$141	563.64