

DAILY SAFETY LOGS REPORT

Date

Apr 23, 2024

Created At

May 23, 2024

Branch

Logs Recorder

YOUR SAFETY IS OUR MISSION

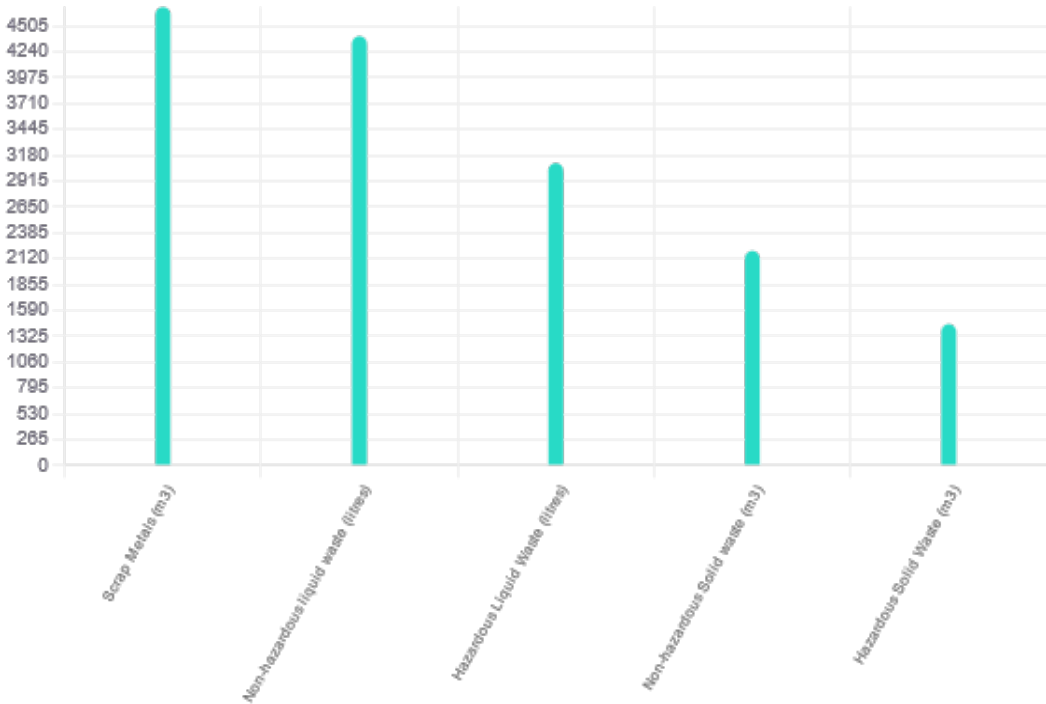


HSE Performance Report

Date	Apr 23, 2024
Staff No.	12.5
Average hrs/day	10
Total working hrs	260
Hrs Lost (From LTI)	4
Total Safe hrs	256

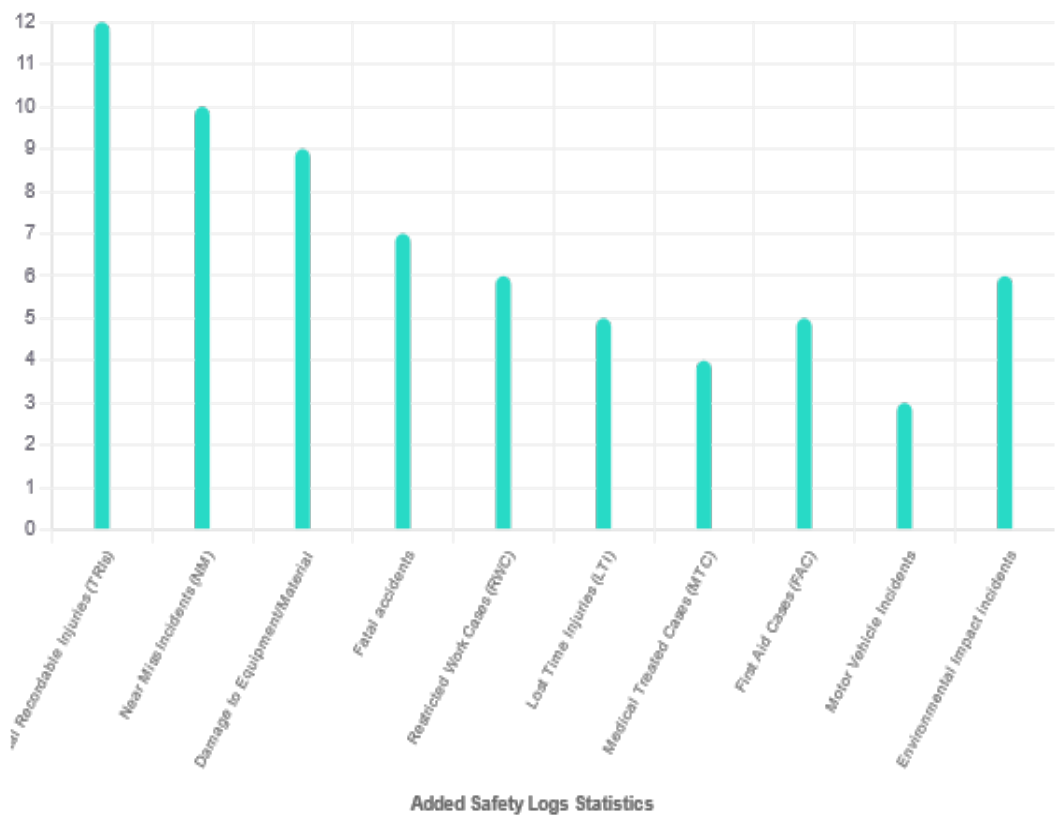
Environmental Indicators

Hazardous Solid Waste (m3)	1450
Non-hazardous Solid waste (m3)	2200
Hazardous Liquid Waste (litres)	3100
Non-hazardous liquid waste (litres)	4400
Scrap Metals (m3)	4700



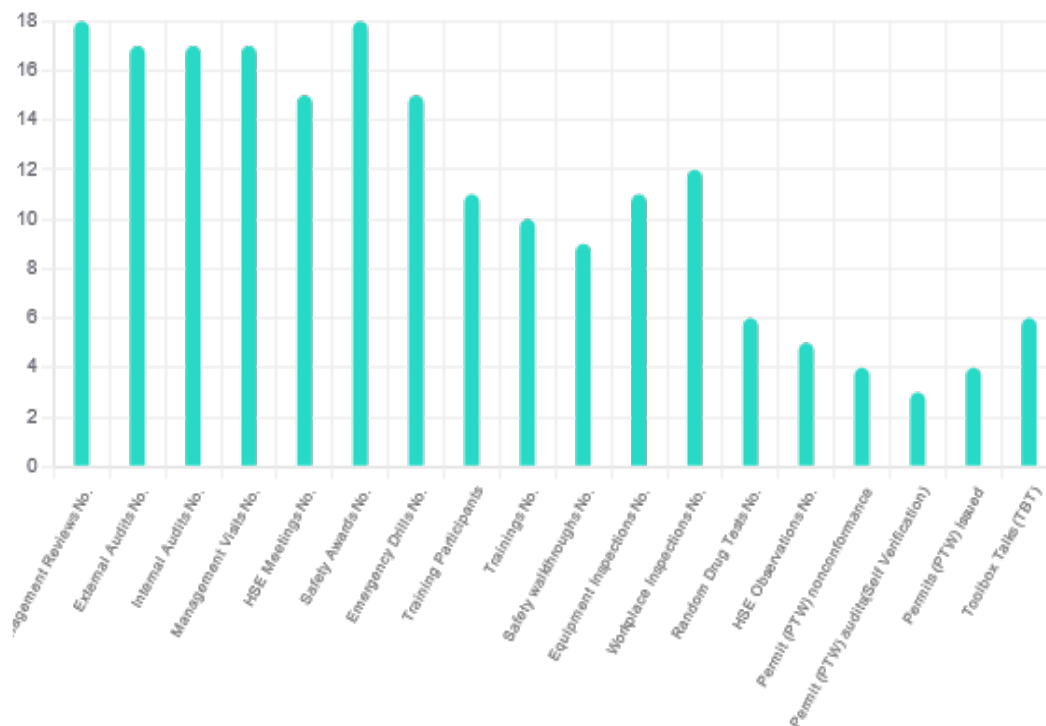
Safety Lagging indicators

Environmental Impact incidents	6
Motor Vehicle Incidents	3
First Aid Cases (FAC)	5
Medical Treated Cases (MTC)	4
Lost Time Injuries (LTI)	5
Restricted Work Cases (RWC)	6
Fatal accidents	7
Damage to Equipment/Material	9
Near Miss Incidents (NM)	10
Total Recordable Injuries (TRIs)	12



Safety Leading indicators

Toolbox Talks (TBT)	6	Permits (PTW) Issued	4
PTW - Self Verification	3	Permit (PTW) nonconformance	4
HSE Observations No.	5	Random Drug Tests No.	6
Workplace Inspections No.	12	Equipment Inspections No.	11
Safety walkthroughs No.	9	Trainings No.	10
Training Participants	11	Emergency Drills No.	15
Safety Awards No.	18	HSE Meetings No.	15
Management Visits No.	17	Internal Audits No.	17
External Audits No.	17	Management Reviews No.	18



Added Safety Logs Statistics

YOUR SAFETY IS OUR MISSION