

Total Employees

1470

Female

588 40%

Male

882 60%

Deserves Promotion

72 4.9%

Not Deserves Promotion

1398 95.1%

Deserves for Retirement

117 8.0%

Not Deserves for Retirement

1353 92.0%

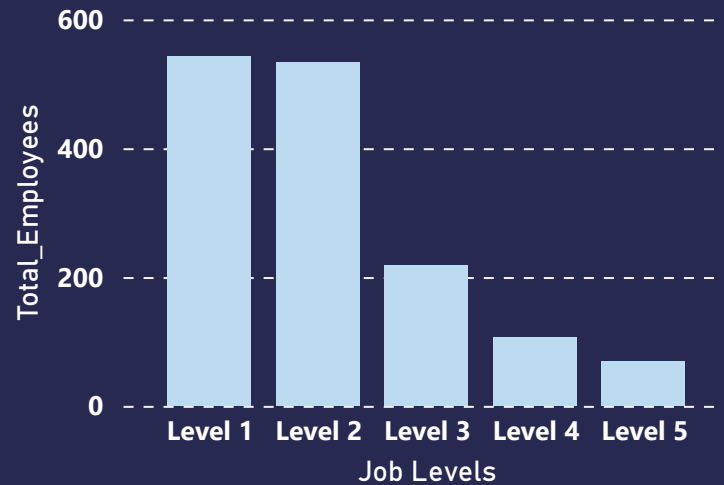
HR Dashboard

Home

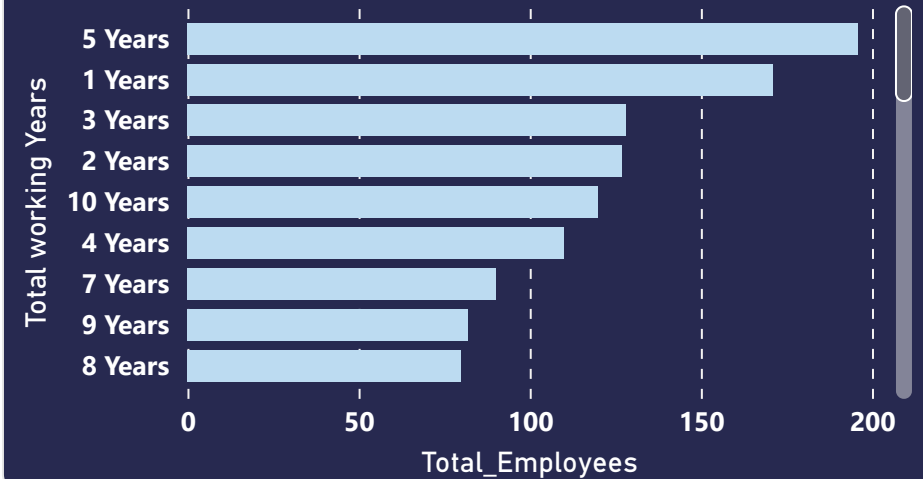
Details

Action

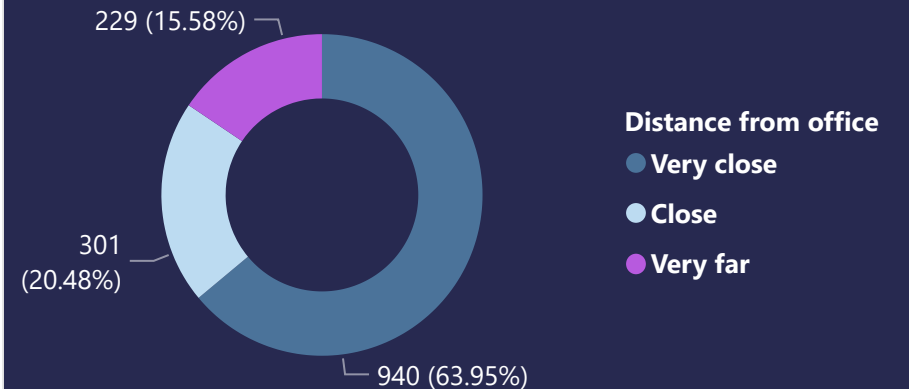
Total Employees by Job Levels



Total Employees by Total working Years



Total Employees by Distance from office



Total Employees

1470

Female

588 40%

Male

882 60%

High Employee Rating

84.6%

Low Employee Rating

15.4%

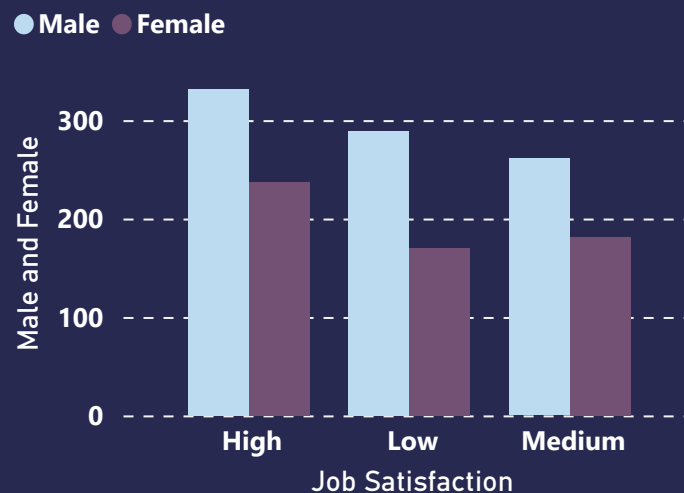
HR Dashboard

Home

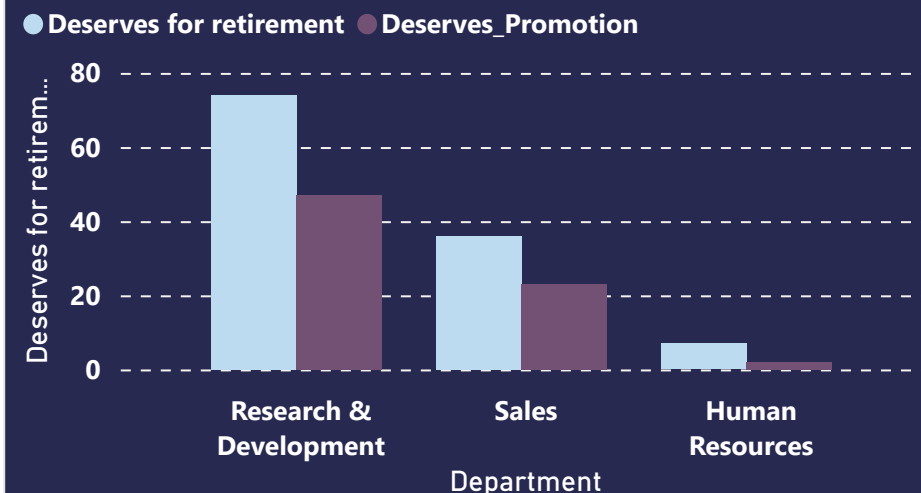
Details

Action

Male and Female by Job Satisfaction

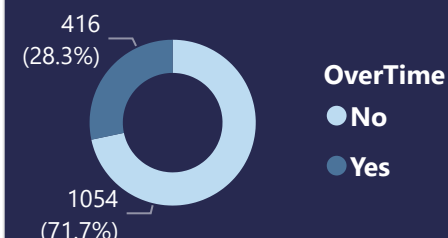


Deserves for retirement and Promotion by Department



JobRole	Total_Employees	Deserves_Promotion	Deserves for retirement
Healthcare Representative	131	16	13
Human Resources	52		1
Laboratory Technician	259	3	5
Manager	102	22	44
Manufacturing Director	145	4	9
Research Director	80	8	20
Total	1470	72	117

Total Employees by OverTime



Total Employees

1470

Female

588 40%

Male

882 60%

Those are the set of
employees that would
either need to be
promoted or retired

HR Dashboard

Home

Details

Action

Employee name	Deserves for retirement
Wm S Goldschmidt	1
Windy A Dudek	1
Willia Vath	1
Walton S Keim	1
Violet L Ertel	1
Vikki N Lezama	1
Vernell X Amado	1
Vaughn Garica	1
Valene Z Woodmansee	1
Toya B Rawlins	1
Teresa M Bell	1
Total	117

Employee name	Deserves_Promotion
Adelaide L Harrop	1
Aiko Blossom	1
Alexis Q Grose	1
Aliza X Sammons	1
America V Lobel	1
Amiee Z Chaffins	1
Andrew Detweiler	1
Brendon E Mone	1
Buck H Rancourt	1
Candelaria Zajicek	1
Carlotta T Ryles	1
Carmelia E Bergeron	1
Total	72