

Credit Card Transaction Report

Revenue

57M

Total Interest

8.0M

Amount

46M

Count

667K

Week_Start_Date

All

Q4

Q3

Q2

Q1

Gold

Silver

Blue

Platinum

Low

Medium

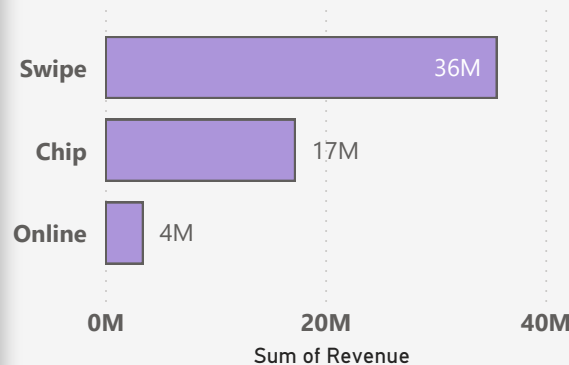
high

F

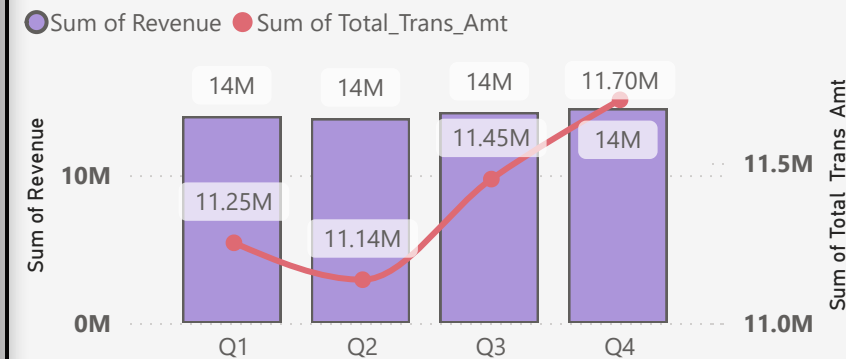
M

Card_Category	Sum of Revenue	Sum of Total_Trans_Amt	Sum of Interest_Earned
Blue	47188612	37840749	66,14,172.62
Silver	5659109	4647596	8,21,922.98
Gold	2533682	2091362	3,84,755.16
Platinum	1135608	953314	1,61,629.05
Total	56517011	45533021	79,82,479.81

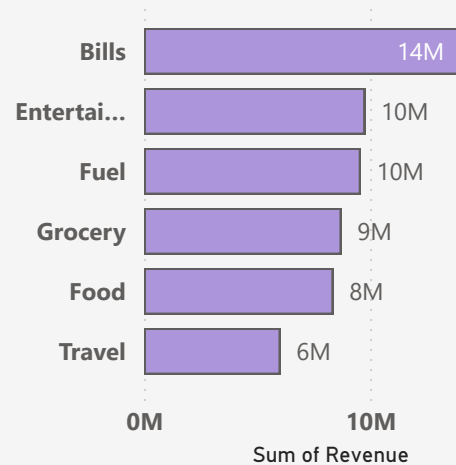
Sum of Revenue by Use Chip



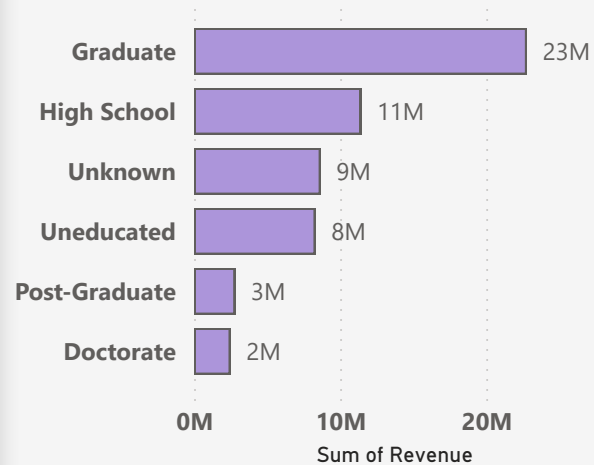
QTR Revenue and Total_Trans_Amt



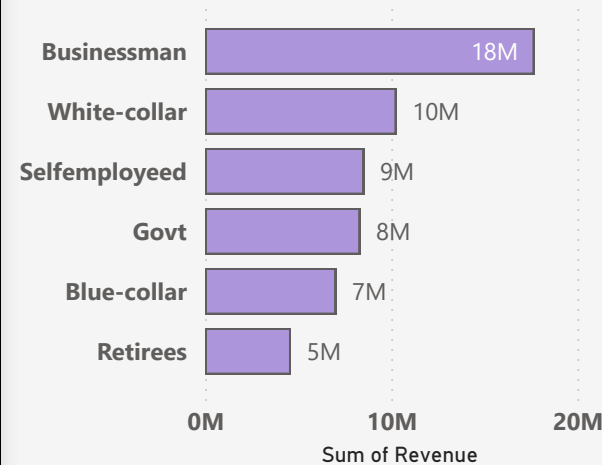
Revenue by Exp Type



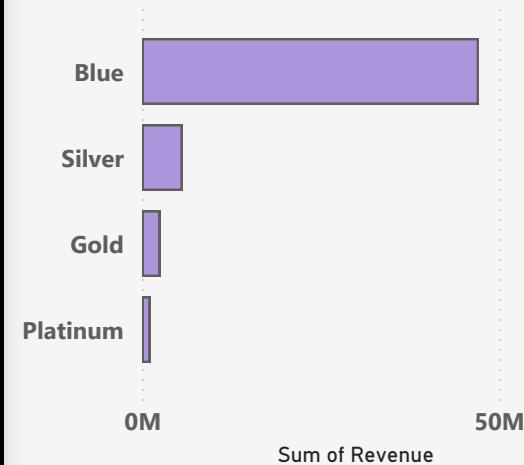
Revenue by Education_Level



Sum of Revenue by Customer_Job



Revenue by Card_Category





Credit Card Customer Report

Revenue

57M

Total Interest

8.0M

Avg Income

57K

CSS

3.19

Q4

Q3

Q2

Q1

Week_Start_Date

All

Gold

Silver

Blue

Platinum

Swipe

Online

Chip

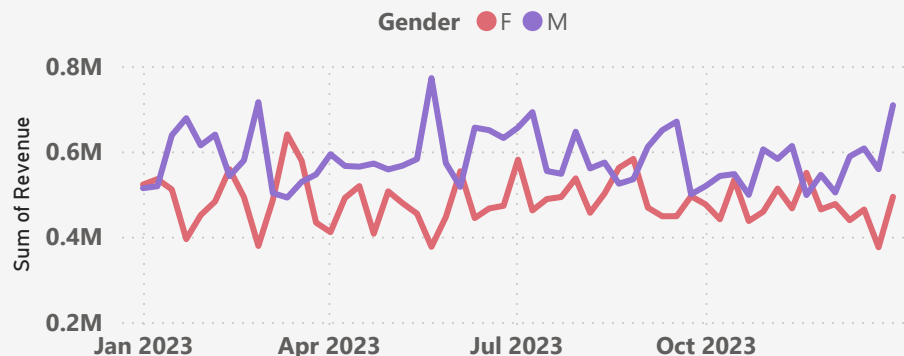
M

31M

F

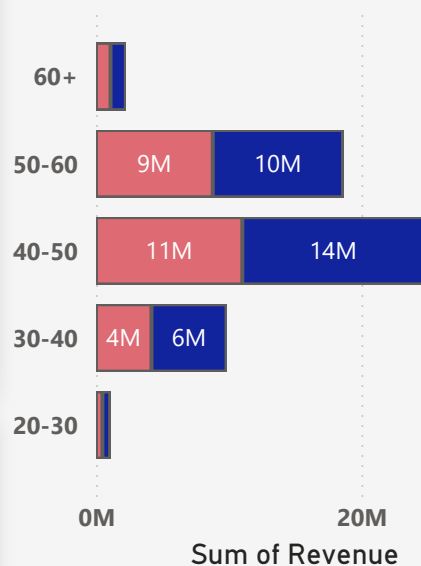
26M

Revenue by week

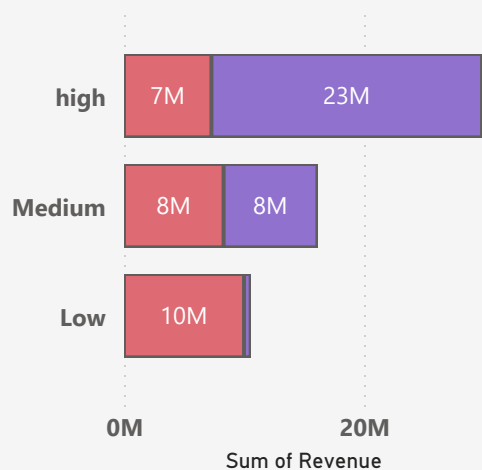


Customer_Job	Sum of Revenue	Sum of Interest_Earned	Sum of Income
Businessman	17697472	25,84,604.01	190350431
White-collar	10283124	14,64,690.92	105618475
Govt	8335534	11,82,230.84	90834727
Selfemployed	8542826	11,41,510.40	77659931
Blue-collar	7040606	9,67,751.42	73516911
Retirees	4617448	6,41,692.22	49619308
Total	56517011	79,82,479.81	587599783

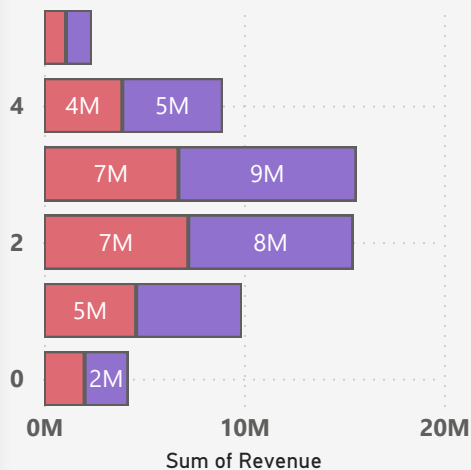
Revenue by Age



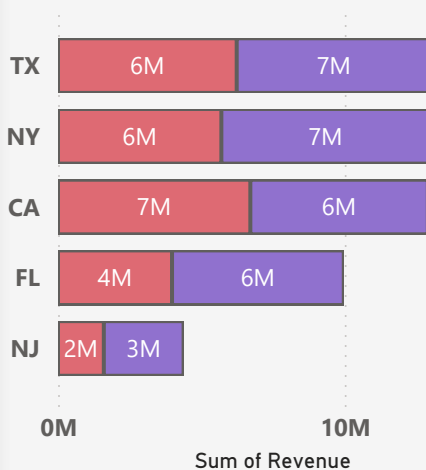
Revenue by Income



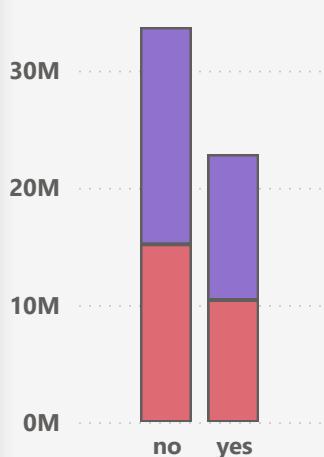
Revenue by Dependent Count



Revenue by State Code



Revenue by Car Own



Revenue by Marital status

