

Cucumber Report

Dec 20, 2023, 6:38:10 AM

Start : Dec 20, 6:35:53.657 AM

End : Dec 20, 6:38:09.476 AM

Duration : 2 m 15.819 s

Features

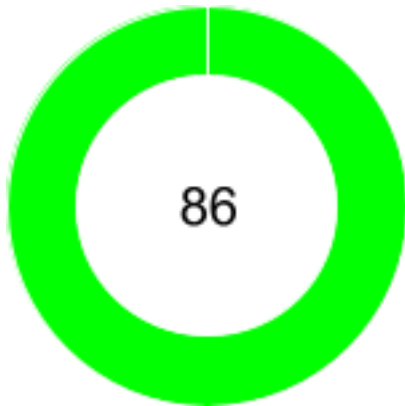
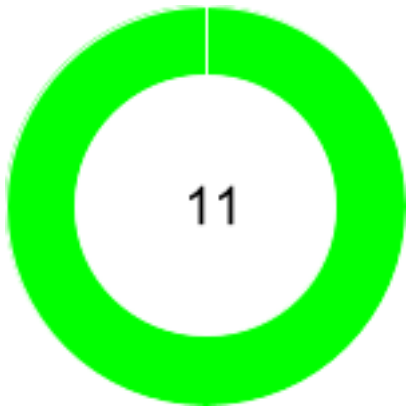
Scenarios

Steps

PASSED - 4
FAILED - 0
SKIPPED - 0

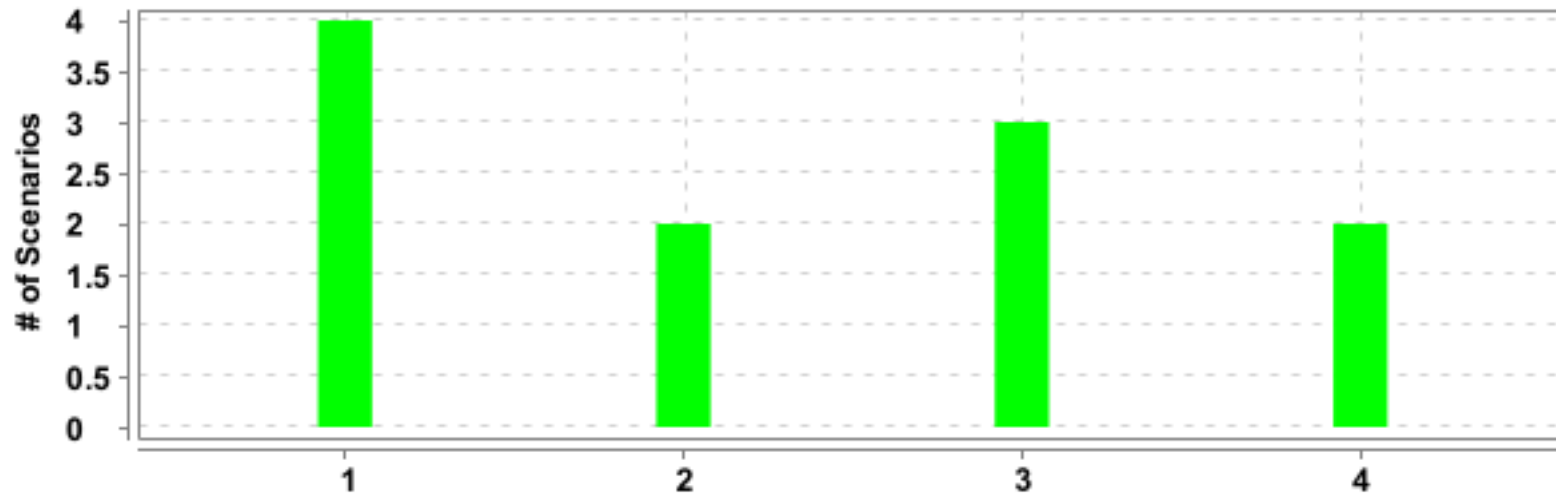
PASSED - 11
FAILED - 0
SKIPPED - 0

PASSED - 86
FAILED - 0
SKIPPED - 0

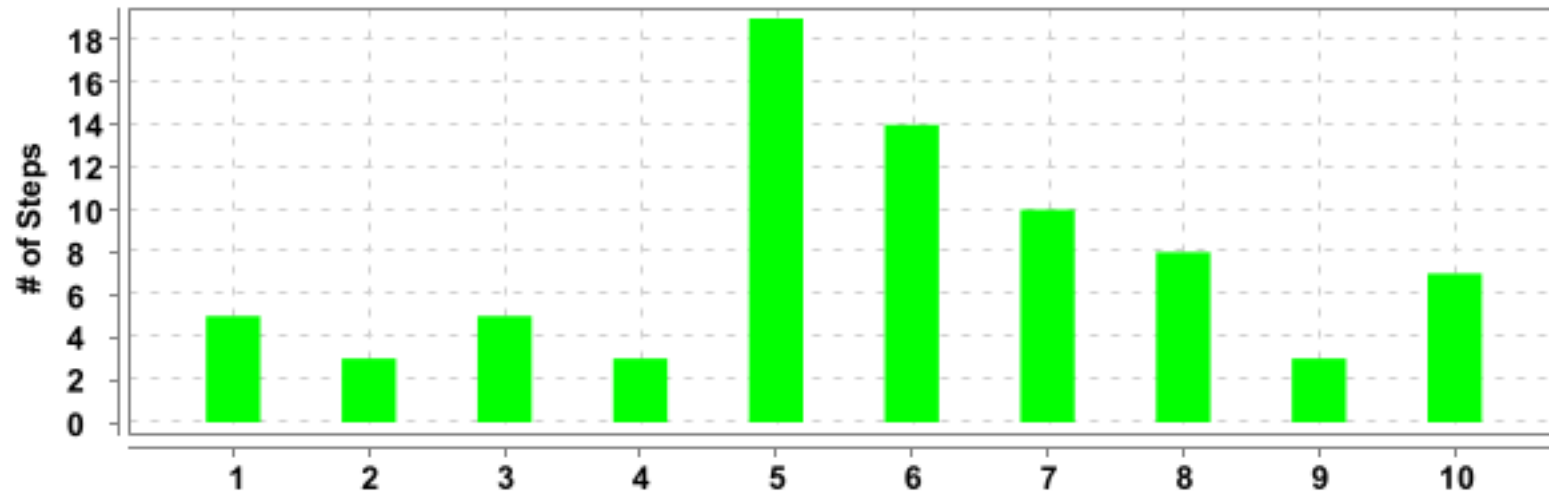


Feature		Scenario				Step			
Name	Duration	T	P	F	S	T	P	F	S
<u>Login</u>	34.444 s	4	4	0	0	16	16	0	0
<u>My Info</u>	43.284 s	2	2	0	0	33	33	0	0
<u>Leave</u>	27.965 s	3	3	0	0	21	21	0	0
<u>PIM</u>	30.089 s	2	2	0	0	16	16	0	0

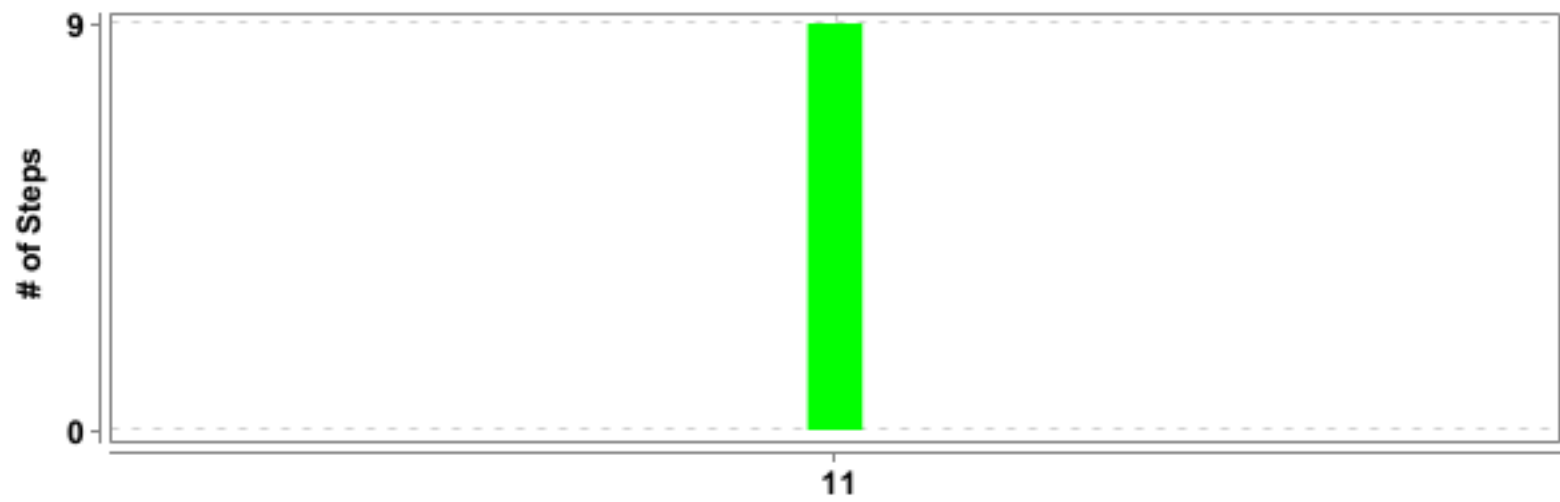
Tag	Scenario				Feature			
Name	T	P	F	S	T	P	F	S
@LOGIN01	1	1	0	0	1	1	0	0
@Login	4	4	0	0	1	1	0	0
@LOGIN02	1	1	0	0	1	1	0	0
@LOGIN03	1	1	0	0	1	1	0	0
@LOGIN04	1	1	0	0	1	1	0	0
@MYINFO01	1	1	0	0	1	1	0	0
@MyInfo	2	2	0	0	1	1	0	0
@MYINFO02	1	1	0	0	1	1	0	0
@Leave	3	3	0	0	1	1	0	0
@LEAVE01	1	1	0	0	1	1	0	0
@LEAVE02	1	1	0	0	1	1	0	0
@LEAVE03	1	1	0	0	1	1	0	0
@PIM	2	2	0	0	1	1	0	0
@PIM01	1	1	0	0	1	1	0	0
@PIM02	1	1	0	0	1	1	0	0



#	Feature Name	T	P	F	S	Duration
1	Login	4	4	0	0	34.444 s
2	My Info	2	2	0	0	43.284 s
3	Leave	3	3	0	0	27.965 s
4	PIM	2	2	0	0	30.089 s


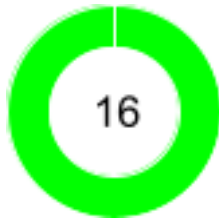


#	Feature Name	Scenario Name	T	P	F	S	Duration
1	<u>Login</u>	<u>Ensure the error message is displayed when username and password invalid</u>	5	5	0	0	11.746 s
2	<u>Login</u>	<u>Ensure the error message is displayed when username and password empty</u>	3	3	0	0	8.616 s
3	<u>Login</u>	<u>Successfully logged in using valid account</u>	5	5	0	0	10.763 s
4	<u>Login</u>	<u>Successfully logged out</u>	3	3	0	0	3.272 s
5	<u>My Info</u>	<u>Successfully update personal details</u>	19	19	0	0	27.969 s
6	<u>My Info</u>	<u>Successfully update Contact details</u>	14	14	0	0	15.308 s
7	<u>Leave</u>	<u>Successfully add entitlements multiple employeee</u>	10	10	0	0	17.374 s
8	<u>Leave</u>	<u>Successfully apply leave 1 day</u>	8	8	0	0	7.541 s
9	<u>Leave</u>	<u>Successfully cancel apply leave</u>	3	3	0	0	3.041 s
10	<u>PIM</u>	<u>Successfully add employee</u>	7	7	0	0	18.142 s

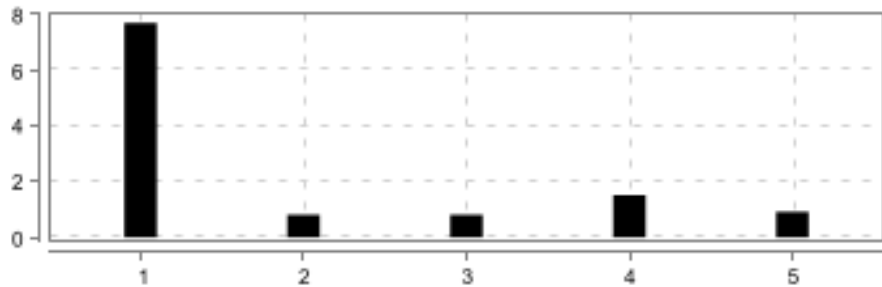



#	Feature Name	Scenario Name	T	P	F	S	Duration
11	<u>PIM</u>	<u>Successfully input job title</u>	9	9	0	0	11.941 s

Login

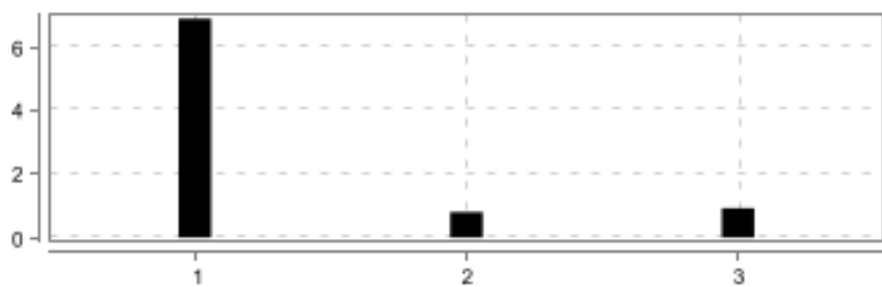

PASSED	DURATION - 34.444 s	Scenarios		Steps	
/ 6:35:53.657 AM // 6:36:28.101 AM /		Total - 4		Total - 16	
		Pass - 4		Pass - 16	
		Fail - 0		Fail - 0	
		Skip - 0		Skip - 0	

Ensure the error message is displayed when username and password invalid

<div>PASSED</div>	<div>DURATION - 11.746 s</div>	<div></div>	<div>Steps</div> <div>Total - 5</div> <div>Pass - 5</div> <div>Fail - 0</div> <div>Skip - 0</div>	<div></div>
<div>/ 6:35:53.660 AM // 6:36:05.406 AM /</div>				
<div>Login</div>				
<div>@LOGIN01 @Login</div>				

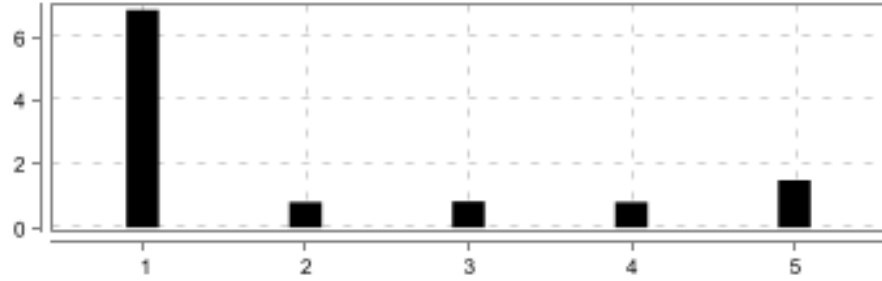

#	Step / Hook Details	Status	Duration
1	Given Navigate to the website	PASSED	7.677 s
2	When Input username field with invalid username	PASSED	0.815 s
3	And Input password field with invalid password	PASSED	0.807 s
4	And Click the login button	PASSED	1.517 s
5	Then Error message is displayed for invalid state	PASSED	0.917 s

Ensure the error message is displayed when username and password empty

<div>PASSED</div>	<div>DURATION - 8.616 s</div>		<div>Steps</div> <div>Total - 3</div> <div>Pass - 3</div> <div>Fail - 0</div> <div>Skip - 0</div>	
<div>/ 6:36:05.424 AM // 6:36:14.040 AM /</div>				
<div>Login</div>				
<div>@LOGIN02 @Login</div>				

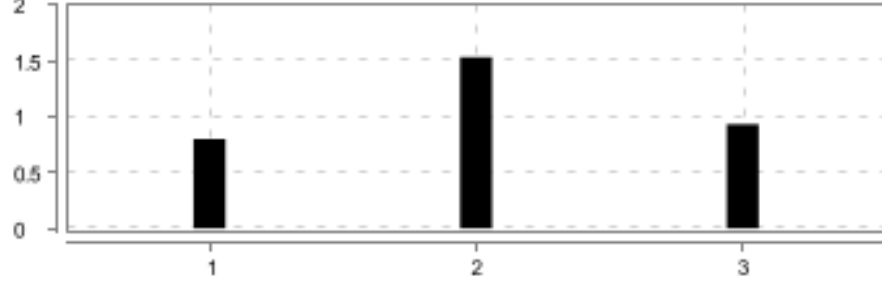

#	Step / Hook Details	Status	Duration
1	Given Navigate to the website	PASSED	6.885 s
2	When Click the login button	PASSED	0.806 s
3	Then Error message is displayed for empty state	PASSED	0.924 s

Successfully logged in using valid account

PASSED	DURATION - 10.763 s		Steps Total - 5 Pass - 5 Fail - 0 Skip - 0	
/ 6:36:14.053 AM // 6:36:24.816 AM /				
Login				
@LOGIN03 @Login				

#	Step / Hook Details	Status	Duration
1	Given Navigate to the website	PASSED	6.845 s
2	When Input username field with valid username	PASSED	0.802 s
3	And Input password field with valid password	PASSED	0.826 s
4	And Click the login button	PASSED	0.800 s
5	When The text Dashboard is visible in the page header	PASSED	1.486 s


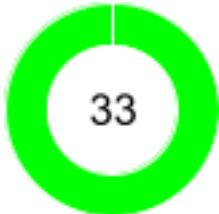
Successfully logged out

PASSED		DURATION - 3.272 s			<div>Steps</div> <div>Total - 3</div> <div>Pass - 3</div> <div>Fail - 0</div> <div>Skip - 0</div>	
/ 6:36:24.829 AM // 6:36:28.101 AM /						
Login						
@LOGIN04 @Login						

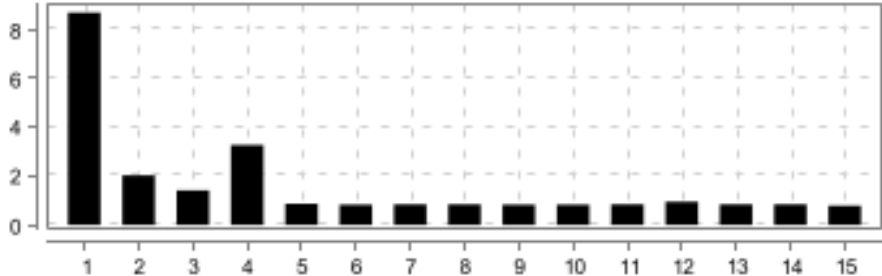
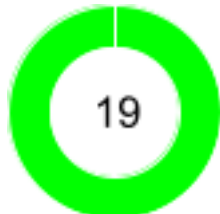
#	Step / Hook Details	Status	Duration
1	When Click the profile	PASSED	0.802 s
2	And Click the logoutbutton	PASSED	1.534 s

#	Step / Hook Details	Status	Duration
3	Then The text login is visible in the login page	PASSED	0.933 s

My Info

PASSED	DURATION - 43.284 s	Scenarios Total - 2 Pass - 2 Fail - 0 Skip - 0		Steps Total - 33 Pass - 33 Fail - 0 Skip - 0	
/ 6:36:28.121 AM // 6:37:11.405 AM /					

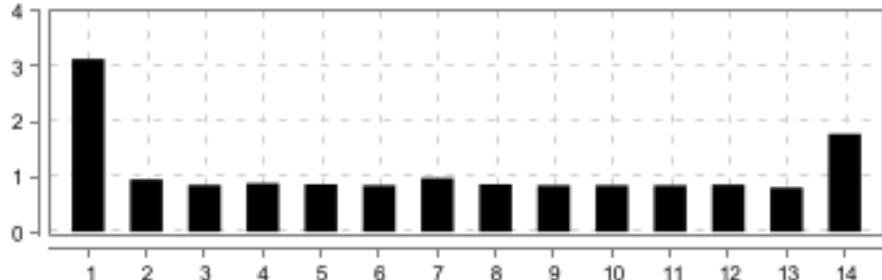
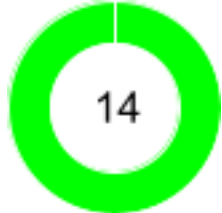
Successfully update personal details

PASSED	DURATION - 27.969 s		Steps Total - 19 Pass - 19 Fail - 0 Skip - 0	
/ 6:36:28.121 AM // 6:36:56.090 AM /				
My Info				
@MYINFO01 @MyInfo				

#	Step / Hook Details	Status	Duration
1	Given Already login	PASSED	8.694 s
2	When Click the my info module	PASSED	2.027 s
3	And Click personal details tab	PASSED	1.419 s
4	And Input employee fullname field	PASSED	3.272 s
5	And Input nickname field	PASSED	0.870 s
6	And Input employee id field	PASSED	0.823 s
7	And Input other id field	PASSED	0.837 s
8	And Input driver's license number field	PASSED	0.836 s
9	And Input license expiry date field	PASSED	0.824 s
10	And Input ssn number field	PASSED	0.831 s
11	And Input sin number field	PASSED	0.840 s
12	And Choose nationality dropdown	PASSED	0.952 s

#	Step / Hook Details	Status	Duration
13	And Choose marital status dropdown	PASSED	0.842 s
14	And Input date of birth field	PASSED	0.837 s
15	And Choose gender radio button	PASSED	0.792 s
16	And Input military service field	PASSED	0.836 s
17	And Choose smoker or not	PASSED	0.764 s
18	And Click the save button for personal details	PASSED	0.803 s
19	Then Success message is displayed for update personal details	PASSED	0.860 s

Successfully update Contact details

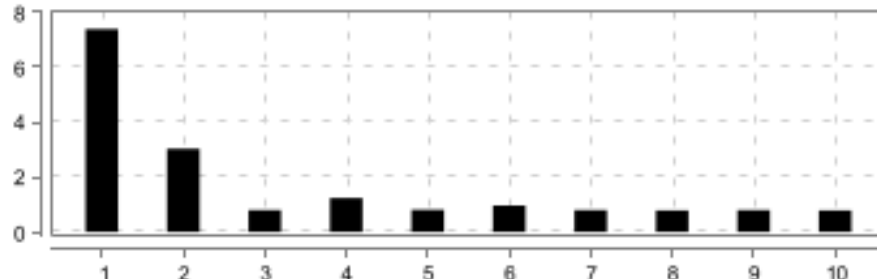
PASSED	DURATION - 15.308 s		<div>Steps</div> <div>Total - 14</div> <div>Pass - 14</div> <div>Fail - 0</div> <div>Skip - 0</div>	
/ 6:36:56.097 AM // 6:37:11.405 AM /				
My Info				
@MYINFO02 @MyInfo				

#	Step / Hook Details	Status	Duration
1	When Click contact details tab	PASSED	3.134 s
2	And Input street one field	PASSED	0.948 s
3	And Input street two field	PASSED	0.850 s
4	And Input city field	PASSED	0.876 s
5	And Input State field	PASSED	0.859 s
6	And Input zip field	PASSED	0.846 s
7	And Choose country dropdown	PASSED	0.975 s
8	And Input home field	PASSED	0.861 s
9	And Input mobile field	PASSED	0.844 s
10	And Input work field	PASSED	0.844 s
11	And Input work email field	PASSED	0.843 s
12	And Input other email field	PASSED	0.853 s
13	And Click the save button for contact details	PASSED	0.801 s
14	Then Success message is displayed for update contact details	PASSED	1.773 s

Leave

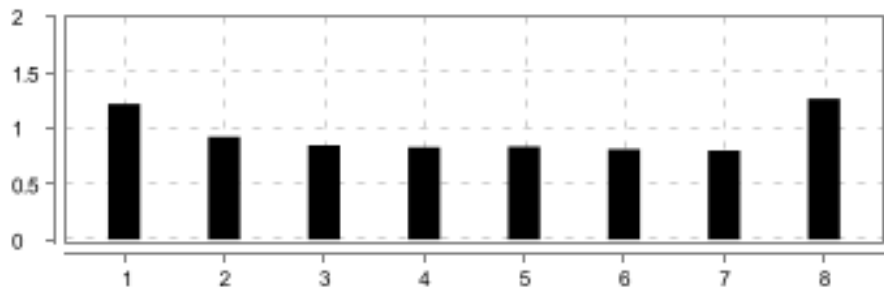

PASSED	DURATION - 27.965 s	Scenarios		Steps	
/ 6:37:11.415 AM // 6:37:39.380 AM /		Total - 3		Total - 21	
		Pass - 3		Pass - 21	
		Fail - 0		Fail - 0	
		Skip - 0		Skip - 0	

Successfully add entitlements multiple employeee

<div>PASSED</div>	<div>DURATION - 17.374 s</div>	<div></div>	<div>Steps</div>	<div><div><div></div></div><div>10</div></div>
<div>/ 6:37:11.415 AM // 6:37:28.789 AM /</div>			<div>Total - 10</div>	
<div>Leave</div>			<div>Pass - 10</div>	
<div>@Leave @LEAVE01</div>			<div>Fail - 0</div>	
			<div>Skip - 0</div>	

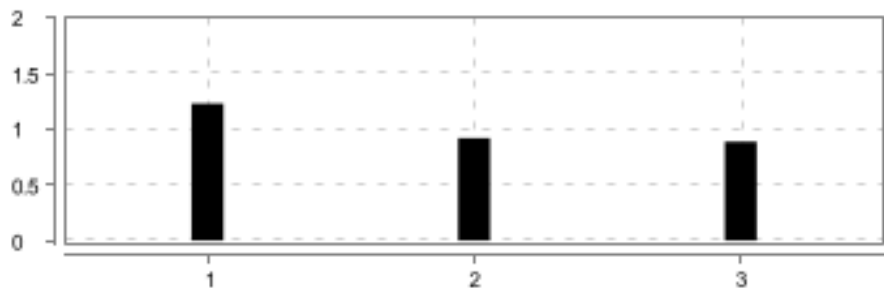

#	Step / Hook Details	Status	Duration
1	Given Already login	PASSED	7.382 s
2	When Click the leave button	PASSED	3.025 s
3	And Click entitlements in topbar menu	PASSED	0.799 s
4	And Click add entitlements in menu item	PASSED	1.236 s
5	And Choose add to radiobutton in add entitlements	PASSED	0.805 s
6	And Choose leave type dropdown in add entitlements	PASSED	0.968 s
7	And Input entitlement field in add entitlements	PASSED	0.793 s
8	And Click the save button for entitlement	PASSED	0.788 s
9	And Click the confirm button for entitlement	PASSED	0.792 s
10	And Success message is displayed for add entitlements multiple employeee	PASSED	0.783 s

Successfully apply leave 1 day

<div>PASSED</div>	<div>DURATION - 7.541 s</div>	<div></div>	<div>Steps</div> <div>Total - 8</div> <div>Pass - 8</div> <div>Fail - 0</div> <div>Skip - 0</div>	<div></div>
<div>/ 6:37:28.793 AM // 6:37:36.334 AM /</div>				
<div>Leave</div>				
<div>@Leave @LEAVE02</div>				


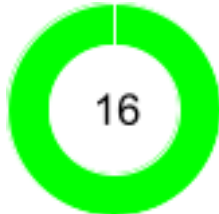
#	Step / Hook Details	Status	Duration
1	When Click apply in topbar menu	PASSED	1.219 s
2	And Choose leave type dropdown in apply leave	PASSED	0.925 s
3	And Input from date field in apply leave	PASSED	0.847 s
4	And Input to date field in apply leave	PASSED	0.829 s
5	And Choose duration dropdown in apply leave	PASSED	0.837 s
6	And Input Comment field in apply leave	PASSED	0.812 s
7	And Click the save button for apply leave	PASSED	0.802 s
8	Then Success message is displayed apply leave one day	PASSED	1.268 s

Successfully cancel apply leave

<div>PASSED</div>	<div>DURATION - 3.041 s</div>	<div></div>	<div>Steps</div> <div>Total - 3</div> <div>Pass - 3</div> <div>Fail - 0</div> <div>Skip - 0</div>	<div></div>
<div>/ 6:37:36.339 AM // 6:37:39.380 AM /</div>				
<div>Leave</div>				
<div>@Leave @LEAVE03</div>				

#	Step / Hook Details	Status	Duration
1	When Click my leave in topbar menu	PASSED	1.231 s
2	And Click the cancel button	PASSED	0.921 s
3	Then Success message is displayed cancel apply leave	PASSED	0.888 s

PIM

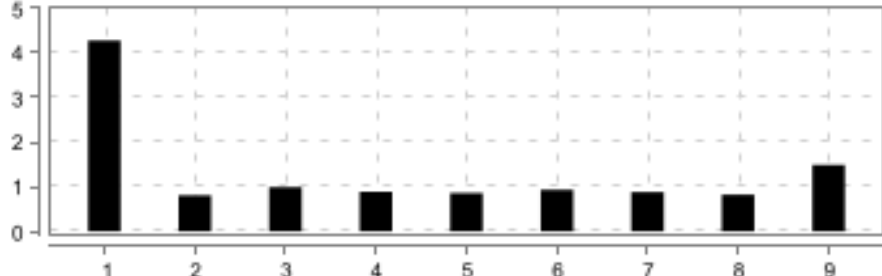

PASSED	DURATION - 30.089 s	Scenarios		Steps	
/ 6:37:39.387 AM // 6:38:09.476 AM /		Total - 2		Total - 16	
		Pass - 2		Pass - 16	
		Fail - 0		Fail - 0	
		Skip - 0		Skip - 0	

Successfully add employee

<div>PASSED</div>	<div>DURATION - 18.142 s</div>	<table border="1"><caption>Step Durations (Estimated)</caption><thead><tr><th>Step</th><th>Duration (s)</th></tr></thead><tbody><tr><td>1</td><td>8.5</td></tr><tr><td>2</td><td>3.0</td></tr><tr><td>3</td><td>1.5</td></tr><tr><td>4</td><td>3.5</td></tr><tr><td>5</td><td>1.0</td></tr><tr><td>6</td><td>1.0</td></tr><tr><td>7</td><td>1.0</td></tr></tbody></table>	Step	Duration (s)	1	8.5	2	3.0	3	1.5	4	3.5	5	1.0	6	1.0	7	1.0	<div>Steps</div> <div>Total - 7</div> <div>Pass - 7</div> <div>Fail - 0</div> <div>Skip - 0</div>	<div>7</div>
Step	Duration (s)																			
1	8.5																			
2	3.0																			
3	1.5																			
4	3.5																			
5	1.0																			
6	1.0																			
7	1.0																			
<div>/ 6:37:39.387 AM // 6:37:57.529 AM /</div>																				
<div>PIM</div>																				
<div>@PIM @PIM01</div>																				

#	Step / Hook Details	Status	Duration
1	Given Already login	PASSED	8.354 s
2	When Click the PIM module	PASSED	2.909 s
3	And Click add employee tab	PASSED	1.268 s
4	And Input new employee fullname field	PASSED	3.213 s
5	And Input new Employee id	PASSED	0.806 s
6	And Click the save button for add employee	PASSED	0.804 s
7	Then Success message is displayed for add employee	PASSED	0.785 s

Successfully input job title

PASSED	DURATION - 11.941 s		Steps Total - 9 Pass - 9 Fail - 0 Skip - 0				
/ 6:37:57.535 AM // 6:38:09.476 AM /							
PIM							
@PIM @PIM02							

#	Step / Hook Details	Status	Duration
1	Given Click job tab in employee list	PASSED	4.276 s
2	When Input join date field	PASSED	0.808 s
3	And Choose job title dropdown	PASSED	0.993 s
4	And Choose job category dropdown	PASSED	0.884 s
5	And Choose sub unit dropdown	PASSED	0.861 s
6	And Choose location dropdown	PASSED	0.928 s
7	And Choose employment status dropdown	PASSED	0.877 s
8	And Click the save button for job detail	PASSED	0.822 s
9	Then Success message is displayed for job detail	PASSED	1.487 s