

HealthStat

Elective Hip
Replacement Surgical
Inpatient Stays:
New York State

Home

LOS Comparision

Cost Comparision

Hospital Profile

Health Service Area

Capital/Adiron

49

Total Surgeons

2.39

Average LOS Days

15

Total Hospitals

2542

Total Discharges

Key influencers Top segments

What influences Average LOS Days to

Increase

When...

...the average of Average LOS Days increases by

apr_severity_of_illness_des...
is Extreme

9.02

apr_risk_of_mortality is
Extreme

6.11

apr_risk_of_mortality is
Major

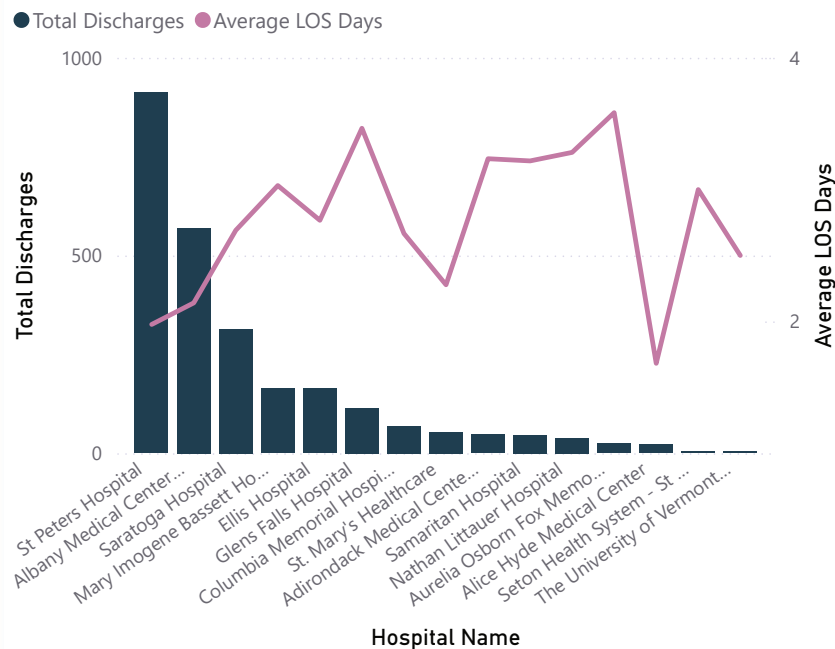
2.69

ccs_diagnosis_description is
Fracture of neck of femur
(hip)

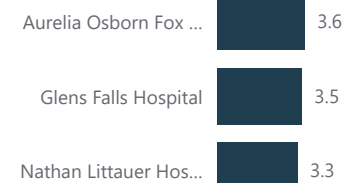
1.77

Sort by: **Impact** Count

Average LOS days and Total Discharges by Top 15 Hospitals



Top 3 Average LOS Days



Bottom 3 Average LOS Days



Health Service Area

Capital/Adiron

\$13,873

Average Cost Per Discharge

2.39

Average LOS Days

15

Total Hospitals

2542

Total Discharges

Key influencers Top segments

What influences Average Cost Per Discharge to

Increase

?

When...

...the average of Average Cost Per Discharge increases by

apr_severity_of_illness_desc is Extreme

\$37.24K

apr_risk_of_mortality is Extreme

\$24.18K

health_service_area is New York City

\$13.98K

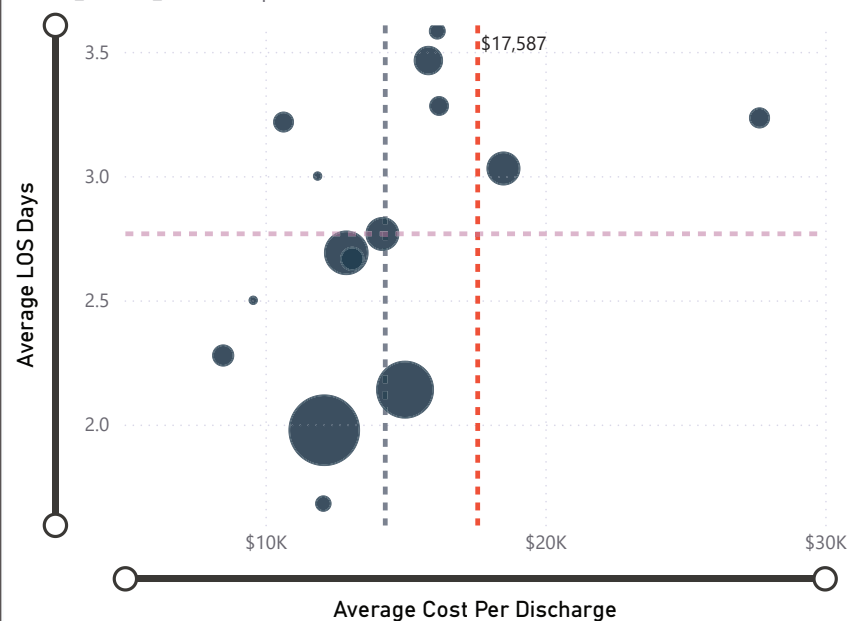
patient_disposition is Inpatient Rehabilitation Facility

\$6.19K

Sort by: **Impact** Count

Avg Cost Per Discharge v/s Avg LOS Days by Hospital

health_service_area ● Capital/Adiron



Top 3 Average Cost Per Discharge

| | |
|------------------------|-------|
| Adirondack Medical ... | \$28K |
| Mary Imogene Basse... | \$19K |
| Nathan Littauer Hos... | \$16K |

Bottom 3 Average Cost Per Discharge

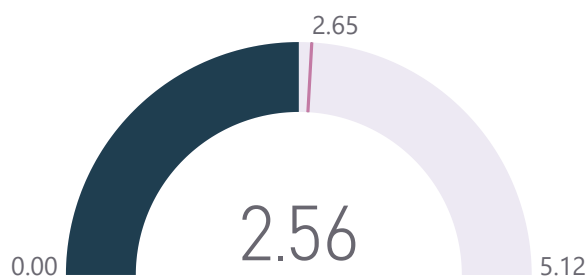
| | |
|--------------------------|---------|
| Samaritan Hospital | \$10.7K |
| The University of Ver... | \$9.6K |
| St. Mary's Healthcare | \$8.5K |

Hospital Name

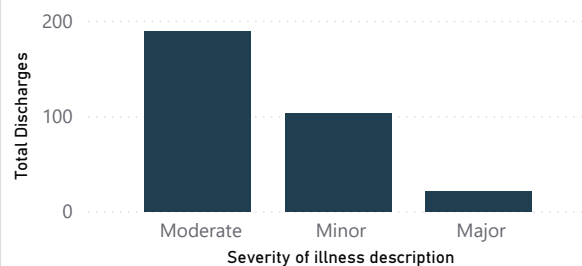
University Hospital

Hospital Profile: University Hospital

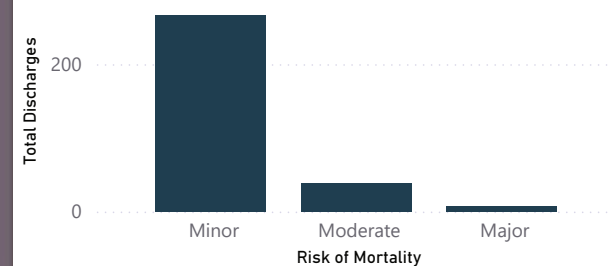
Average LOS Days



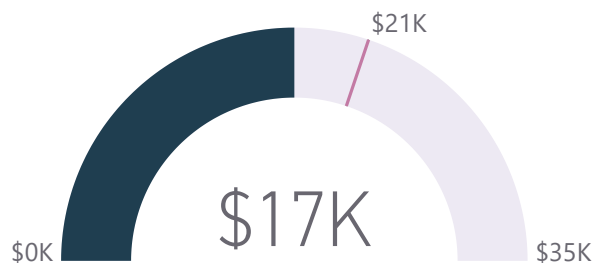
Total Discharges by Severity of illness description



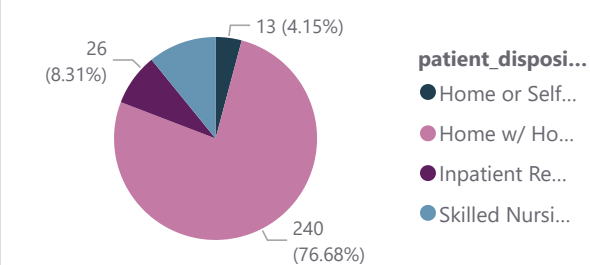
Total Discharges by Risk of Mortality



Average Cost Per Discharge



Total Discharges by patient_disposition



Total Discharge by diagnosis description

