

Big Fashion Group Sales Dashboard

Fashions Direct

Next Look

All Chains

Financial ...

2015/16

2016/17

2017/18

State

ACT

NSW

NT

QLD

SA

TAS

VIC

WA

Category

Accessories

Groceries

Home

Hosiery

Intimate

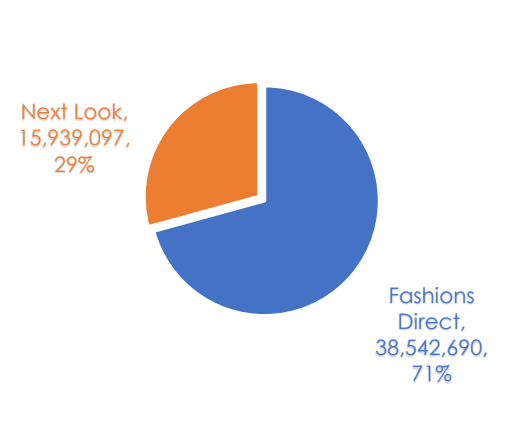
Juniors

Kids

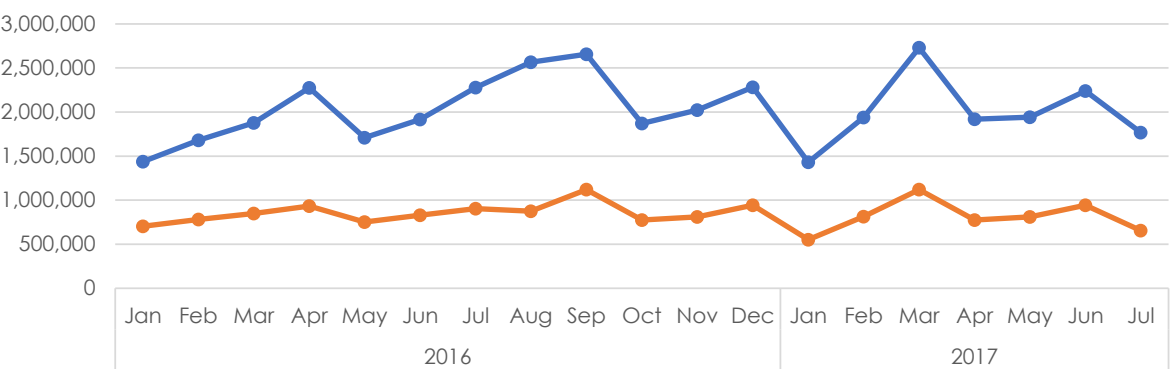
Mens

Shoes

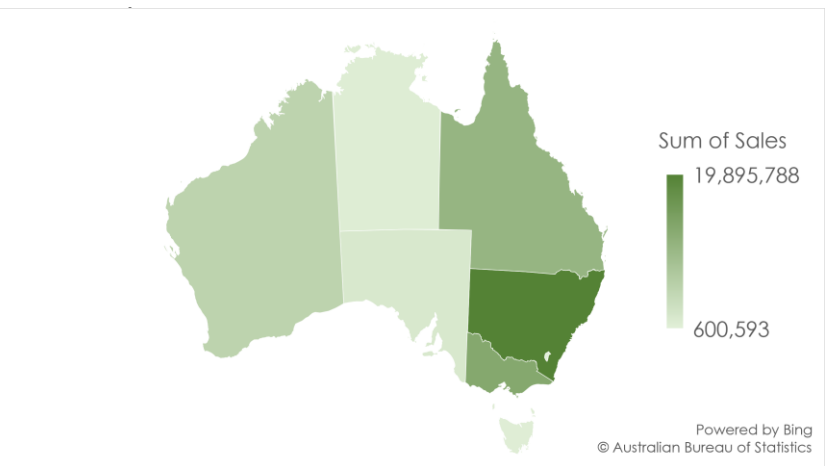
Womens



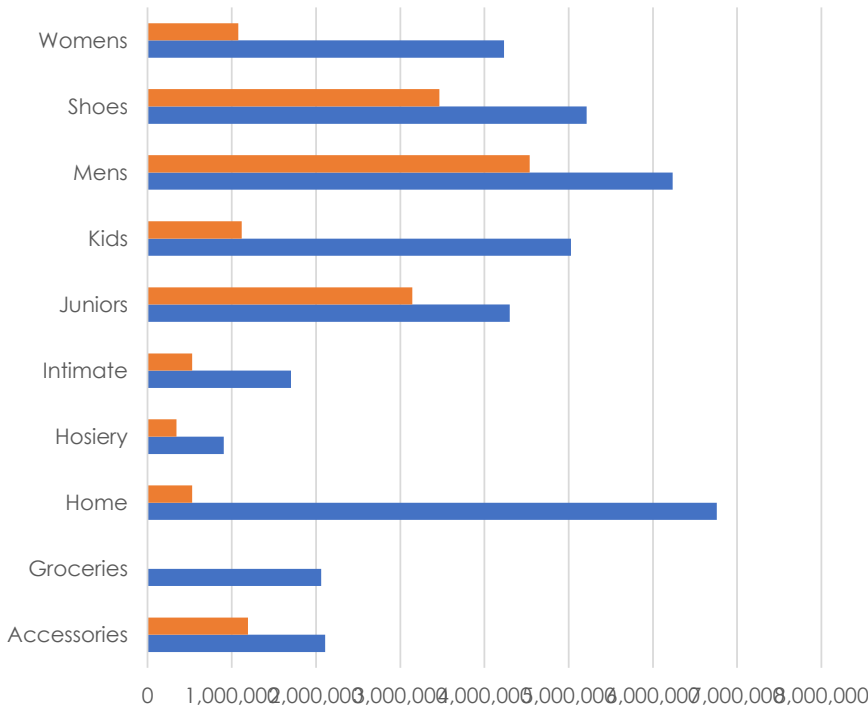
Sales by Chain



Sales Total and Trend by State				
State	All Chains	All Chains Trend	Next Look	Fashions Direct
ACT	\$ 600,593			
NSW	\$ 19,895,788			
NT	\$ 1,177,674			
QLD	\$ 10,881,631			
SA	\$ 1,996,088			
TAS	\$ 1,064,825			
VIC	\$ 13,195,249			
WA	\$ 5,669,941			



Sales by Category



Sales by Manager for each State

