

Create the CRUD project, and match the following Requirements:

- 1- Display a warning message when there is no data available.
- 2- When data is available, display the table according to the design specifications.
- 3- Upon form submission, the new data must appear as a new row in the table.
- 4- If the user submits the form without filling it out, the table should not be updated. Additionally, display an alert informing the user that empty data cannot be added.
- 5- After a successful creation, the form should be cleared to allow the user to enter new data.
- 6- The "Clear" button should empty the form.
- 7- When the user clicks the "Edit" button, the data should be displayed in the form, and the button text should change from "Create" to "Update".
- 8- The update functionality should modify the existing row data instead of creating a new row.
- 9- Upon clicking the "Update" button, the button text should revert to "Create" and the form should be cleared for new data entry.
- 10- When the user clicks the "Delete" button on a row, the row should be deleted without altering the order of the remaining rows.
- 11- As a bonus, use a user-friendly alert library, such as SweetAlert, to prompt the user for confirmation before deleting a row, allowing them to confirm or cancel the deletion.





CRUD SYSTEM

productName:

ProductCategory:

ProductPrice:

ProductDescription:

index	name	category	price	description	update	delete
1	hfx	vdzhf	dghgs	dghbgsdjhdsjgh		
2	bfdabihfh	dfhbgsd	gsdnsdhn	dsghbdsghnr		
3	sdghsdng	sgndhgnsf	sdfnfs	ngsnfgns	