

# HR Analytics



Marital Status

All

Gender

All

Department

All

Education Field

All

Education

All

Clear Slicers

Attrition Count

237

Total Employees

1470

Attrition Rate

16.1%

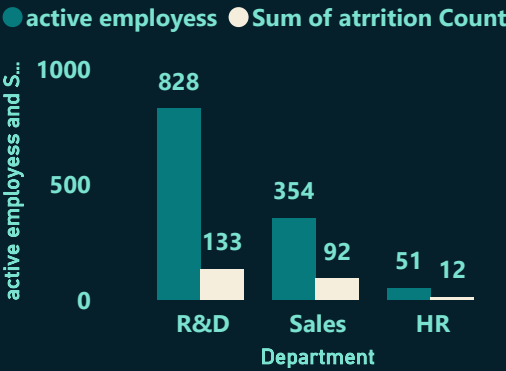
Active employees

1233

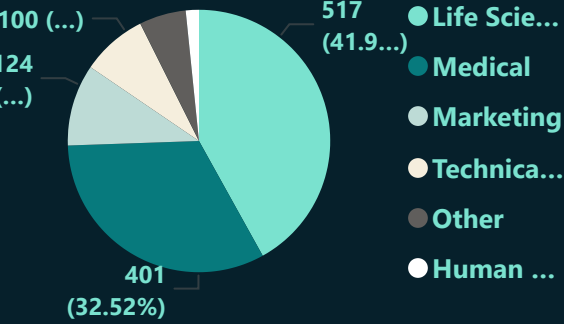
Average Age

37

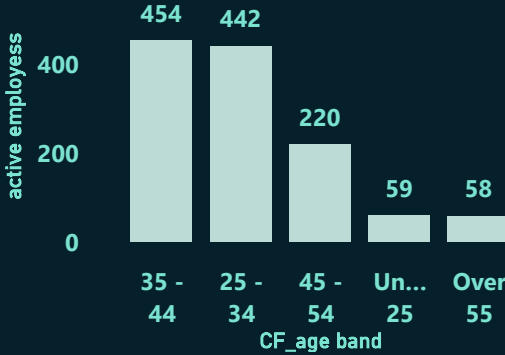
Active employees and Sum of attrition Count by Department



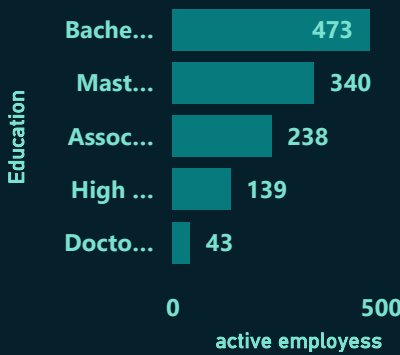
Active employees by Education Field




Active employees by CF\_age band



Active employees by Education



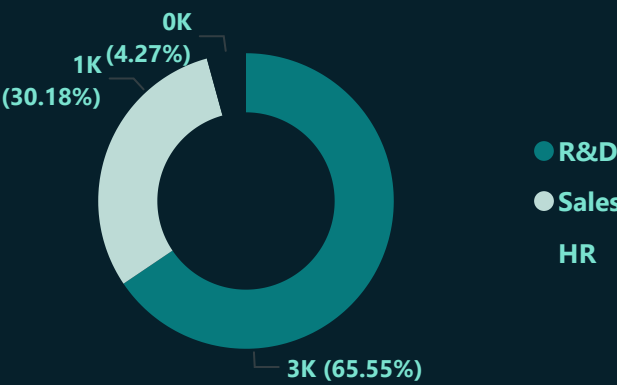
Average of Monthly Income by Job Role



Job Satisfaction Rating

Job Role	1	2	3	4	Total
Healthcare Representative	24	17	42	39	122
Human Resources	5	14	10	11	40
Laboratory Technician	36	40	54	67	197
Manager	20	19	26	32	97
Manufacturing Director	24	30	45	36	135
Research Director	15	15	26	22	78
Research Scientist	41	43	75	86	245
Sales Executive	53	45	73	98	269
Sales Representative	5	11	18	16	50
Total	223	234	369	407	1233

Sum of Performance Rating by Department



Active employees by Gender

