




Home



Date



Refresh



Finance Dashboard

Jan-22



Select all

2021

2022

2023

2024

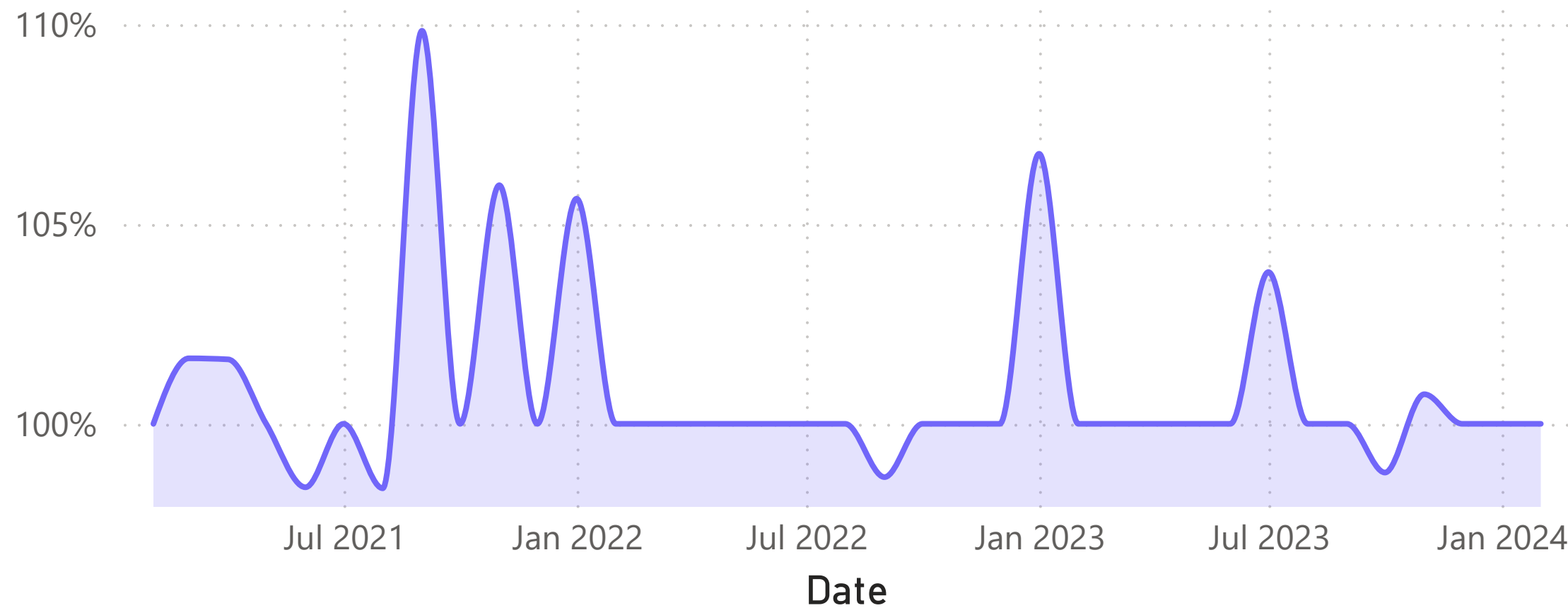
Income by Date

Income

Saving

Expenses

Target




6%

Income Monthly Growth

\$2.79M

Income



-4%

Exp Monthly Growth

\$1.14M

Expenses



10%

Savings Monthly Growth

\$1.79M

Savings



156%

Exp_VS_Sav

64%

Saving %

Expenses

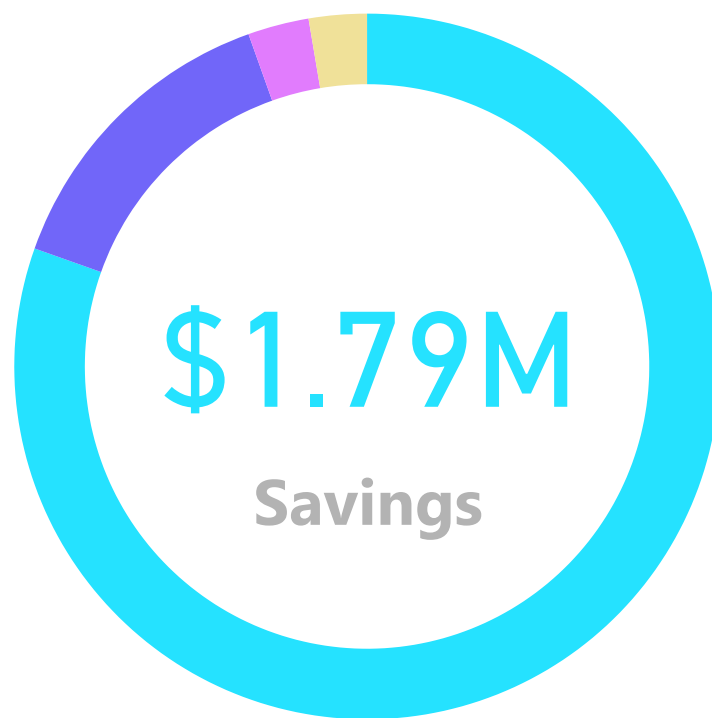


Component

- House Rent
- Groceries ...
- EMIs
- Health
- Leisure
- Shopping
- Trevel



Savings



Component

- Liquid Cash
- Mutual funds
- Emergency ...
- Fixed Depo...

Type

2021

2022

2023

Expense

\$267,333

\$304,318

\$502,090

EMIs

\$44,800

\$78,000

\$112,000

Groceries & Food

\$74,000

\$91,000

\$112,000

Health

\$12,000

\$22,000

\$37,000

House Rent

\$96,000

\$92,000

\$192,000

Leisure

\$17,600

\$12,600

\$19,600

Other

\$3,733

\$2,218

\$3,590

Shopping

\$13,000

\$5,000

\$22,600

Trevel

\$6,200

\$1,500

\$3,300

Income

\$771,000

\$886,000

\$864,000

Total

\$1,654,733

\$1,877,218

\$2,071,990