





# Sales Dashboard



Last Dashboard Refresh |

Monday, 29 July, 2024 20:08:14



1.5K  
Orders



23.6K  
Order Details



\$30M  
Total Amount



\$34M  
Total Due



\$1M  
Total Freight



\$3M  
Total Tax

Orders by Category



● Bikes  
● Compon...  
● Clothing  
● Accessor...

Orders by Status



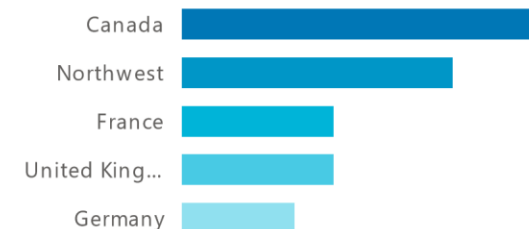
● Approved  
● In process  
● Shipped  
● Cancelled  
● Rejected  
● Backord...

Category by LineTotal



● Bikes  
● Compone...  
● Clothing  
● Accessories


Orders by Territory



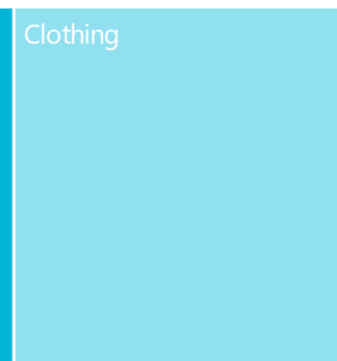
Bikes



Components



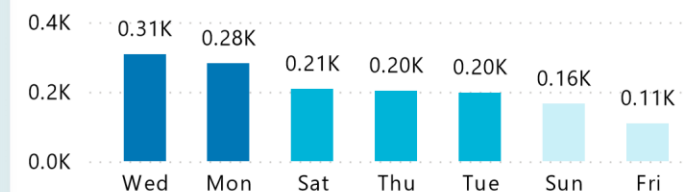
Clothing



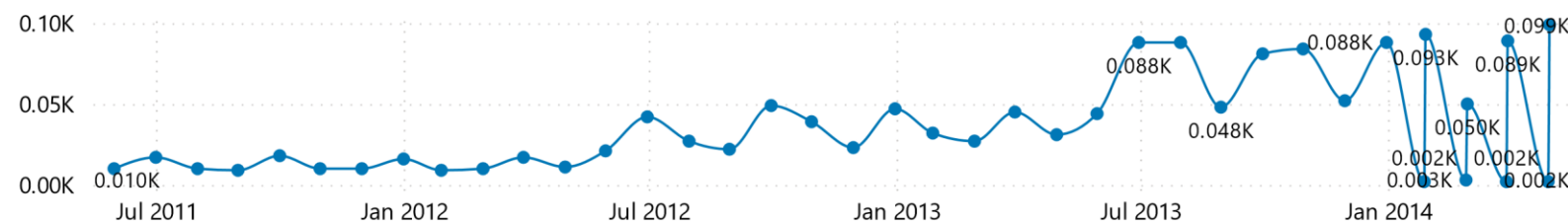
Accessories



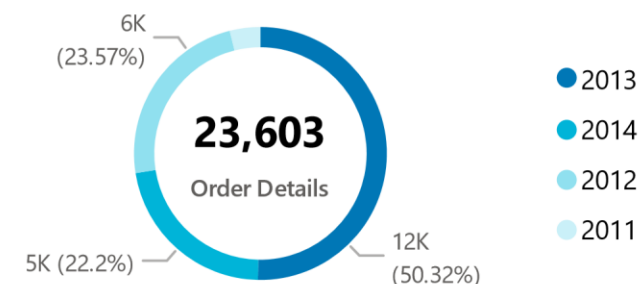
Weekly Orders Trend



Orders by Years



Order Details by Year



✕

Year

All

Month Name

All

Day

All

ProductCategory

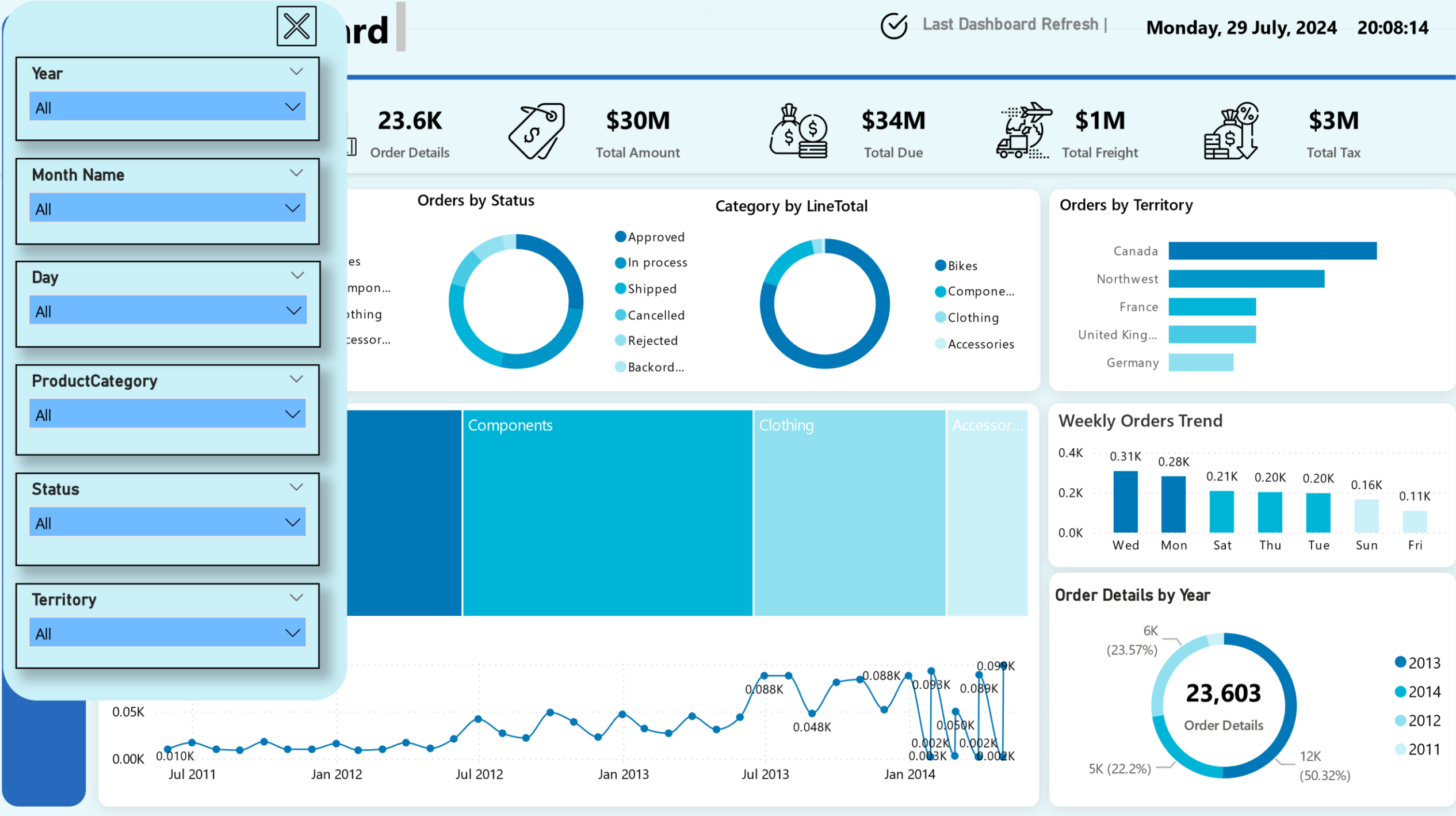
All

Status

All

Territory

All



Orders by Status

Approved

In process

Shipped

Cancelled

Rejected

Backord...

Category by LineTotal

Bikes

Compone...

Clothing

Accessories

Orders by Territory

Canada

Northwest

France

United King...

Germany

Weekly Orders Trend

0.31K

0.28K

0.21K

0.20K

0.20K

0.16K

0.11K

Wed

Mon

Sat

Thu

Tue

Sun

Fri

Order Details by Year

6K (23.57%)

23,603

Order Details

12K (50.32%)

5K (22.2%)

2013

2014

2012

2011

0.05K

0.010K

0.00K

Jul 2011

Jan 2012

Jul 2012

Jan 2013

Jul 2013

Jan 2014

0.088K

0.048K

0.088K

0.093K

0.050K

0.002K

0.003K

0.002K

0.002K

0.099K

