



BANK LOAN REPORT | SUMMARY

MENU

- Summary
- Overview
- Details

Purpose

All

Grade

All

State

All

TOTAL LOAN APPLICATIONS

38.58K

MTD

4.3K

MoM

6.9%

TOTAL FUNDED AMOUNT

\$435.76M

MTD

\$54.0M

MoM

13.0%

TOTAL AMOUNT RECEIVED

\$473.07M

MTD

\$58.1M

MoM

15.8%

AVERAGE INTEREST RATE

12.05%

MTD

12.4%

MoM

3.5%

AVERAGE DTI

13.33%

MTD

13.7%

MoM

2.7%

GOOD LOAN ISSUED

86.18%

Good Loan amount received

\$435.8M

Good Loan Applications

33.2K

Good Loan funded amount

\$370.2M

BAD LOAN ISSUED

13.82%

Bad Loan amount received

\$37.3M

Bad Loan Applications

5.3K

Bad Loan funded amount

\$65.5M

Loan Status	Total loan application	Total Funded Amount	Total Amount received	MTD Funded Amount	MTD Amount Received	Average interest rate	Average DTI
Current	1098	\$1,88,66,500	\$2,41,99,914	\$39,46,625.0	\$49,34,318	15.10%	14.72%
Charged Off	5333	\$6,55,32,225	\$3,72,84,763	\$87,32,775.0	\$53,24,211	13.88%	14.00%
Fully Paid	32145	\$35,13,58,350	\$41,15,86,256	\$4,13,02,025.0	\$4,78,15,851	11.64%	13.17%
Grand Total	38576	\$43,57,57,075	\$47,30,70,933	\$5,39,81,425.0	\$5,80,74,380	12.05%	13.33%



MENU

Summary

Overview

Details

Select Measure

Total Funded Amount

Loan category

All

Grade


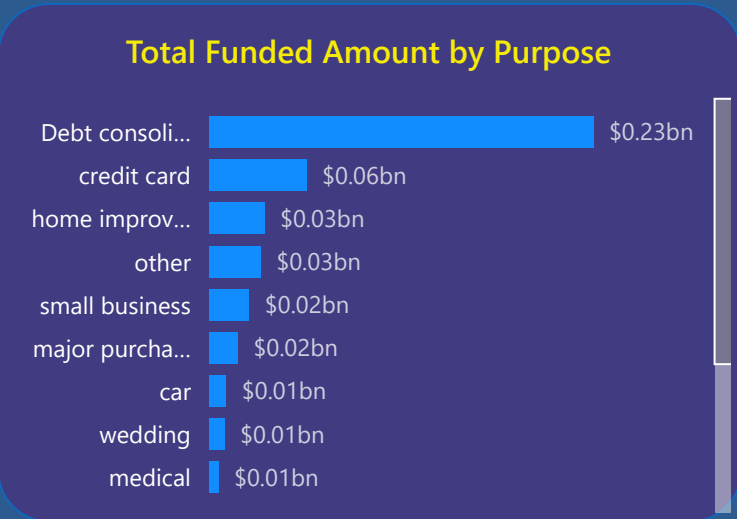
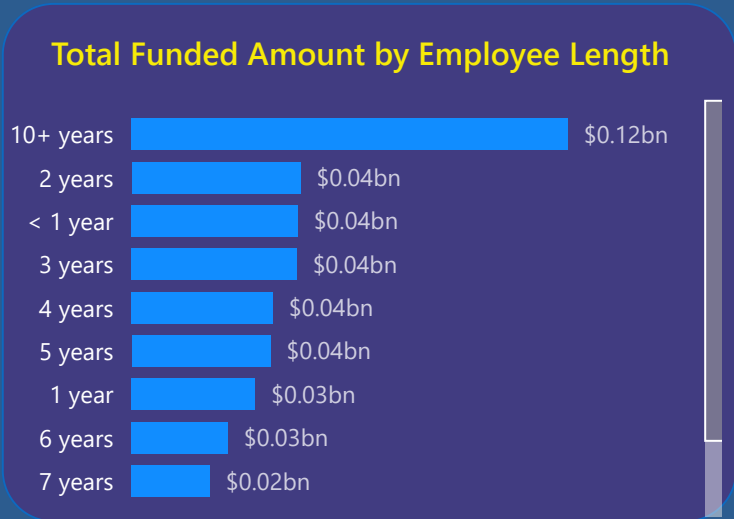
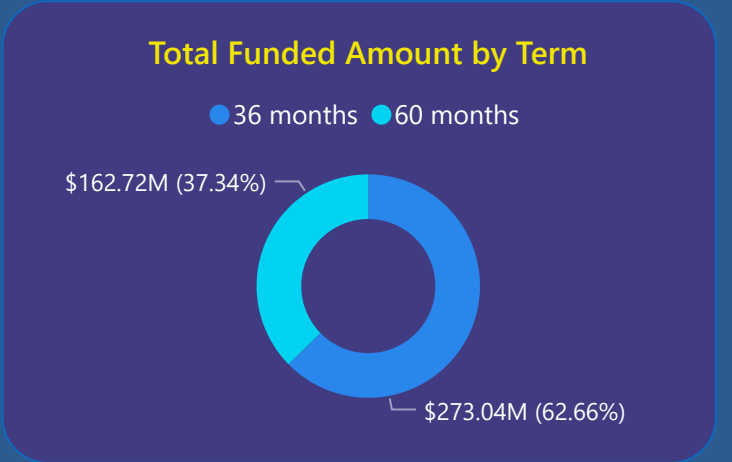
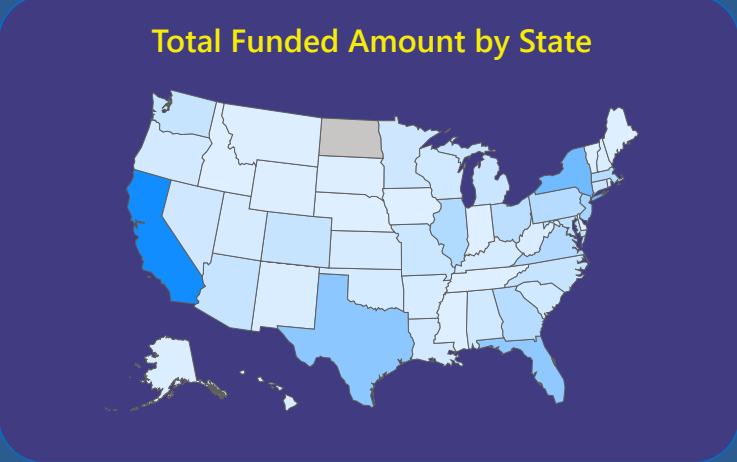
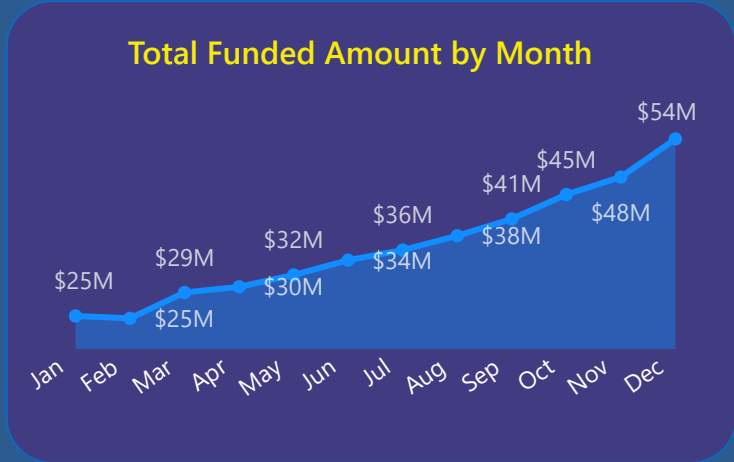
All

State

All

BANK LOAN REPORT | OVERVIEW

TOTAL LOAN APPLICATIONS		TOTAL FUNDED AMOUNT		TOTAL AMOUNT RECEIVED		AVERAGE INTEREST RATE		AVERAGE DTI	
38.58K		\$435.76M		\$473.07M		12.05%		13.33%	
MTD	MoM	MTD	MoM	MTD	MoM	MTD	MoM	MTD	MoM
4.3K	6.9%	\$54.0M	13.0%	\$58.1M	15.8%	12.4%	3.5%	13.7%	2.7%





BANK LOAN REPORT | DETAILS

MENU

Summary

Overview

Details

Loan category

All

Grade

All

State

All

TOTAL LOAN APPLICATIONS

38.58K

MTD

4.3K

MoM

6.9%

TOTAL FUNDED AMOUNT

\$435.76M

MTD

\$54.0M

MoM

13.0%

TOTAL AMOUNT RECEIVED

\$473.07M

MTD

\$58.1M

MoM

15.8%

AVERAGE INTEREST RATE

12.05%

MTD

12.4%

MoM

3.5%

AVERAGE DTI

13.33%

MTD

13.7%

MoM

2.7%

ID	Purpose	Home Ownership	Grade	Sub Grade	Issue Date	Funded Amount	Interest Rate	Installment	Amount Received
54734	Debt consolidation	RENT	B	B4	09 August 2021	\$25,000	0.12	829.10	\$29,330
55742	credit card	RENT	B	B5	08 May 2021	\$7,000	0.11	228.22	\$8,216
57245	Debt consolidation	OWN	C	C2	10 March 2021	\$1,200	0.13	40.50	\$1,458
57416	Debt consolidation	RENT	C	C3	09 November 2021	\$10,800	0.14	366.86	\$13,208
58915	Debt consolidation	RENT	B	B3	08 April 2021	\$7,500	0.10	162.34	\$5,844
59006	credit card	MORTGAGE	C	C5	09 September 2021	\$3,000	0.14	102.92	\$3,705
61390	credit card	MORTGAGE	A	A5	10 February 2021	\$4,000	0.08	125.13	\$4,452
61419	Debt consolidation	RENT	D	D2	10 February 2021	\$5,600	0.15	194.02	\$6,475
62102	Debt consolidation	RENT	B	B1	10 April 2021	\$3,200	0.10	103.08	\$3,414
65426	car	MORTGAGE	B	B1	09 August 2021	\$4,000	0.11	131.22	\$2,755
65640	home improvement	MORTGAGE	C	C2	08 May 2021	\$5,000	0.11	87.19	\$3,154
66431	Debt consolidation	RENT	B	B5	09 February 2021	\$2,525	0.12	84.12	\$3,028
66749	Debt consolidation	MORTGAGE	C	C4	08 December 2021	\$10,625	0.13	360.43	\$12,975
66943	Debt consolidation	RENT	B	B4	10 August 2021	\$2,800	0.11	61.57	\$3,144
66964	Debt consolidation	MORTGAGE	D	D3	08 June 2021	\$7,500	0.13	253.58	\$9,129
67503	Debt consolidation	MORTGAGE	A	A4	09 October 2021	\$10,000	0.09	316.11	\$11,280
68163	small business	MORTGAGE	A	A3	10 February 2021	\$3,000	0.07	92.82	\$3,342
68381	Debt consolidation	RENT	A	A5	08 March 2021	\$6,625	0.09	209.54	\$7,542
68817	major purchase	MORTGAGE	C	C1	08 March 2021	\$10,000	0.11	327.53	\$11,709
68926	moving	RENT	D	D2	08 August 2021	\$2,300	0.13	77.69	\$2,797
69001	credit card	MORTGAGE	A	A5	09 September 2021	\$15,000	0.09	476.58	\$17,136