

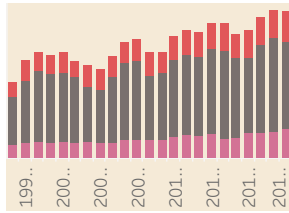
statewise agricultural land



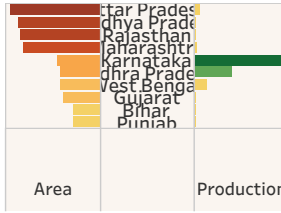
North area region

1,382,659,183

Major crops



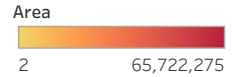
Area vs production



South region production

297,749,179,800

Season
Summer



North east region production

3,723,733,6

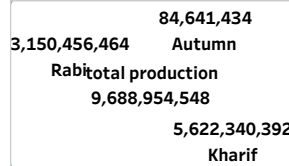
south region area

683,412,149

west region area

1,530,721,715

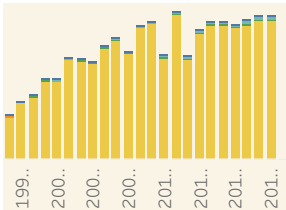
season wise production



East region area

552,957,335


yield by season



west region production

147,767,622,988

crop plantation by area



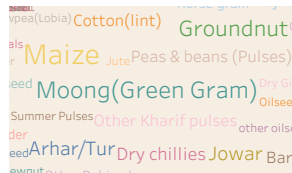
North region production

6,648,203,638

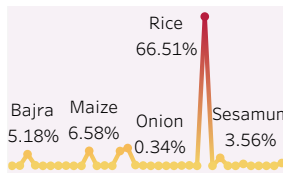
East region production

13,412,023,378

crops(plantation by count)



season based cultivation area



North east region area

111,981,746