

# HR ANALYTICS

## Attrition Cause & Insights Dashboard

MaritalStatus

All

### Departments

Human Resour...

Research & De...

Sales

Employee Count

882

Attrition Count

150

Attrition Rate

17.0%

Avg Age

37

Avg Salary

6.4K

Avg Years at Company

6.9

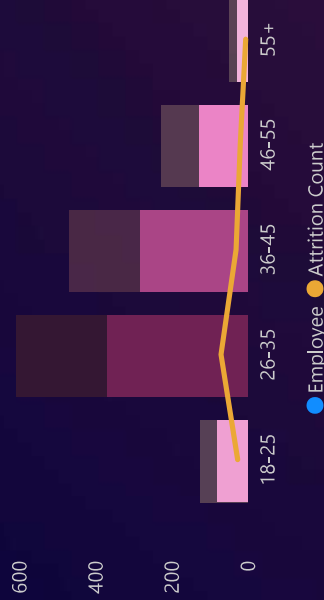
Male

150

Female

87

Employee & Attrition Count by AgeGroup



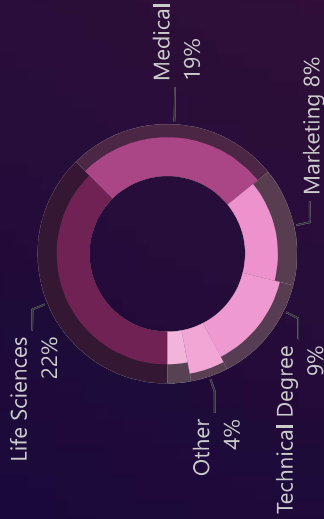
Attrition Count by Years at Company



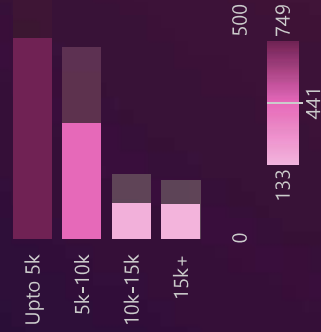
JobRole

	1	2	3	4	Total
Sales Representative	6	4	3	4	17
Sales Executive	10	5	11	11	37
Research Scientist	9	4	9	8	30
Research Director	0	1	0	0	1
Manufacturing Director	1	1	3	1	6
Manager	1	1	1	0	3
Laboratory Technician	12	6	18	10	46
Human Resources	4	0	1	1	6
Healthcare Representative	2	0	1	1	4
Total	45	22	47	36	150


Attrition by Educational Field



Attrition by Salary Slab



Attrition by Work Life Balance



Attrition by Job Role

