



Overall



Vehicle Type



Revenue

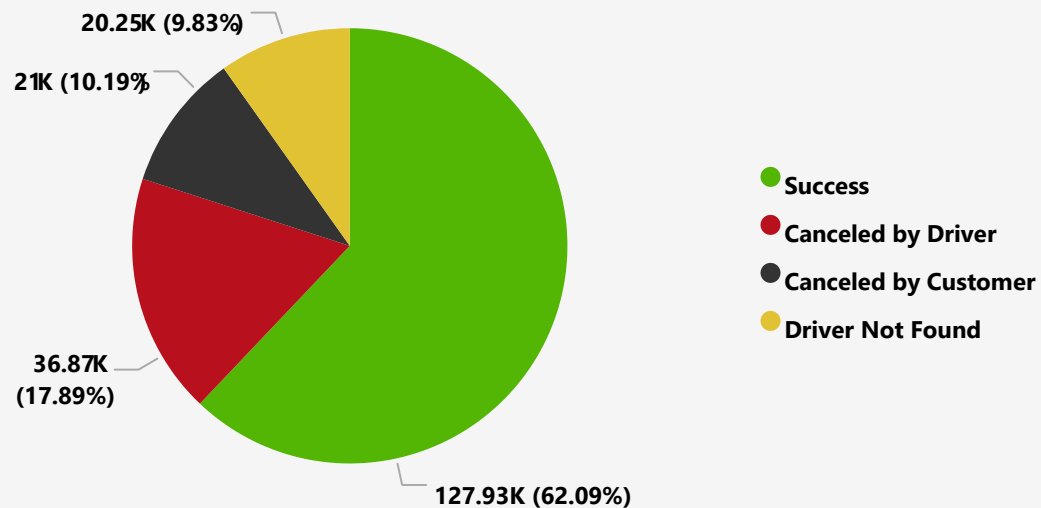


Cancellation



Ratings

Booking Status Breakdown



DATE

01-07-2024

31-07-2024

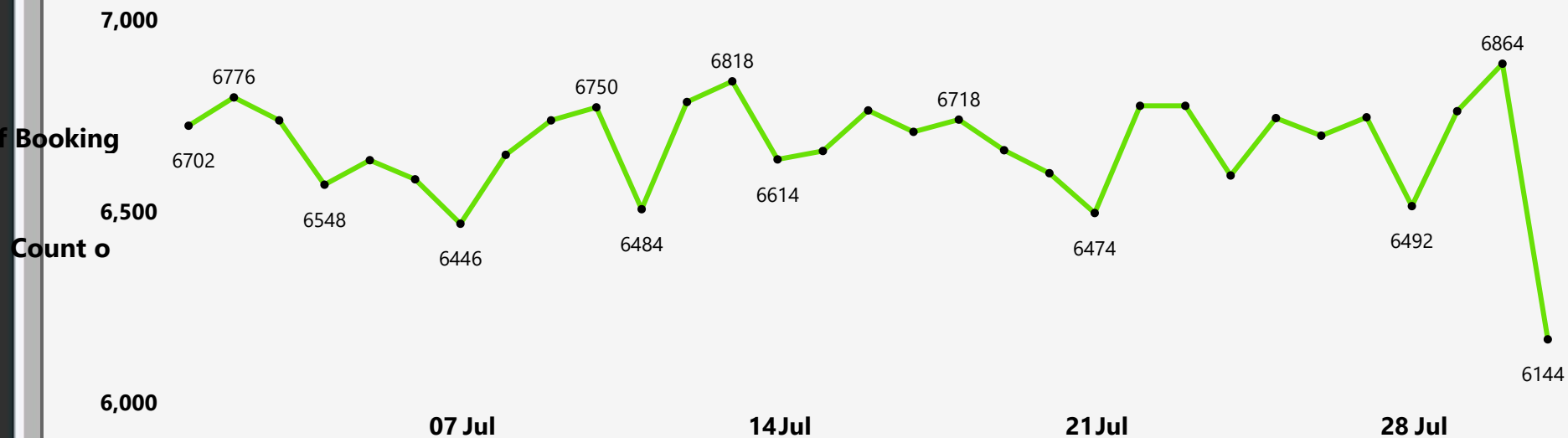
TOTAL BOOKING

206.05K

TOTAL VALUES

70M

Ride Volume Over Time





Overall



Vehicle Type



Revenue



Cancellation










Ratings

Power BI Desktop

01-07-2024

31-07-2024

Vehicle Type	Total Booking Value	Success Booking Value	Avg. Distance Travelled	Total Distance Travelled
 Prime Sedan	17M	10M	25.01	469K
 Prime SUV	16M	10M	24.88	448K
 Prime Plus	16M	10M	25.03	454K
 Mini	16M	10M	24.98	451K
 Auto	16M	10M	10.04	184K
 Bike	16M	10M	24.93	455K
 E-Bike	16M	10M	25.15	462K



Overall



Vehicle Type



Revenue

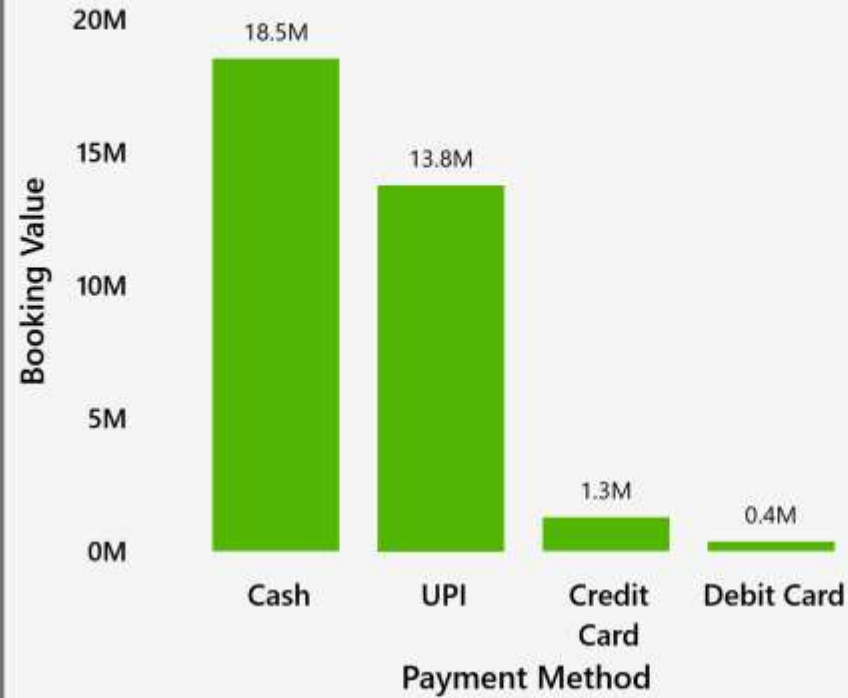


Cancellation



Ratings

Revenue by Payment Method



DATE

01-07-2024



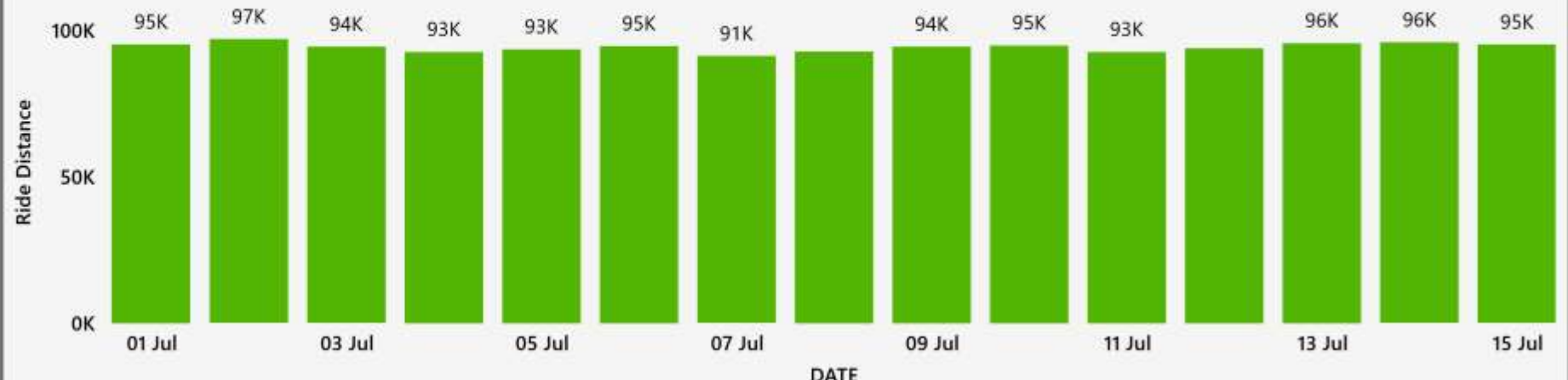
15-07-2024



TOP 5 CUSTOMER



DATE BY RIDE DISTANCE





Overall



Vehicle Type



Revenue

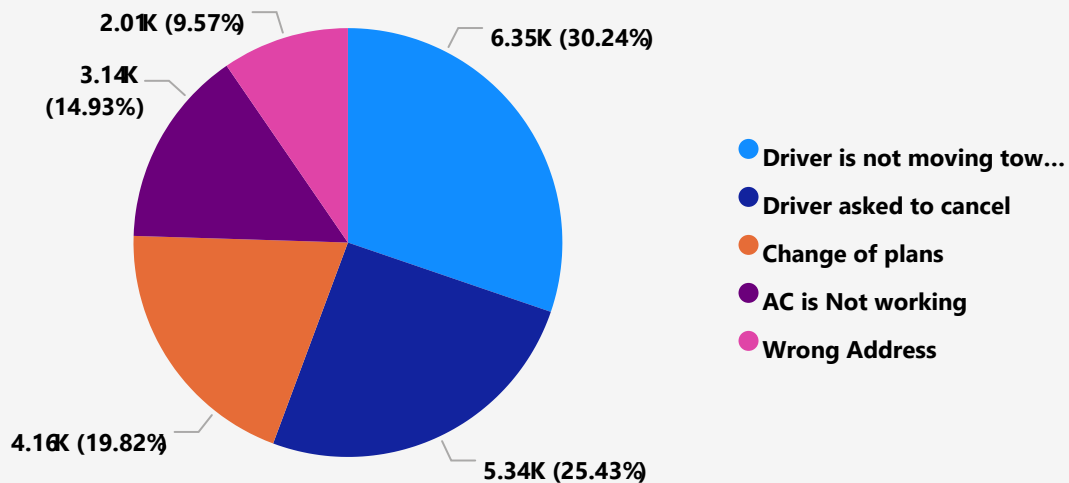


Cancellation

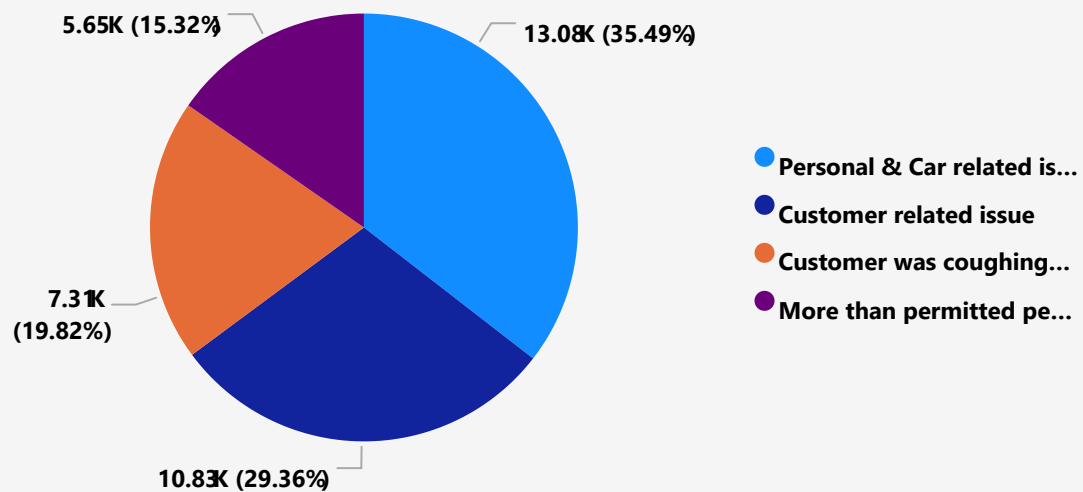


Ratings

CANCELED BY CUSTOMER



CANCELED BY DRIVER



DATE

01-07-2024

31-07-2024

TOTAL BOOKING

206.05K

SUCCESS BOOKING

127.93K

CANCELED BOOKING

57.87K

Canceled Rate

28.08%



Overall



Vehicle Type



Revenue



Cancellation



Ratings

Power BI Desktop

DRIVER RATING

 Prime Sedan	 Prime SUV	 Prime Plus	 Mini	 Auto	 Bike	 E-Bike
3.99	4.01	4.00	3.99	4.00	3.98	4.01

CUSTOMER RATING

 Prime Sedan	 Prime SUV	 Prime Plus	 Mini	 Auto	 Bike	 E-Bike
4.00	4.00	4.01	4.00	4.00	3.99	3.99