



Overview  
Analysis

Time Analysis

Details



# Uber Trip Analysis | Overview Analysis

DATE

All

PU CITY

All

103.0K

Total Bookings

345k miles

Total Trip Distance

3 miles

Avg Trip Distance

16 min

Avg Trip Time

\$14.9

Avg Booking Amount

\$1.54M

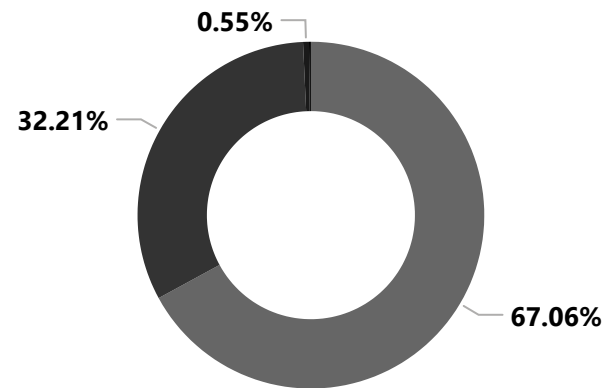
Total Booking Value

TOTAL BOOKING VALUE

TOTAL BOOING

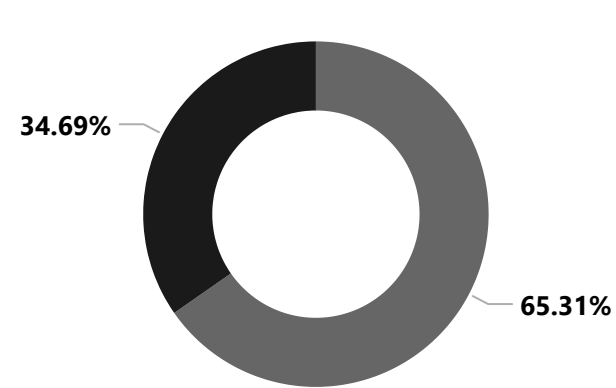
TOTAL TRIP DISTANCE

TOTAL BOOKING VALUE BY PAYMENT



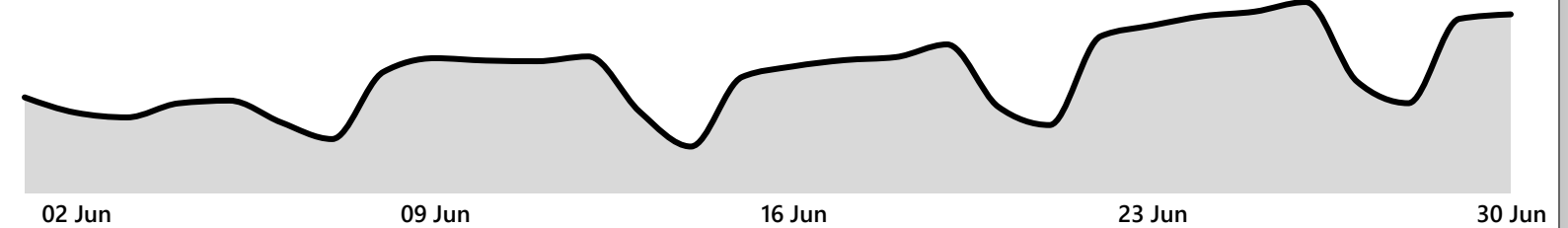
● Uber Pay ● Cash ● Amazon Pay ● Google Pay

TOTAL BOOING by TRIP TYPE



● Day ● Night

TOTAL BOOKING BY DATE



LOCATION TYPE ANALYSIS

Most Frequent Pickup Point

Penn Station/Madison Sq West

Most Frequent Drop-off Point

Upper East Side North

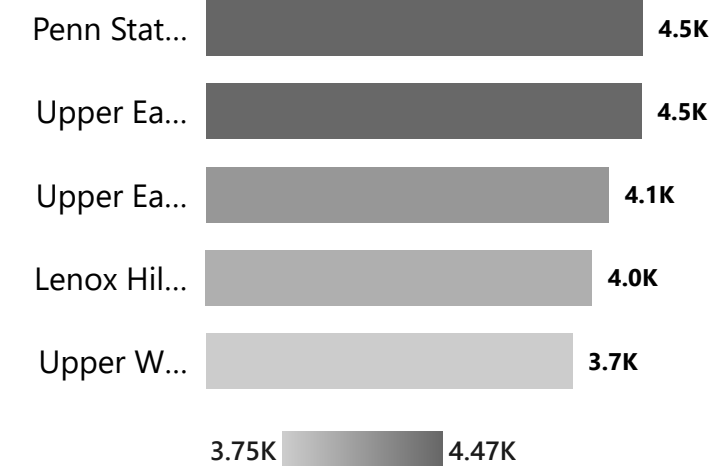
Farthest Trip Info

Pickup: Lower East Side - Drop off: Crown Heights North (144 miles)

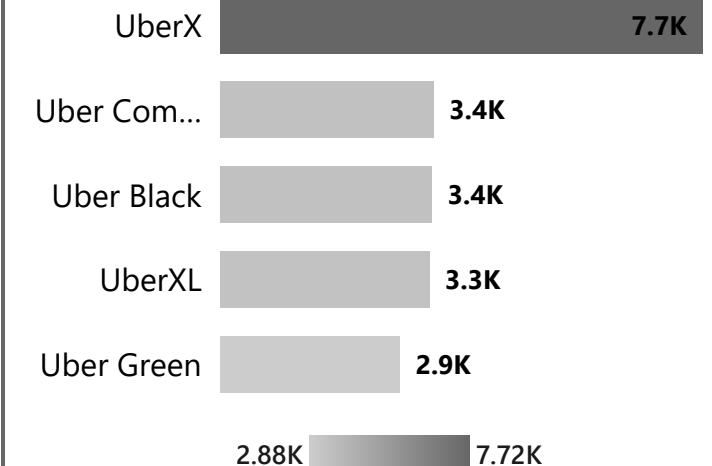
Vehicle Type Analysis

	Vehicle	Total Bookings	Total Trip Distance	Avg Booking Value	Avg Trip Time
	Uber Black	16595	55,443	\$14.9	16 min
	Uber Comfort	16967	56,092	\$14.8	16 min
	Uber Green	14406	48,293	\$14.9	15 min
	UberX	38483	1,29,862	\$15.0	16 min

TOTAL BOOKING BY LOCATION



TOTAL BOOKING BY VEHICLE





DATE \_\_\_\_\_

All

**PU CITY**

All

**103.0K**

## Total Bookings

# 345k miles

### Total Trip Distance

### 3 miles

### Avg Trip Distance

**16 min**

### Avg Trip Time

**\$14.9**

### Avg Booking Amount

## Overview

## Analysis

## Time Analysis

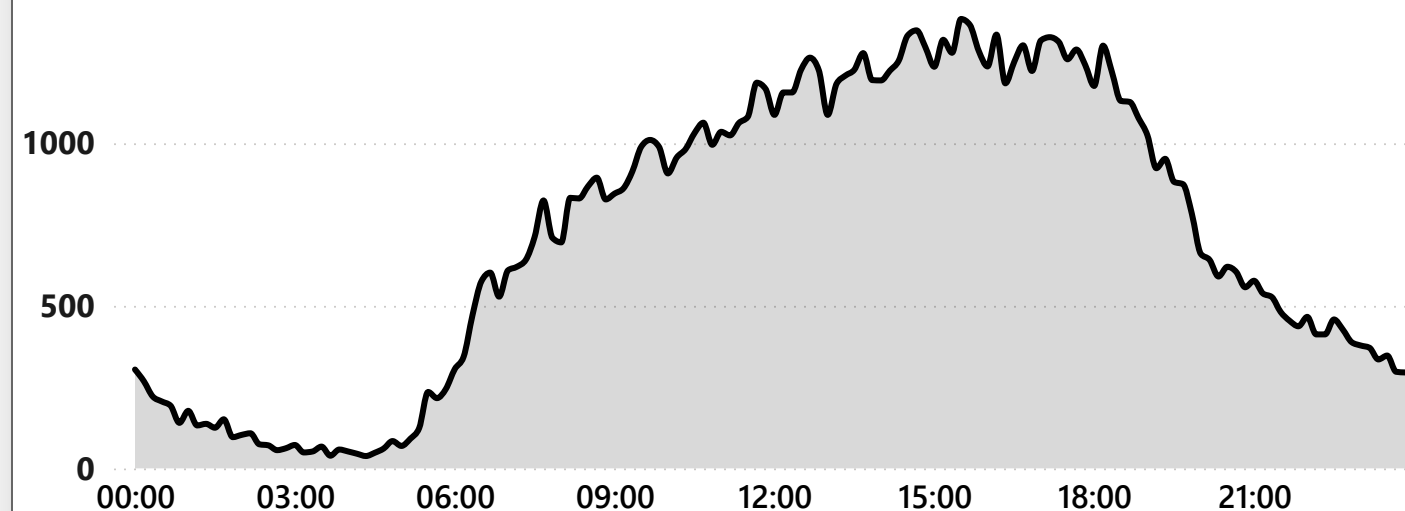
## Details

**TOTAL BOOKING VALUE**

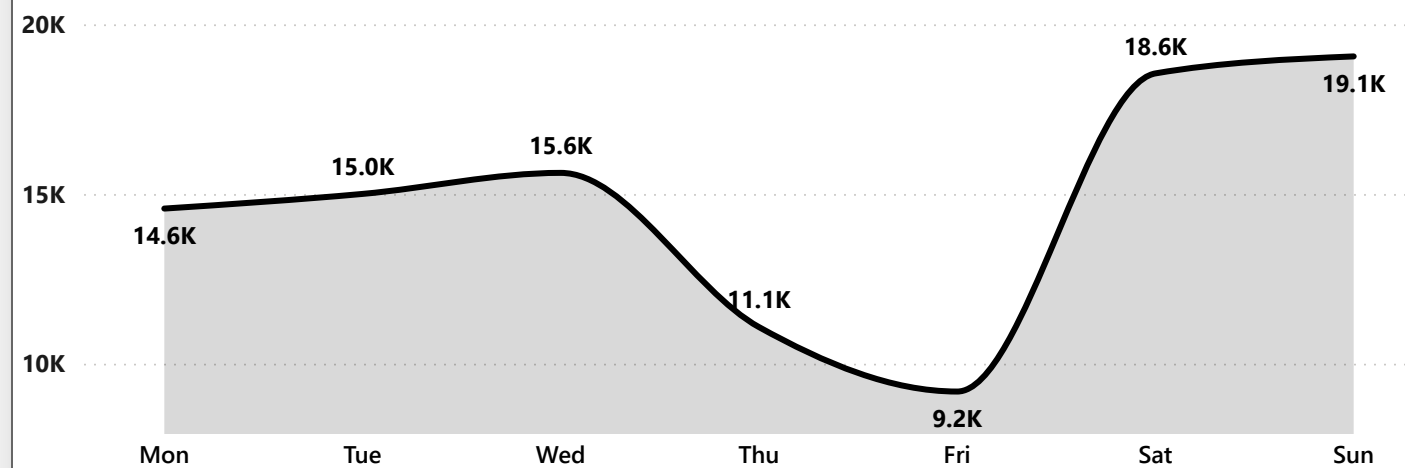
## TOTAL BOOING

**TOTAL TRIP DISTANCE**

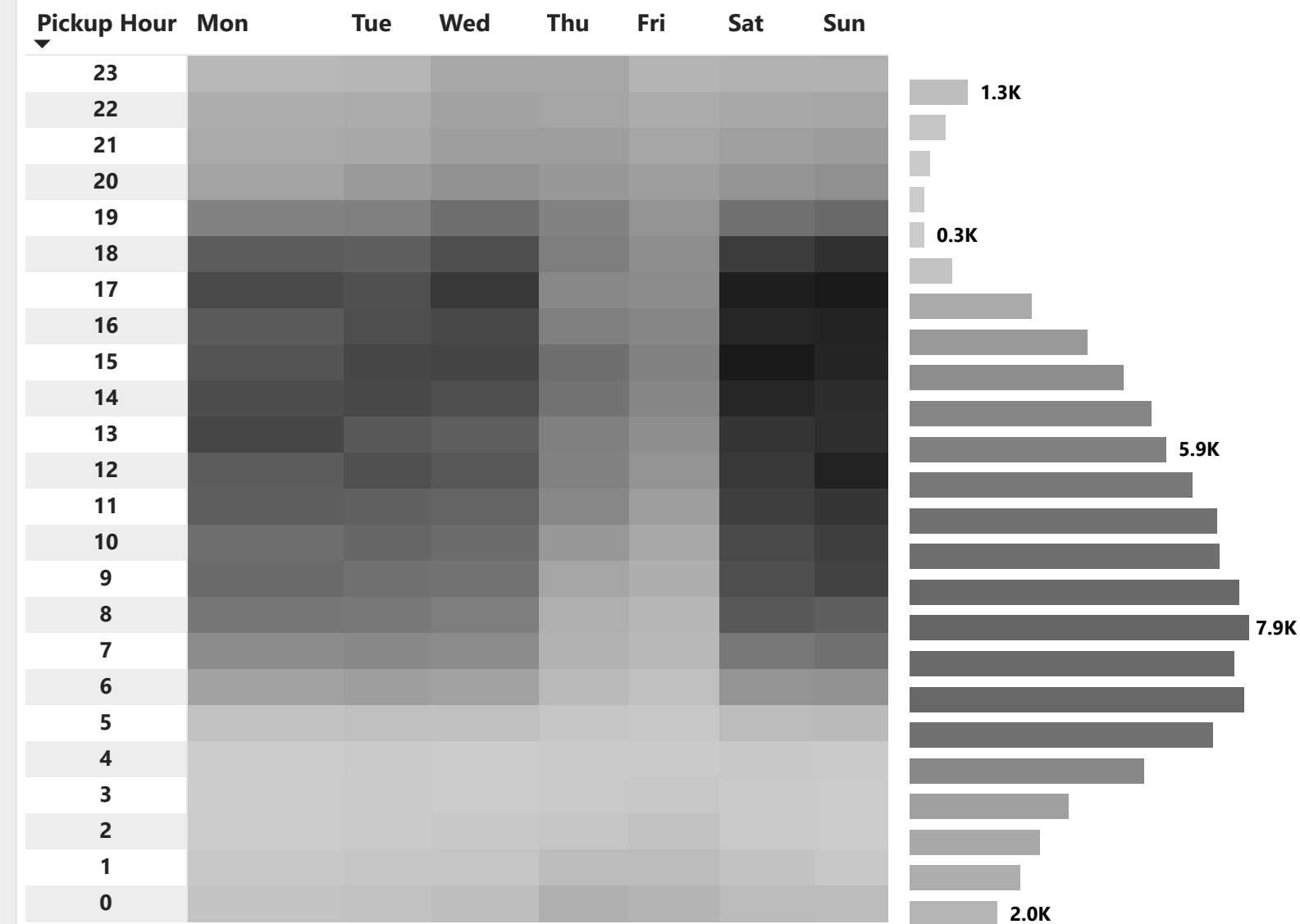
## TOTAL BOOING by PICKUP TIME



### TOTAL BOOING by Day Name



## TOTAL BOOKING BY DAY & HOUR





Overview  
Analysis

Time Analysis

Details



# Uber Trip Analysis | Details



Trip_ID	Pickup Date	Vehicle	Payment_type	Num of passenger	Trip Distance	Pickup Time	PU_Location	DO_Location	Total Bookings	Booking Value
6	01-06-2024	UberX	Cash	6	3.29	00:06	Central Harlem	Lincoln Square West	1.0	\$14.00
30	01-06-2024	UberXL	Uber Pay	6	3.68	00:20	Lenox Hill East	East Chelsea	1.0	\$19.00
72	01-06-2024	Uber Green	Cash	6	5.90	02:10	East Harlem North	Union Sq	1.0	\$19.00
99	01-06-2024	UberX	Cash	6	5.02	05:30	Manhattan Valley	East Chelsea	1.0	\$16.00
187	01-06-2024	UberX	Cash	6	3.06	06:26	Lincoln Square East	Kips Bay	1.0	\$12.00
295	01-06-2024	UberX	Cash	6	1.24	07:34	Clinton East	UN/Turtle Bay South	1.0	\$6.50
329	01-06-2024	UberXL	Uber Pay	6	3.22	07:01	Hamilton Heights	East Harlem South	1.0	\$13.50
335	01-06-2024	UberX	Cash	6	1.45	07:35	Forest Hills	Kew Gardens	1.0	\$8.00
351	01-06-2024	UberX	Uber Pay	6	2.55	07:47	Lenox Hill West	Long Island City/Queens Plaza	1.0	\$14.30
415	01-06-2024	Uber Black	Cash	6	5.86	08:13	Financial District North	Lenox Hill East	1.0	\$18.50
486	01-06-2024	UberX	Uber Pay	6	1.59	08:52	Upper East Side South	East Harlem South	1.0	\$9.66
514	01-06-2024	UberX	Cash	6	2.64	08:35	East Harlem North	Upper East Side South	1.0	\$11.00
519	01-06-2024	UberXL	Uber Pay	6	5.47	08:33	East Harlem South	Long Island City/Hunters Point	1.0	\$21.50
533	01-06-2024	UberX	Cash	6	2.65	08:21	Brooklyn Heights	Chinatown	1.0	\$12.50
658	01-06-2024	UberX	Uber Pay	6	2.60	09:11	Upper East Side North	Central Harlem	1.0	\$15.66
692	01-06-2024	UberX	Uber Pay	6	10.82	09:38	Kips Bay	Park Slope	1.0	\$39.58
824	01-06-2024	Uber Green	Uber Pay	6	1.88	10:37	Flatiron	Clinton East	1.0	\$11.50
827	01-06-2024	Uber Comfort	Uber Pay	6	2.40	10:28	Yorkville East	Midtown Center	1.0	\$13.32
843	01-06-2024	Uber Comfort	Uber Pay	6	2.42	10:16	Lincoln Square East	Yorkville East	1.0	\$10.00
1021	01-06-2024	Uber Comfort	Uber Pay	6	2.76	11:36	Gramercy	Midtown Center	1.0	\$15.20
1037	01-06-2024	UberX	Cash	6	1.05	11:03	Yorkville West	Upper East Side North	1.0	\$6.00
1059	01-06-2024	Uber Comfort	Cash	6	3.14	11:58	East Harlem South	Lincoln Square East	1.0	\$12.50
1251	01-06-2024	Uber Green	Uber Pay	6	1.28	12:16	Hudson Sq	Union Sq	1.0	\$7.20
Total				145527	3,44,759.53				103044.0	\$15,38,164.71