

Arshad Insurance PVT. LTD.

CustomerID

All

PolicyNumber

All

ClaimNumber

All

Premium Amount

5.97M

Coverage Amount

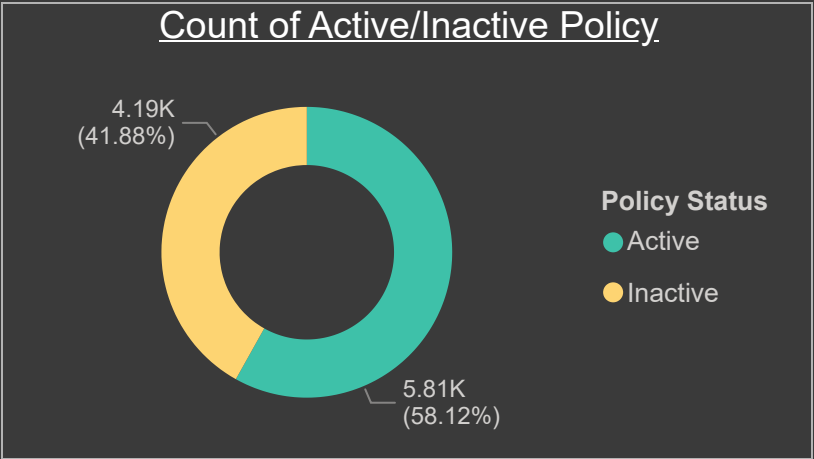
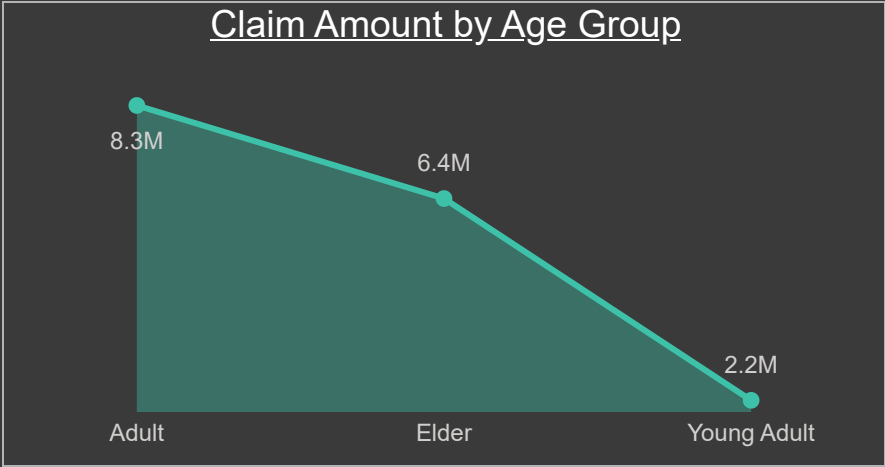
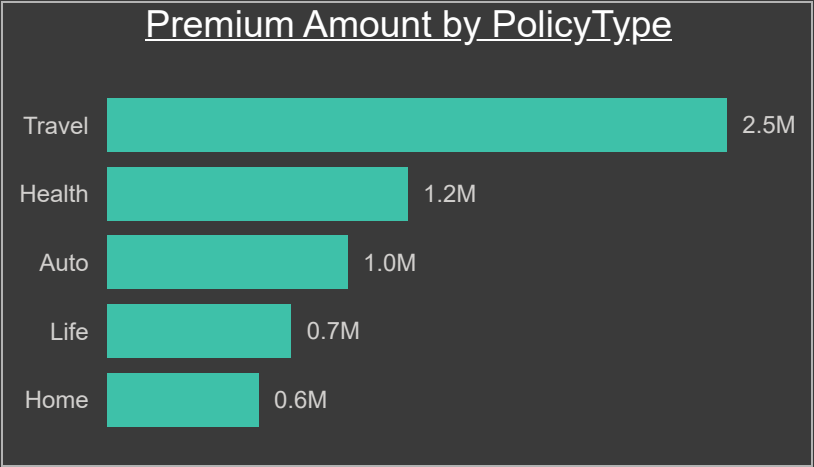
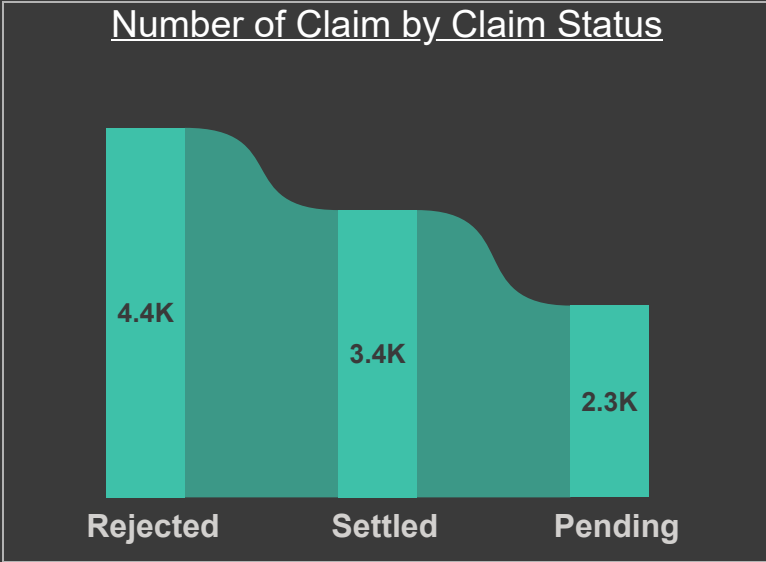
600.23M

ClaimAmount


16.90M

Female5000

Male4999



| PolicyType | Pending | Rejected | Settled | Total |
|------------|--------------|----------|----------------|----------|
| Travel | 28,06,003.79 | 0.00 | 42,82,858.09 | 70,88, |
| Health | 14,34,634.01 | 0.00 | 19,97,685.01 | 34,32, |
| Auto | 10,58,322.67 | 0.00 | 16,66,024.45 | 27,24, |
| Life | 8,75,430.45 | 0.00 | 11,85,481.40 | 20,60, |
| Home | 6,24,844.16 | 0.00 | 9,70,918.49 | 15,95, |
| Total | 67,99,235.07 | 0.00 | 1,01,02,967.44 | 1,69,02, |

|  PolicyNumber | ClaimNumber | CustomerID | Age | ClaimAmount | Gender | Policy Status | PolicyType | ClaimStatus | PremiumAmount | Sum of CoverageAmount | ClaimDate | PolicyEndDate |
|--|-------------|------------|-----|-------------|--------|---------------|------------|-------------|---------------|-----------------------|-------------------|-------------------|
| P10 | C10 | C10 | 44 | 5,118.08 | Male | Inactive | Travel | Pending | 607.42 | 88,203.38 | 31 October 2023 | 15 August 2024 |
| P100 | C100 | C100 | 23 | 1,956.89 | Male | Inactive | Travel | Settled | 690.52 | 87,942.50 | 19 April 2024 | 06 December 2024 |
| P1006 | C1006 | C1006 | 46 | 0.00 | Male | Inactive | Travel | Rejected | 208.67 | 53,043.28 | | 11 September 2024 |
| P1009 | C1009 | C1009 | 34 | 0.00 | Female | Inactive | Travel | Rejected | 367.12 | 18,900.37 | | 09 August 2024 |
| P1010 | C1010 | C1010 | 50 | 4,328.71 | Male | Inactive | Travel | Pending | 213.26 | 28,388.56 | 19 November 2023 | 16 August 2024 |
| P1011 | C1011 | C1011 | 40 | 3,991.31 | Female | Inactive | Travel | Pending | 439.98 | 96,734.30 | 25 July 2024 | 11 November 2024 |
| P1012 | C1012 | C1012 | 66 | 3,969.50 | Male | Active | Travel | Settled | 104.86 | 85,012.57 | 16 June 2024 | 29 March 2025 |
| P1014 | C1014 | C1014 | 53 | 3,418.68 | Male | Active | Travel | Pending | 707.11 | 30,079.07 | 22 February 2024 | 20 January 2025 |
| P1017 | C1017 | C1017 | 32 | 0.00 | Female | Active | Travel | Rejected | 803.14 | 23,762.16 | | 05 July 2025 |
| P1018 | C1018 | C1018 | 61 | 0.00 | Male | Inactive | Travel | Rejected | 406.41 | 1,02,577.04 | | 24 September 2024 |
| P1019 | C1019 | C1019 | 19 | 3,539.84 | Female | Active | Travel | Settled | 321.82 | 32,892.17 | 26 March 2024 | 14 January 2025 |
| P1021 | C1021 | C1021 | 29 | 2,618.87 | Female | Active | Travel | Settled | 594.64 | 1,02,242.05 | 22 April 2024 | 25 March 2025 |
| P1023 | C1023 | C1023 | 45 | 0.00 | Female | Inactive | Travel | Rejected | 1,071.56 | 21,260.00 | | 02 December 2024 |
| P1025 | C1025 | C1025 | 36 | 0.00 | Female | Active | Travel | Rejected | 353.75 | 1,07,525.23 | | 02 May 2025 |
| P1028 | C1028 | C1028 | 51 | 0.00 | Male | Inactive | Travel | Rejected | 335.96 | 71,319.90 | | 30 July 2024 |
| P103 | C103 | C103 | 20 | 4,263.30 | Female | Inactive | Travel | Settled | 1,038.13 | 26,044.73 | 13 June 2024 | 15 November 2024 |
| P1031 | C1031 | C1031 | 31 | 4,824.96 | Female | Inactive | Travel | Pending | 1,044.65 | 81,807.89 | 02 March 2024 | 07 October 2024 |
| P1036 | C1036 | C1036 | 41 | 5,062.94 | Male | Active | Travel | Settled | 650.38 | 72,672.72 | 18 October 2024 | 19 April 2025 |
| P104 | C104 | C104 | 62 | 1,924.97 | Male | Active | Travel | Pending | 1,013.12 | 51,939.46 | 08 June 2024 | 11 April 2025 |
| P1040 | C1040 | C1040 | 52 | 882.63 | Male | Active | Travel | Settled | 929.81 | 20,539.19 | 23 January 2025 | 03 April 2025 |
| P1041 | C1041 | C1041 | 50 | 0.00 | Female | Inactive | Travel | Rejected | 570.80 | 41,057.92 | | 28 October 2024 |
| P1043 | C1043 | C1043 | 76 | 2,603.28 | Female | Active | Travel | Settled | 226.74 | 40,477.52 | 04 September 2024 | 11 May 2025 |
| P1045 | C1045 | C1045 | 61 | 0.00 | Female | Inactive | Travel | Rejected | 253.85 | 83,741.63 | | 22 July 2024 |
| P1047 | C1047 | C1047 | 47 | 1,417.61 | Female | Inactive | Travel | Pending | 688.53 | 39,883.98 | 30 August 2024 | 20 November 2024 |
| P1048 | C1048 | C1048 | 56 | 0.00 | Male | Active | Travel | Rejected | 442.55 | 44,786.30 | | 16 February 2025 |
| P1049 | C1049 | C1049 | 68 | 0.00 | Female | Active | Travel | Rejected | 231.83 | 1,08,791.26 | | 17 February 2025 |
| P105 | C105 | C105 | 49 | 4,583.85 | Female | Active | Travel | Settled | 318.40 | 95,106.67 | 13 September 2024 | 03 February 2025 |
| P1054 | C1054 | C1054 | 64 | 0.00 | Male | Inactive | Travel | Rejected | 433.15 | 69,836.88 | | 25 August 2024 |
| P1056 | C1056 | C1056 | 59 | 1,066.99 | Male | Inactive | Travel | Settled | 778.19 | 47,517.70 | 27 November 2023 | 12 August 2024 |
| P1058 | C1058 | C1058 | 56 | 0.00 | Male | Active | Travel | Rejected | 783.15 | 98,713.33 | | 05 May 2025 |
| P106 | C106 | C106 | 20 | 2,274.47 | Male | Inactive | Travel | Settled | 319.44 | 59,257.97 | 07 June 2024 | 29 November 2024 |
| P1062 | C1062 | C1062 | 54 | 3,157.90 | Male | Active | Travel | Pending | 528.78 | 76,065.86 | 07 May 2025 | 08 July 2025 |
| P1063 | C1063 | C1063 | 77 | 2,282.30 | Female | Active | Travel | Settled | 675.04 | 74,102.38 | 03 March 2025 | 22 May 2025 |
| P1066 | C1066 | C1066 | 56 | 0.00 | Male | Active | Travel | Rejected | 125.61 | 51,038.53 | | 12 February 2025 |
| Total | | | | | | | | | | 25,06,38,513.88 | | |

