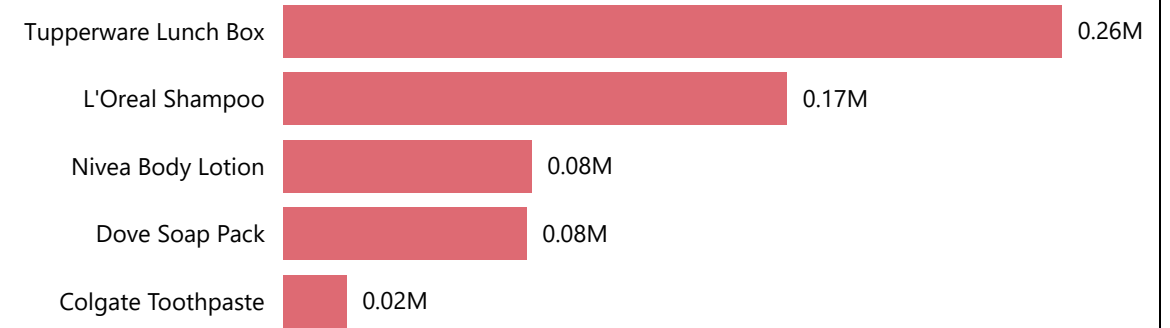


Top 5 Products by Total Net Sales



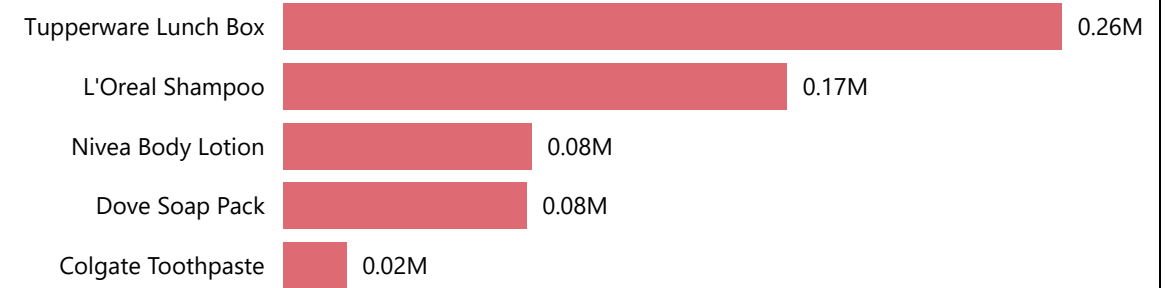
Bottom 5 Products by Total Net Sales



Top 5 Products by Total Profit



Bottom 5 Products by Total Profit



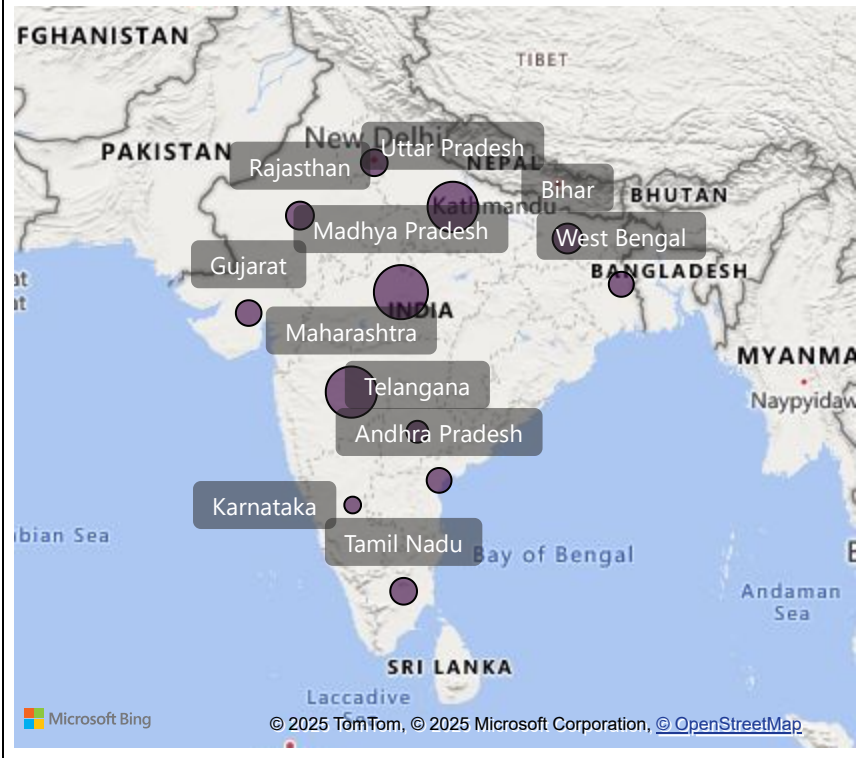
Top 5 Products by Total Quantity Sold



Bottom 5 Products by Quantity Sold



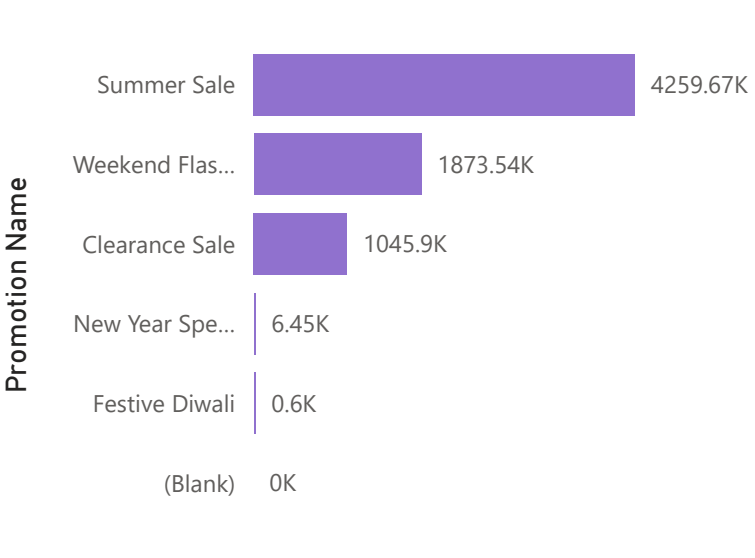
Net Sales by State



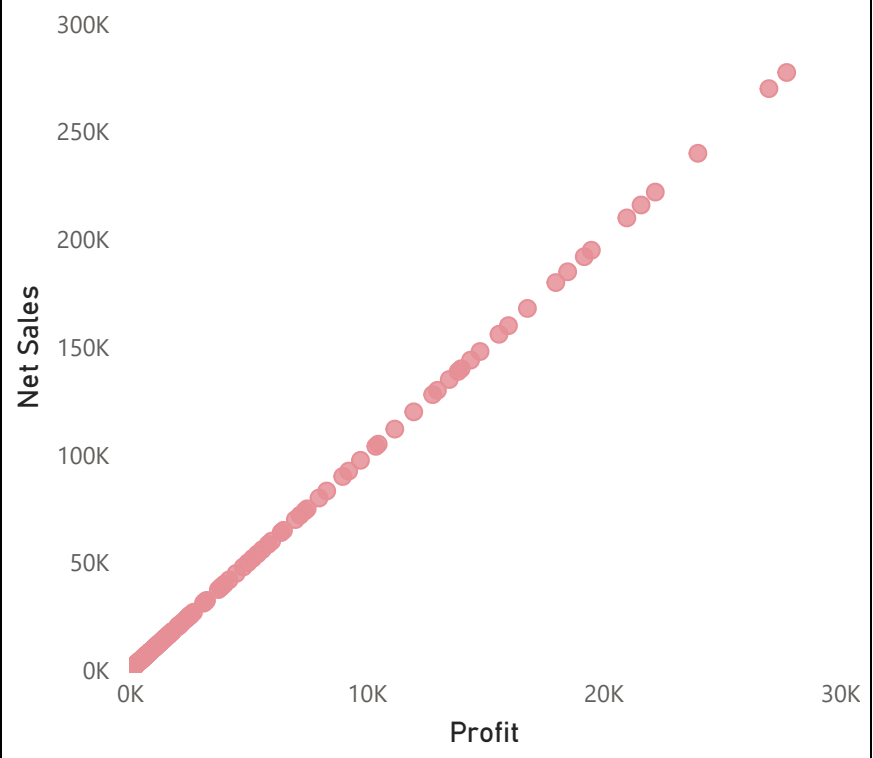
3510

Number Of Orders

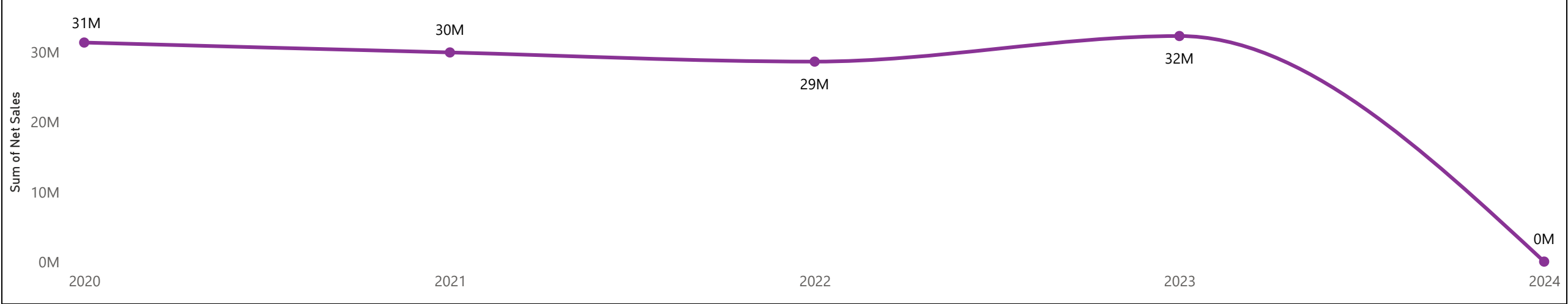
Sum of Discount Value by Promotion Name

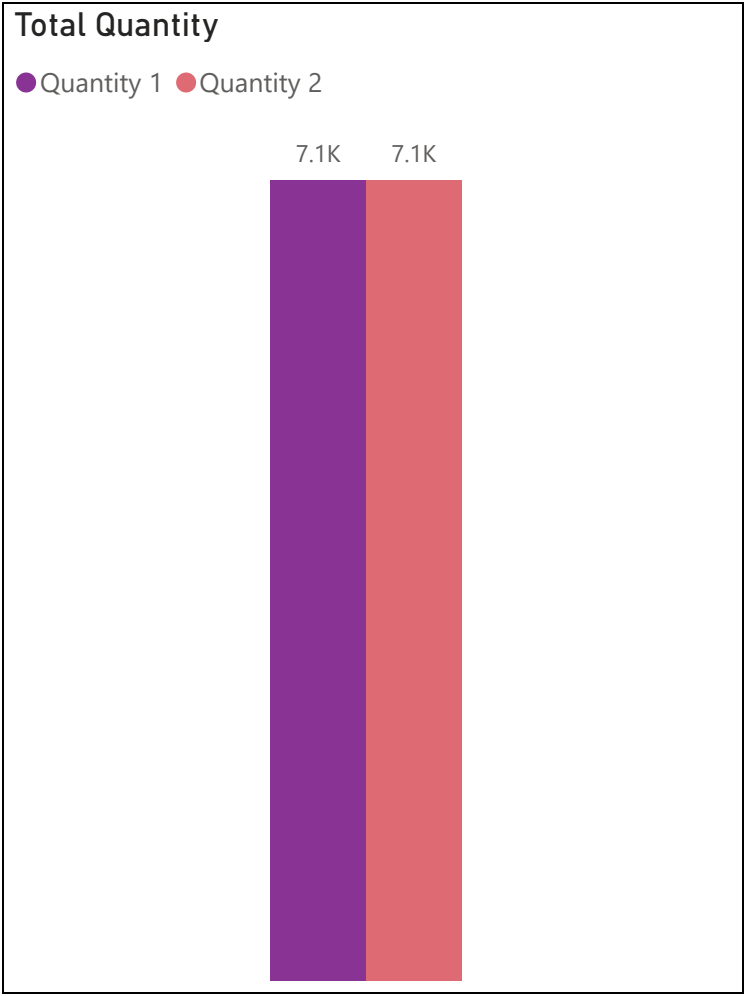
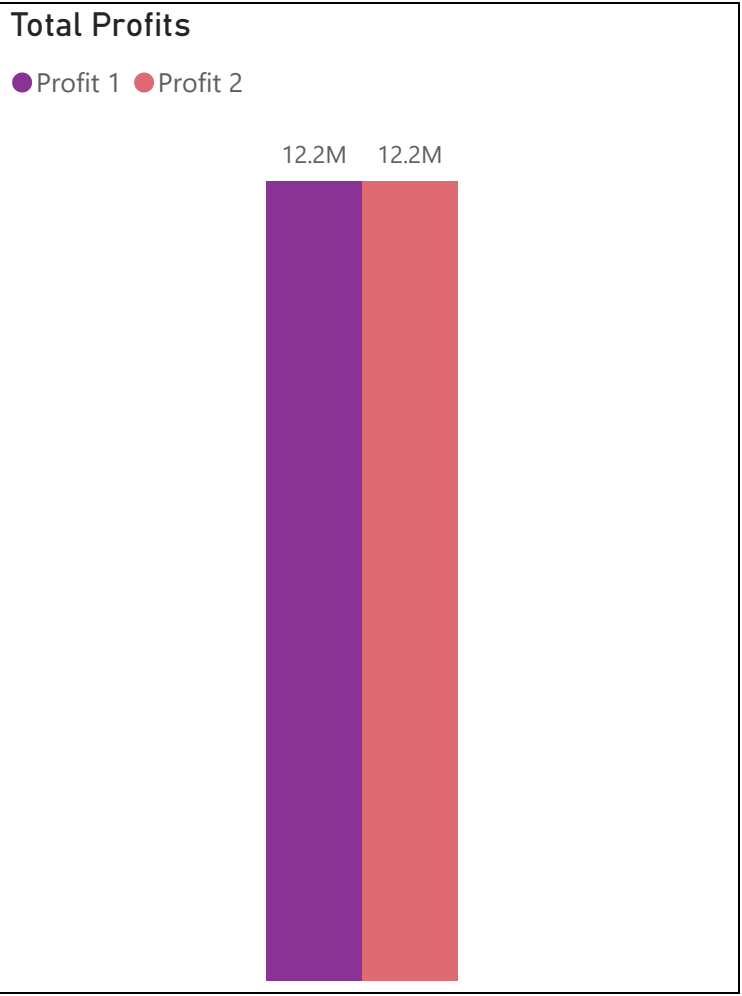
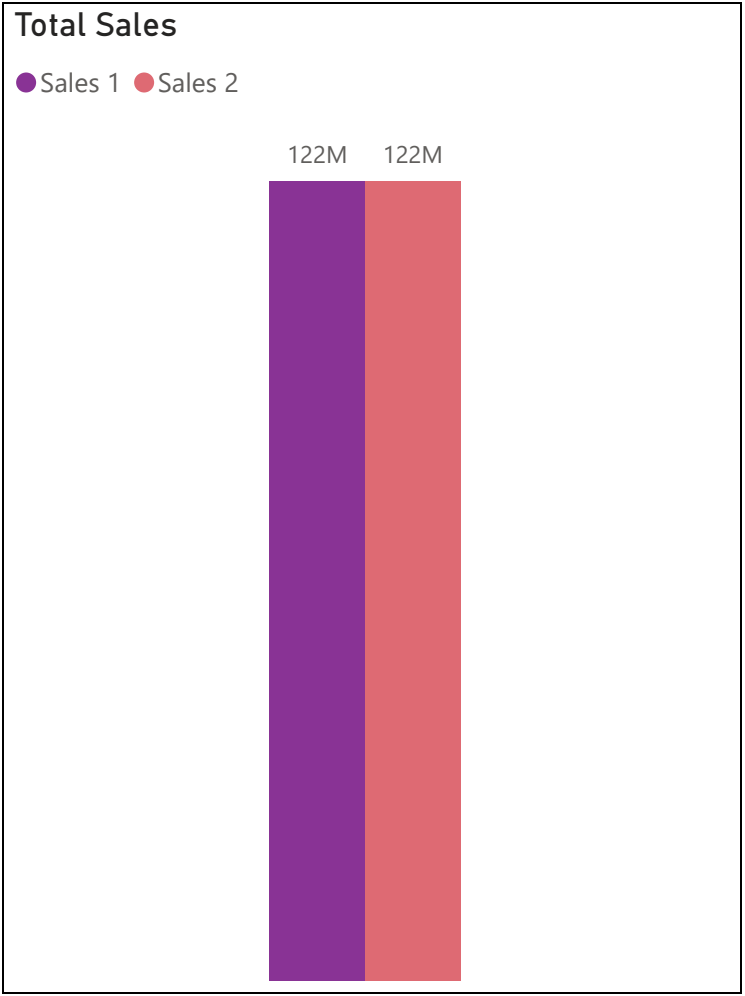


Profit V/s Net Sales



Sales Trends Over Period Of Time





Date

▼

All▼

Customer Name

▼

All▼

Product Name

▼

All▼

Promotion Name

▼

All▼

CustomerID	Order ID	Product ID	Date (dd/mm/yyyy)	Price per Unit	Units Sold	PromotionID	Discount Percentage	Discount Value	Net Sales	Profit
1	29	P018	30-01-20	2299	1	0	0	0.00	2,299.00	229.90
1	59	P011	11-02-20	1499	3	0	0	0.00	4,497.00	449.70
1	87	P010	28-02-20	2199	2	0	0	0.00	4,398.00	439.80
1	160	P017	07-03-20	10499	2	0	0	0.00	20,998.00	2,099.80
1	207	P012	17-03-20	2999	2	0	0	0.00	5,998.00	599.80
1	222	P002	20-04-20	69999	1	PR001	20	13,999.80	55,999.20	5,599.92
1	268	P010	30-04-20	2199	2	PR001	20	879.60	3,518.40	351.84
1	310	P020	02-05-20	12999	2	PR001	20	5,199.60	20,798.40	2,079.84
1	424	P020	22-05-20	12999	1	PR001	20	2,599.80	10,399.20	1,039.92
1	435	P003	01-06-20	89999	1	0	0	0.00	89,999.00	8,999.90
1	496	P013	02-06-20	15999	3	0	0	0.00	47,997.00	4,799.70
1	506	P011	15-06-20	1499	3	0	0	0.00	4,497.00	449.70
1	553	P011	24-06-20	1499	3	0	0	0.00	4,497.00	449.70
1	561	P000	28-06-20	2499	2	0	0	0.00	4,998.00	499.80