

# HR ANALYTICS DASHBOARD

Education  
All

Employee Count  
1,470

Attrition Count  
237

Attrition Rate  
16.12%

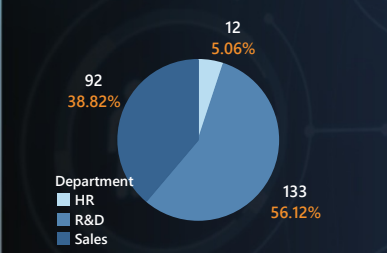
Active Employees  
1,233

Avg. Age  
37

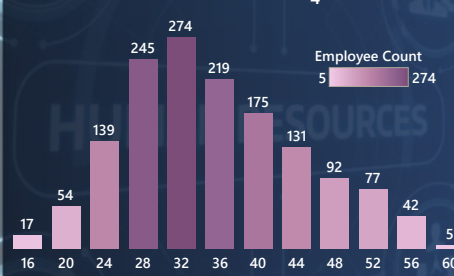
Attrition by Gender

Female 87  
Male 150

## Department Wise Attrition



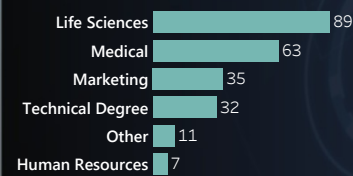
## No of Employee by Age Group



## Job Satisfaction Rating

Job Role	Job Satisfaction				Grand Total
	1	2	3	4	
Healthcare Represe..	26	19	43	43	131
Human Resources	10	16	13	13	52
Laboratory Technici..	56	48	75	80	259
Manager	21	21	27	33	102
Manufacturing Dire..	26	32	49	38	145
Research Director	15	16	27	22	80
Research Scientist	54	53	90	95	292
Sales Executive	69	54	91	112	326
Sales Representative	12	21	27	23	83
Grand Total	289	280	442	459	1,470

## Education Field Wise Attrition



## Attrition Rate By Gender for Diff Age Group

