



PIZZA SALES REPORT

Jan/15 - Dec/15

Pizza Category

All

1/1/2015

12/31/2015



HOME



Best/Worst Sellers

BUSIEST DAYS & TIMES

DAYS

Orders are **highest** on weekdays, **Friday/Saturday** evenings.

MONTHLY

There are **maximum** orders from month of **July and January**

SALES PERFORMANCE

CATEGORY

Classic Category contributes to **maximum** sales & total orders.

SIZE

Large size pizza contributes to **maximum** sales.

817.86K

Total Revenue

38.31

Avg Order Value

49574

Total Pizzas Sold

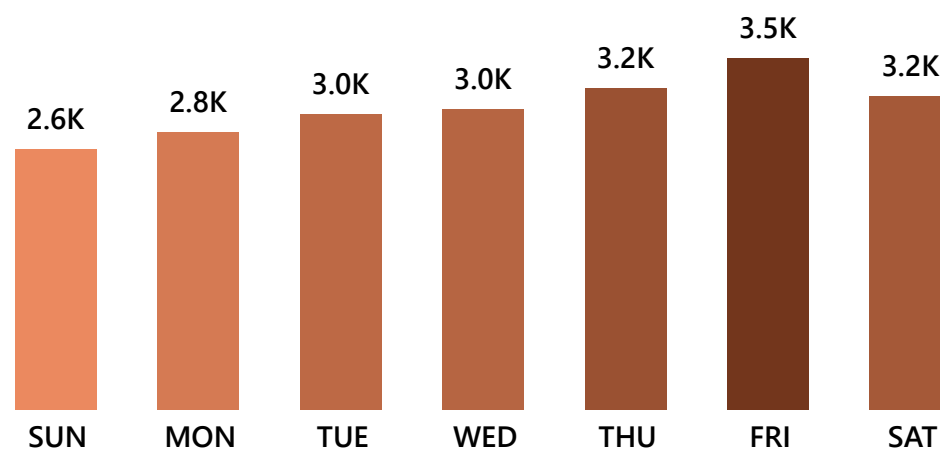
21350

Total Orders

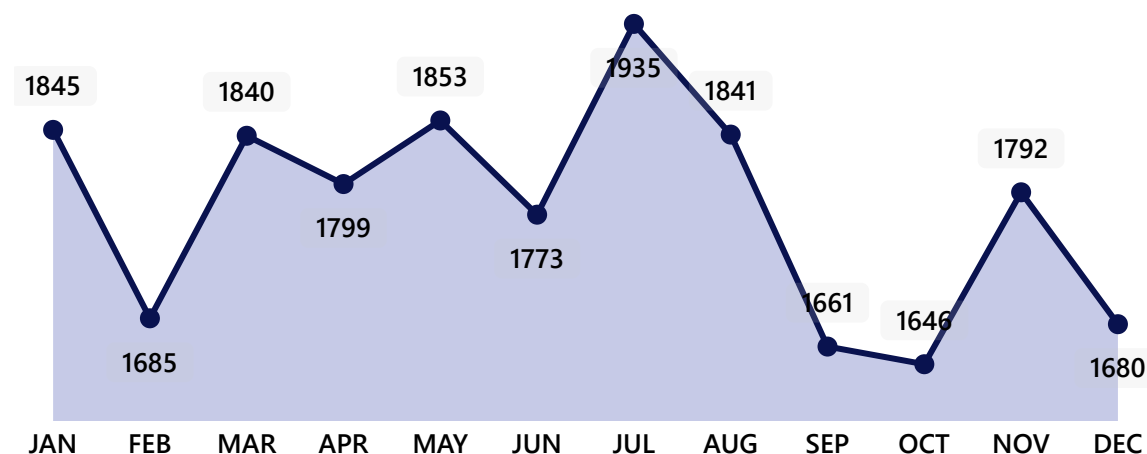
2.32

Avg Pizzas Per Order

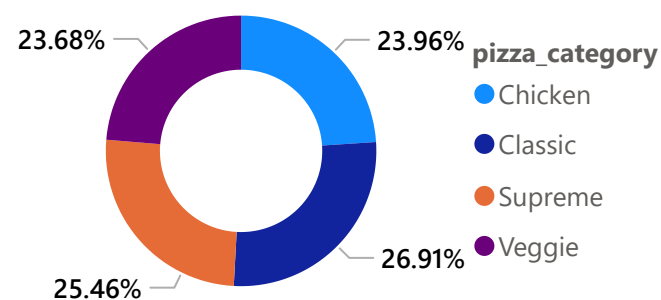
Daily Trend for Total Orders



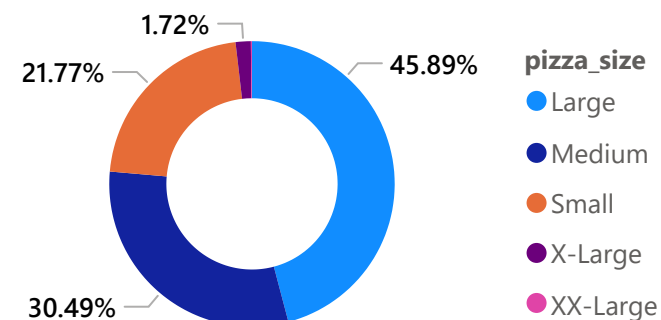
Monthly Trend for Total Orders



% of Sales by Pizza Category



% of Sales by Pizza Size



Total Pizzas Sold by pizza_category

