



Total Sales

769M



Transaction

4K



Total Quantity

19K



Average

40K



Mobile Model

All

Payment Method

All

Brand

All

Day Name

All

January

February

March

April

May

June

July

August

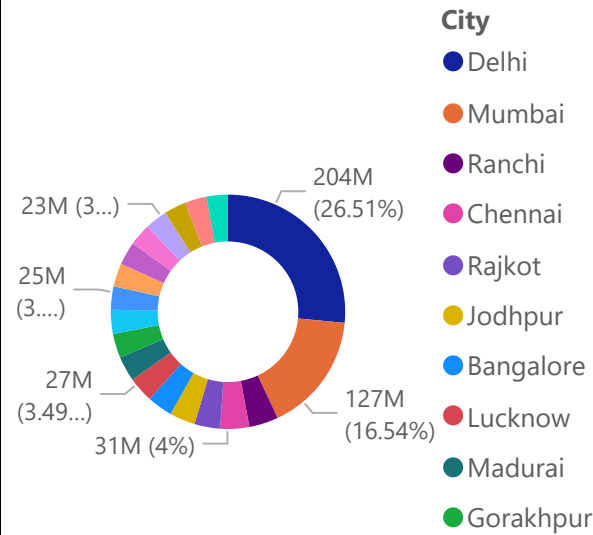
September

October

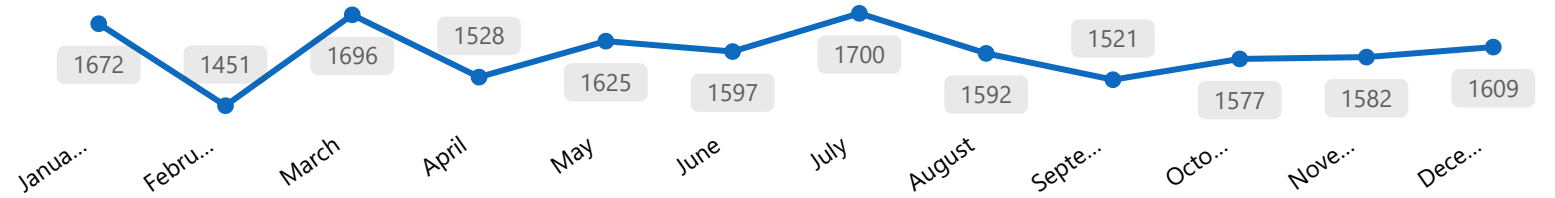
November

December

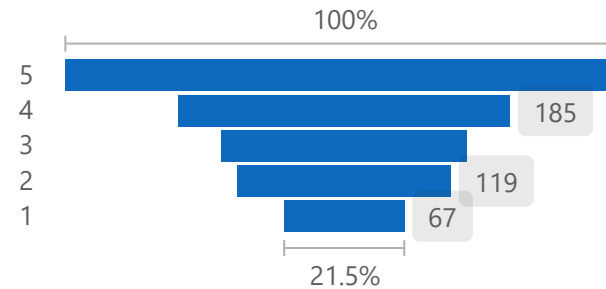
Total Sales by City



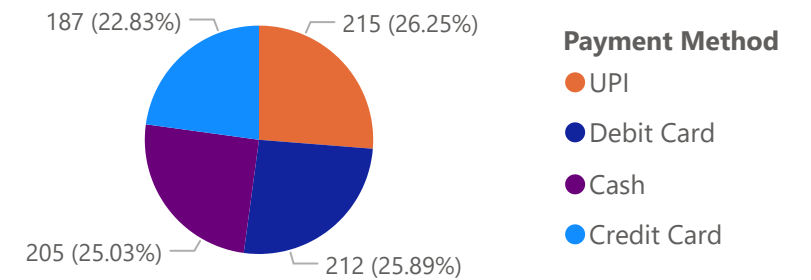
Total Quantity by Month



Customer Ratings



Transaction by Payment Method



Brand	Total Sales	Total Quantity
Xiaomi	143753337	3664
Vivo	150078428	3801
OnePlus	153719439	3830
Samsung	160038055	3923
Total	769204988	19150

Total Sales by Mobile Model



Day