

# Credit Card Customer Report

Q2

Q3

Q1

Q4

All

Revenue

55M

Total Interest

8M

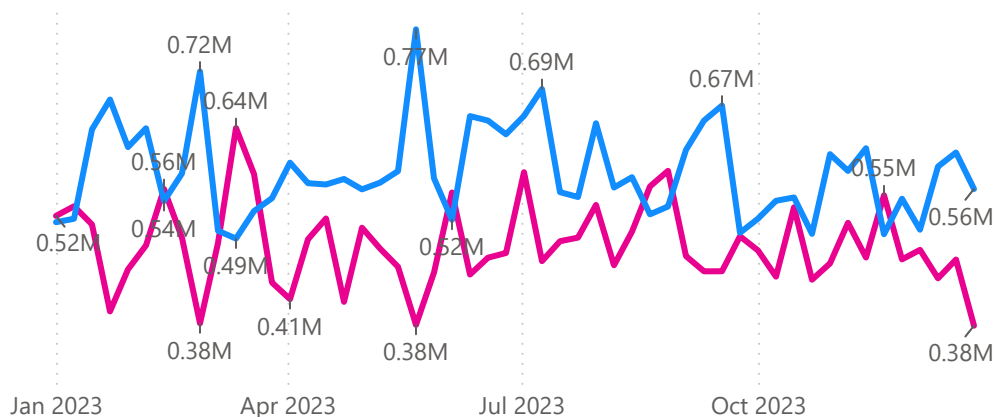
Income

576M

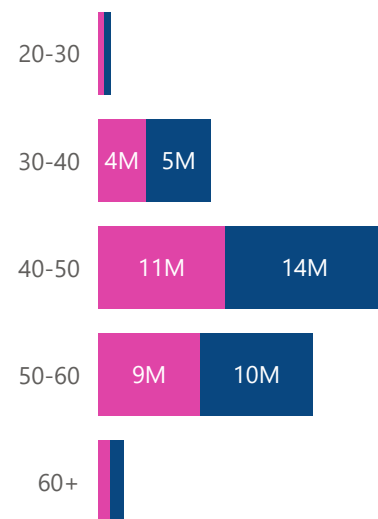
CSS

3.19

## Revenue by Week



## Revenue by Age Group



F

M

Silver

Blue

Gold

Platinum

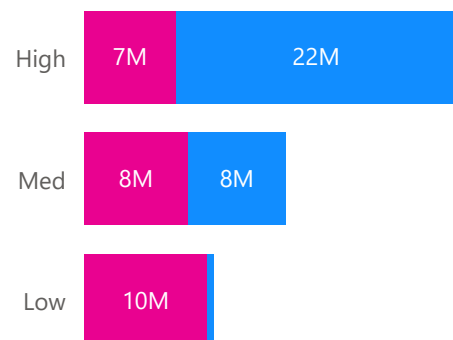
Swipe

Online

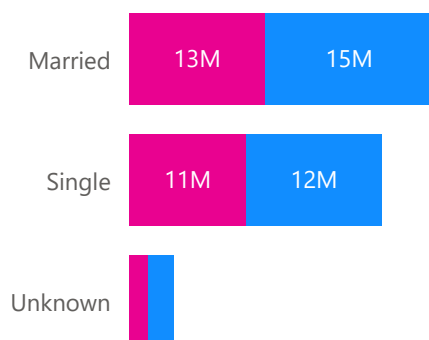
Chip

Customer_Job	Sum of Revenue	Sum of Interest_Earned	Sum of Income
Blue-collar	6904279	952801	72262158
Businessman	17387832	2539390	186959919
Govt	8111701	1160016	88773989
Retirees	4535184	630359	48675030
Selfemployed	8261758	1119742	75313288
White-collar	10114656	1441074	103930055
Total	55315410	7843382	575914439

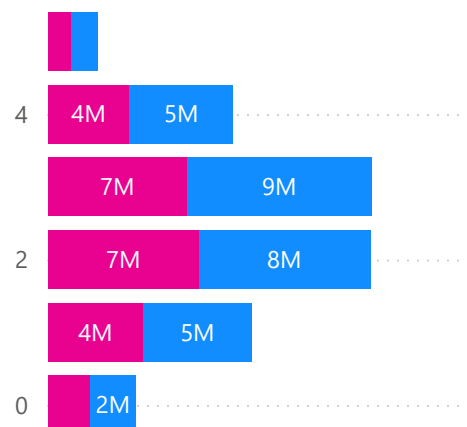
## Revenue by Income Group



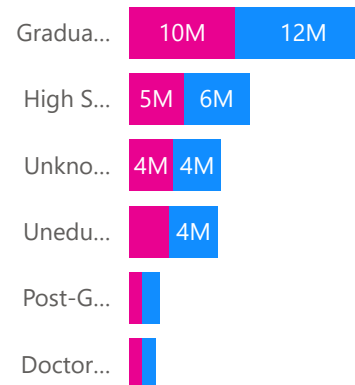
## Revenue by Marital Status



## Revenue by Dependent Group



## Revenue by Education Level



## Top 5 States

