

## Crime Data Analysis



**1M**  
Total\_Crimes



**196K**  
Adult\_Crimes

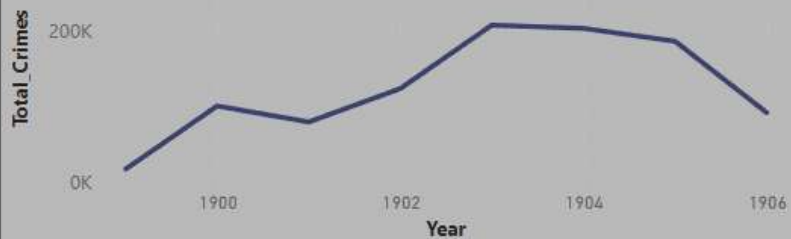


**5110**  
Juvenile\_Crimes

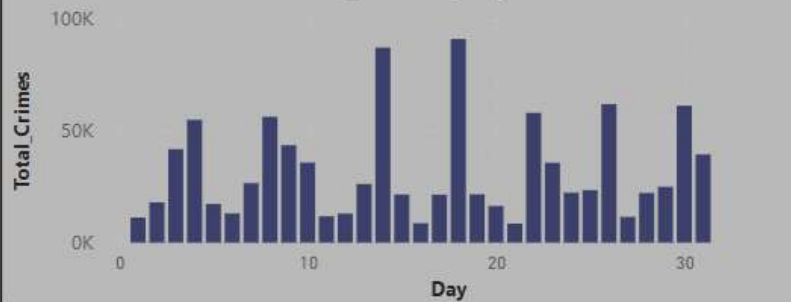


**804K**  
Other\_Crimes

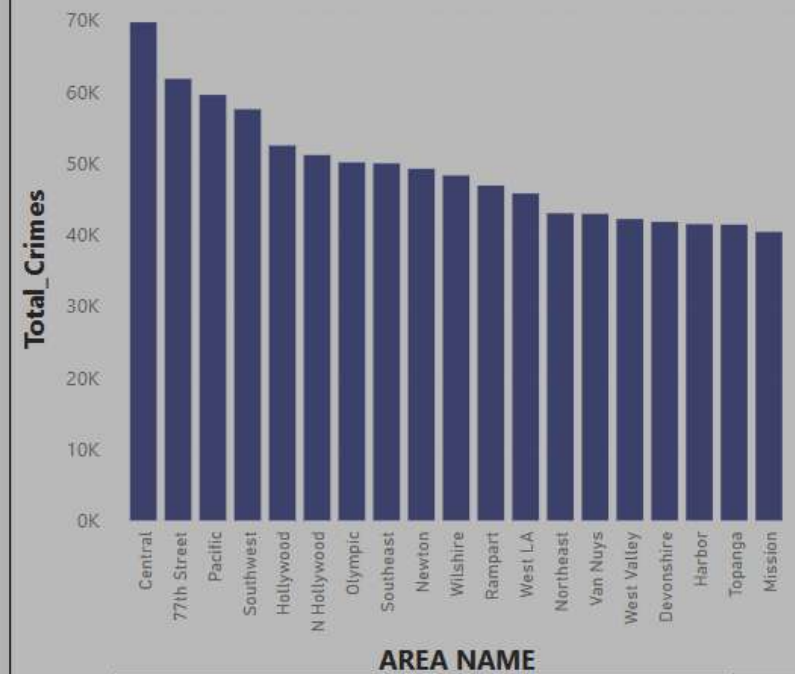
Total\_Crimes by Year



Total\_Crimes by Day



Total\_Crimes by AREA NAME



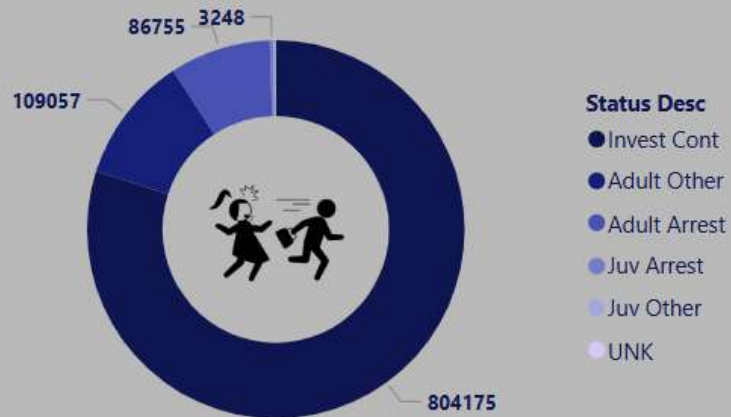
## Crime Data Analysis

Vict Sex

☐
☐
☐

F

Total\_Crimes by Status Desc



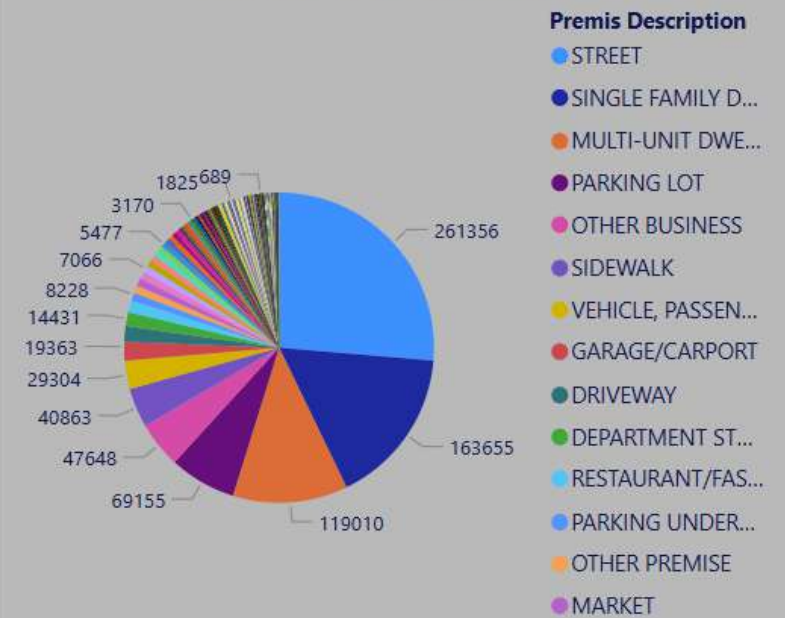
Victim Age

-4

120



Count of Status Desc by Premis Desc



## Crime Data Analysis

Date Rptd

- ☐ (Blank)
- ☐ 01-01-2020 00:00:00
- ☐ 02-01-2020 00:00:00

Date Occ

- ☐ 01/01/2020 12:00:00 AM
- ☐ 01/01/2021 12:00:00 AM
- ☐ 01/01/2022 12:00:00 AM

Total\_Crimes by LOCATION



Weapon Desc	Total_Crimes
	677860
STRONG-ARM (HANDS, FIST, FEET OR BODILY FORCE)	174755
UNKNOWN WEAPON/OTHER WEAPON	36386
VERBAL THREAT	23847
HAND GUN	20185
SEMI-AUTOMATIC PISTOL	7267
<b>Total</b>	<b>1005104</b>

Total\_Crimes by Year

