

HR ANALYSIS DASHBOARD

Human Resources

Research &
Development

Sales

Gender

Male

774

Female

491

Count of Employee

1480

Avg Age

37

Avg of Monthly
income

6.5K

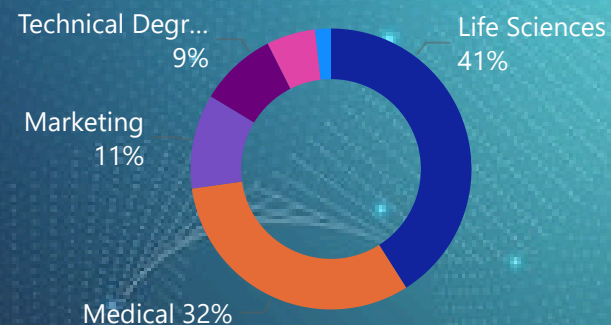
Avg of Year Served

7.0

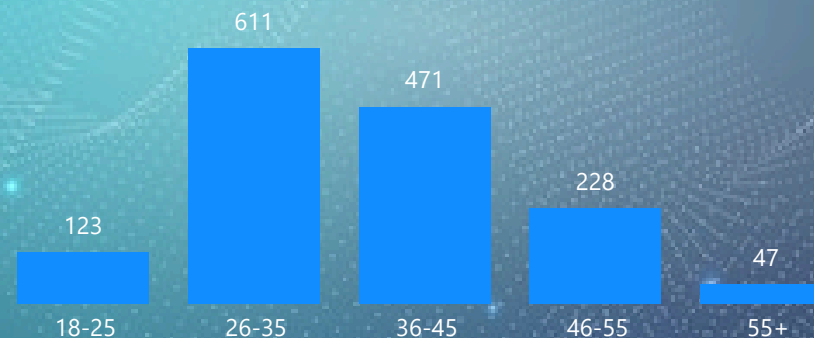
Avg Daily Rate

801

Attrition By Education

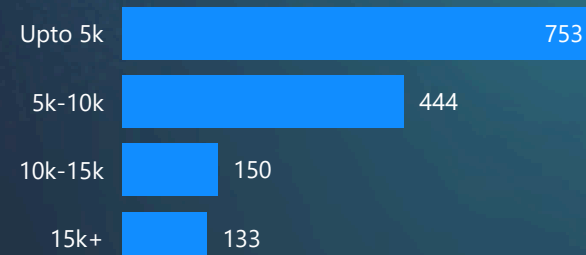


Attrition By Salary

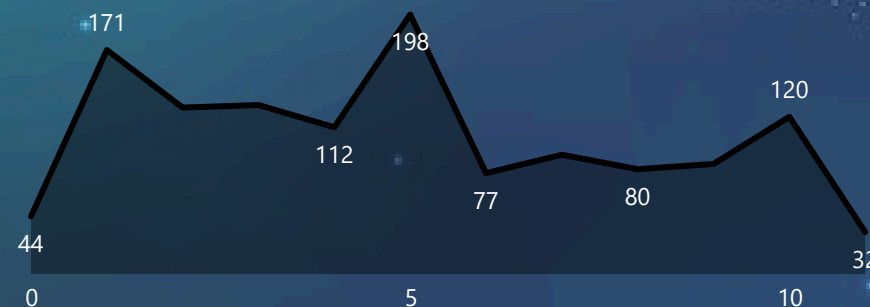


JobRole	1	2	3
Healthcare Representative	18-25	26-35	18-25
Human Resources	26-35	18-25	18-25
Laboratory Technician	18-25	18-25	18-25
Manager	26-35	26-35	26-35
Manufacturing Director	26-35	26-35	18-25
Research Director	26-35	26-35	26-35
Research Scientist	18-25	18-25	18-25
Sales Executive	18-25	18-25	18-25
Sales Representative	18-25	18-25	18-25
Total	18-25	18-25	18-25

Attrition By Age



Attrition By serving



Attrition By Job Role

