

blinkit

India's Last Minute App



FILTER PANEL

Outlet Location Type

All

Outlet Size

All

Item Type

All

\$1.20M

TOTAL SALES



\$141

AVG SALES



8523

NO OF ITEMS

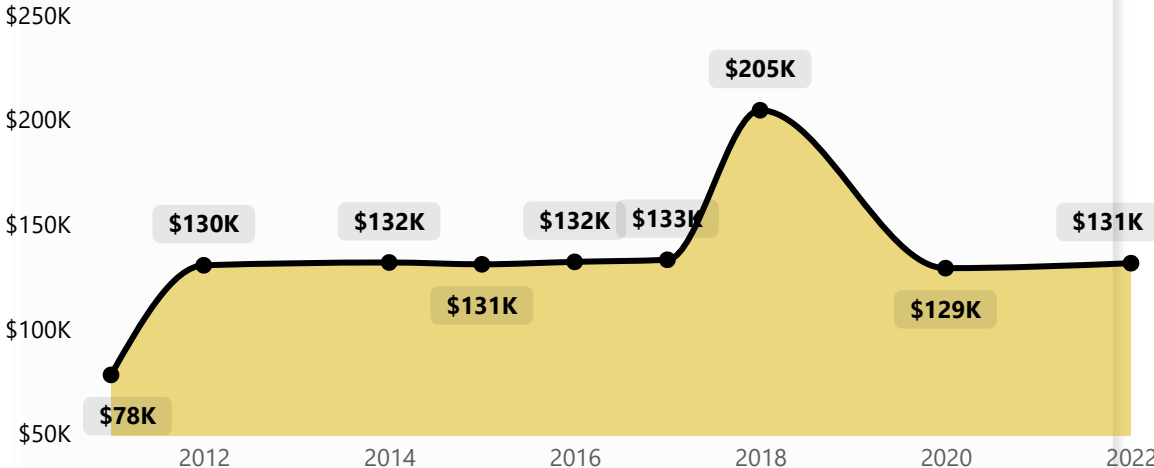


3.9

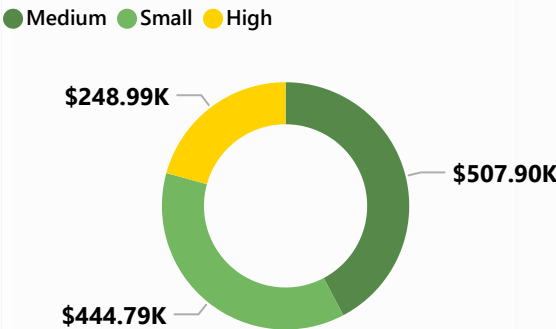
AVG RATINGS



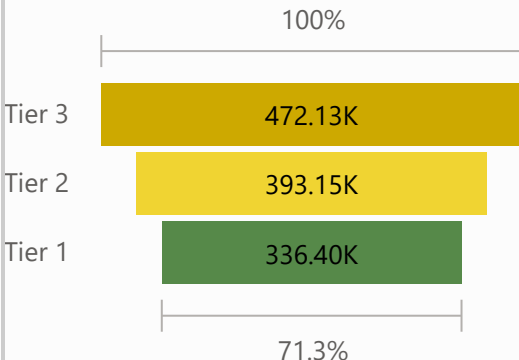
OUTLET ESTABLISHMENT



OUTLET SIZE



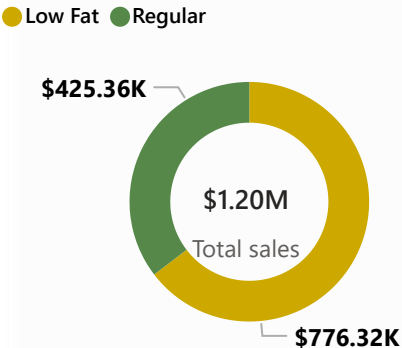
OUTLET LOCATION



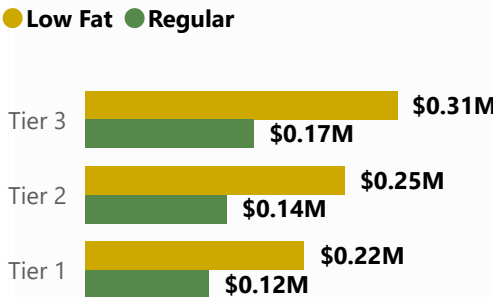
OUTLET TYPE

Outlet Type	Total sales	Avg Sales	Avg Rating	No of Items	Item Visibility
Supermarket Type1	\$787.55K	\$141.21	4	5577	338.65
Grocery Store	\$151.94K	\$140.29	4	1083	113.57
Supermarket Type2	\$131.48K	\$141.68	4	928	56.62
Supermarket Type3	\$130.71K	\$139.80	4	935	54.80

Fat Content



FAT BY OUTLET



ITEM TYPE

