

BANK LOAN PERFORMANCE REPORT | SYNOPSIS



Synopsis

Overview

Details

Purpose

All

Grade

All

State

All

Total Loan Applications

38.6K

MTD

4.3K

MoM

6.9%

Total Funded Amount

\$435.8M

MTD

\$54.0M

MoM

13.0%

Total Amount Received

\$473.1M

MTD

\$58.1M

MoM

15.8%

Average Interest Rate

12.0%

MTD

12.4%

MoM

3.5%

Average DTI

13.3%

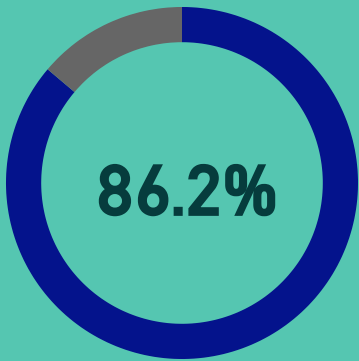
MTD

13.7%

MoM

2.7%

GOOD LOAN ISSUED



33.2K

Good Loan Applications

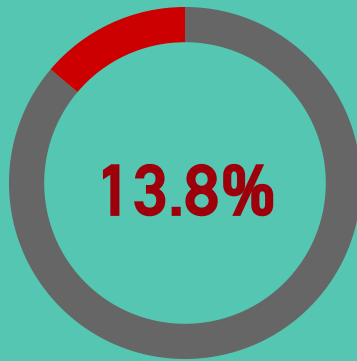
\$370.2M

Good Loan Funded...

\$435.8M

Good Loan Received...

BAD LOAN ISSUED



5.3K

Bad Loan Applications

\$65.5M

Bad Loan Funded Amount

\$37.3M

Bad Loan Received...

LOAN STATUS

Loan_status	Total Loan Applications	Total Funded Amount	Total Amount Received	MTD Funded Amount	MTD Total Amount Recieved	Avg Interest Rate	Avg DTI
Current	1098	\$18,866,500	\$24,199,914	\$3,946,625	\$4,934,318	15.10%	14.72%
Charged Off	5333	\$65,532,225	\$37,284,763	\$8,732,775	\$5,324,211	13.88%	14.00%
Fully Paid	32145	\$351,358,350	\$411,586,256	\$41,302,025	\$47,815,851	11.64%	13.17%
Grand Total	38576	\$435,757,075	\$473,070,933	\$53,981,425	\$58,074,380	12.05%	13.33%



BANK LOAN PERFORMANCE REPORT | OVERVIEW

Synopsis

Overview

Details

Select Measure

Total Loan Applications

Good vs Bad Loan

All

Grade

All

State

All

Total Loan Applications

38.6K

MTD

4.3K

MoM

6.9%

Total Funded Amount

\$435.8M

MTD

\$54.0M

MoM

13.0%

Total Amount Received

\$473.1M

MTD

\$58.1M

MoM

15.8%

Average Interest Rate

12.0%

MTD

12.4%

MoM

3.5%

Average DTI

13.3%

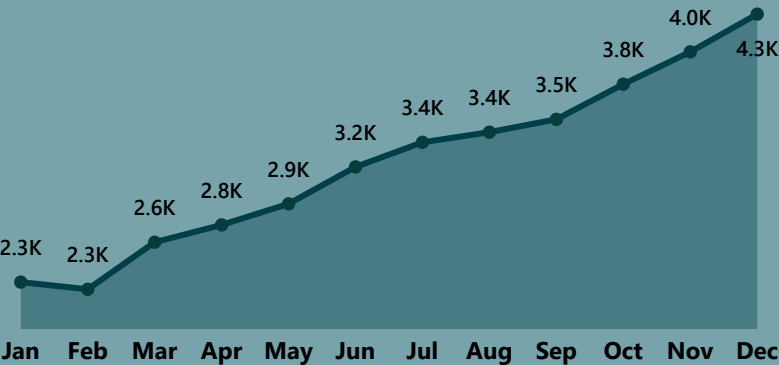
MTD

13.7%

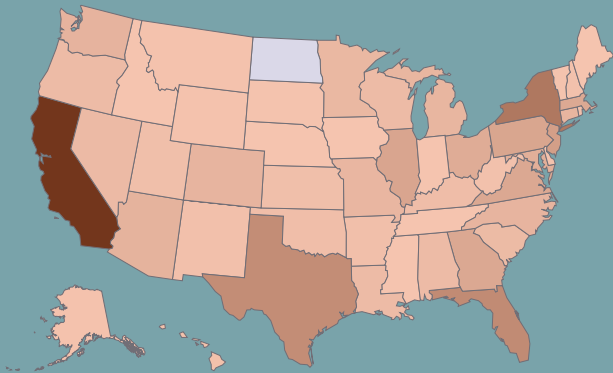
MoM

2.7%

Total Loan Applications by Month

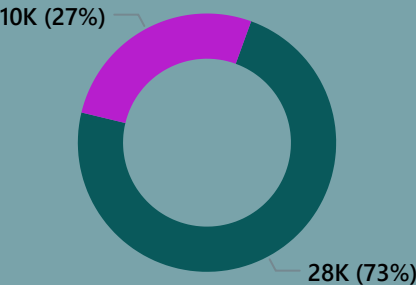


Total Loan Applications by State

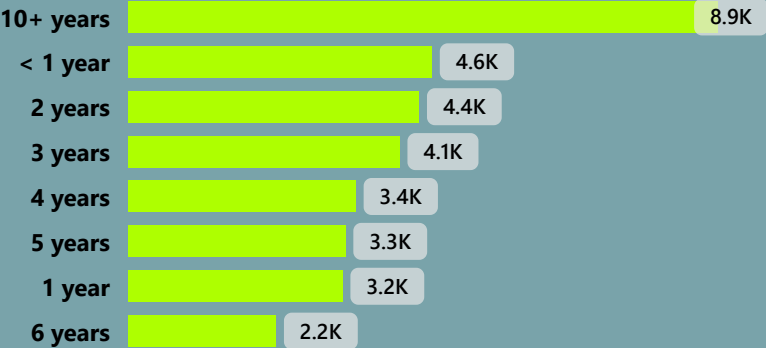


Total Loan Applications by Term

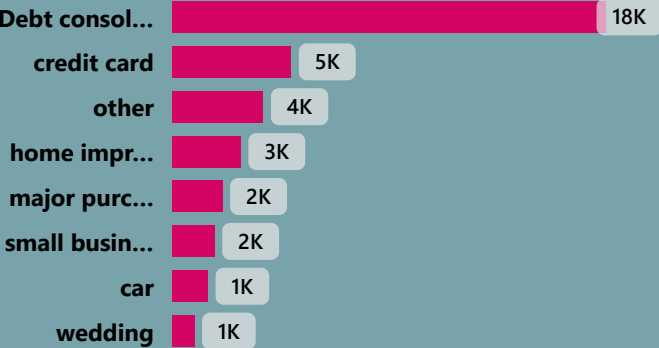
36 months 60 months



Total Loan Applications by Employee Length



Total Loan Applications by Purpose



Total Loan Applications by Home Ownership

RENT

18K

MORTGAGE

17K

BANK LOAN PERFORMANCE REPORT | DETAILS



Synopsis

Overview

Details

Good vs Bad Loan

All

Grade

All

State

All

Total Loan Applications		Total Funded Amount		Total Amount Received		Average Interest Rate		Average DTI	
38.6K		\$435.8M		\$473.1M		12.0%		13.3%	
MTD	MoM	MTD	MoM	MTD	MoM	MTD	MoM	MTD	MoM
4.3K	6.9%	\$54.0M	0.0M%	\$58.1M	15.8%	12.4%	3.5%	13.7%	2.7%

ID	Purpose	Home Ownership	Grade	Sub Grade	Issue Date	Funded Amount	Int Rate	Installment	Amor
632417	small business	OWN	F	F1	Tuesday, 11 May, 2021	\$35,000	0.20	932.17	
653921	renewable_energy	MORTGAGE	D	D5	Thursday, 11 March, 2021	\$35,000	0.16	851.51	
668166	credit card	MORTGAGE	G	G2	Thursday, 11 February, 2021	\$35,000	0.20	936.66	
670409	Debt consolidation	RENT	F	F3	Thursday, 11 February, 2021	\$35,000	0.19	907.73	
672549	credit card	MORTGAGE	E	E3	Thursday, 11 February, 2021	\$35,000	0.17	872.48	
672680	Debt consolidation	OWN	E	E1	Thursday, 11 February, 2021	\$35,000	0.16	858.59	
673070	Debt consolidation	MORTGAGE	E	E4	Thursday, 11 February, 2021	\$35,000	0.18	879.47	
673667	credit card	MORTGAGE	D	D5	Thursday, 11 February, 2021	\$35,000	0.16	851.51	
674426	Debt consolidation	MORTGAGE	F	F1	Thursday, 11 March, 2021	\$35,000	0.18	893.54	
674448	Debt consolidation	MORTGAGE	G	G2	Thursday, 11 February, 2021	\$35,000	0.20	936.66	
674846	home improvement	MORTGAGE	C	C4	Thursday, 11 February, 2021	\$35,000	0.14	1,192.83	
674982	Debt consolidation	MORTGAGE	G	G4	Thursday, 11 February, 2021	\$35,000	0.21	951.21	
675763	home improvement	MORTGAGE	E	E4	Thursday, 11 February, 2021	\$35,000	0.18	879.47	
676268	Debt consolidation	MORTGAGE	C	C1	Thursday, 11 February, 2021	\$35,000	0.13	1,173.91	
676756	Debt consolidation	MORTGAGE	E	E3	Thursday, 11 February, 2021	\$35,000	0.17	872.48	