

Credit Card Transection Report

Total Revenue

55.3M

Total intrst

8M

Transection
Amount

45M

Transection
Count

656K

Card_Category	Sum of Revenue	Sum of Total_Trans_Amt	Sum of Interest_Earned
Blue	46139397.7	36957875	6495888
Gold	2454072.2	2024078	373784
Platinum	1135608.1	953314	161629
Silver	5586332.3	4586746	812081
Total	55315410.2	44522013	7843382

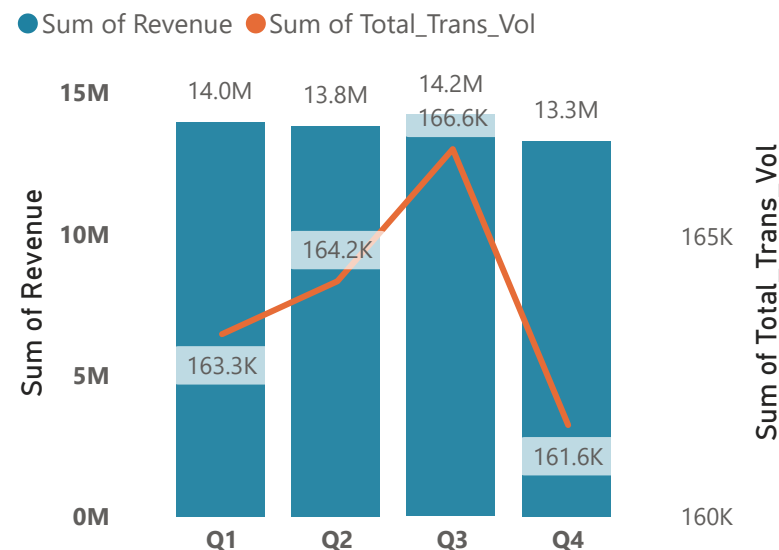
Q4

Q3

Q2

Q1

QTR Revenue and total trans count



Week_Start_Date

All

F

M

Silver

Blue

Gold

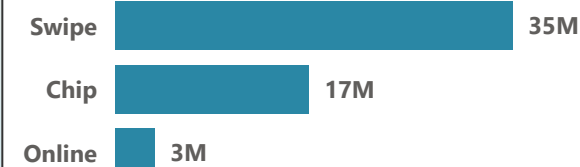
Platinum

Mid

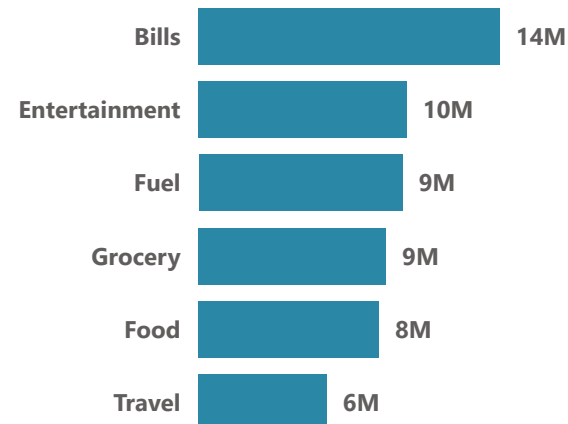
Low

High

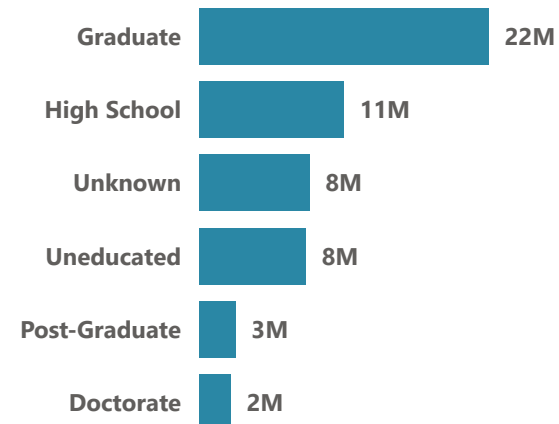
Revenue by Use chip



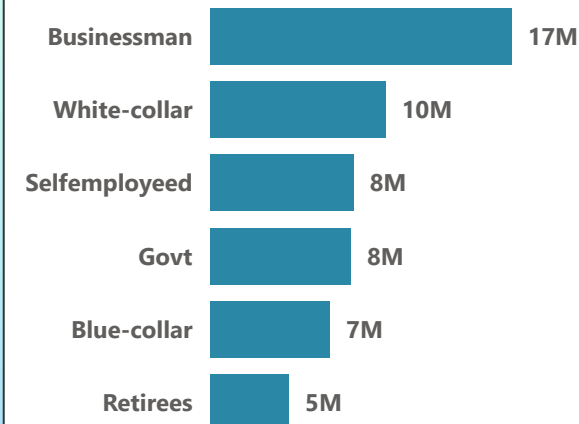
Revenue by Expenditure Type



Revenue by Education



Revenue by Customer Job



Revenue by Acq Cost

