



Overall



Vehicle Type



Revenue



Cancellation



Ratings

Date

01-12-2024

31-12-2024

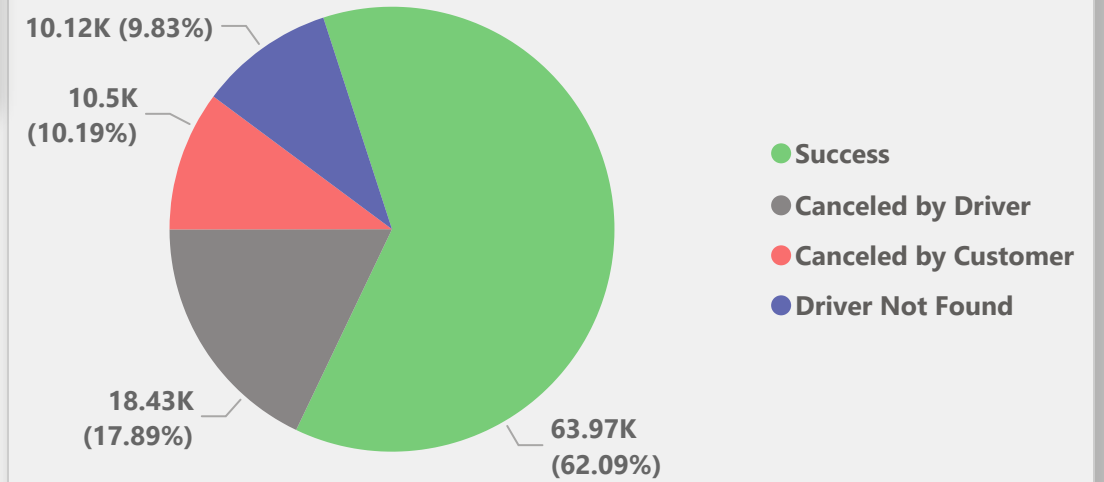
Booking Count

1,03,024

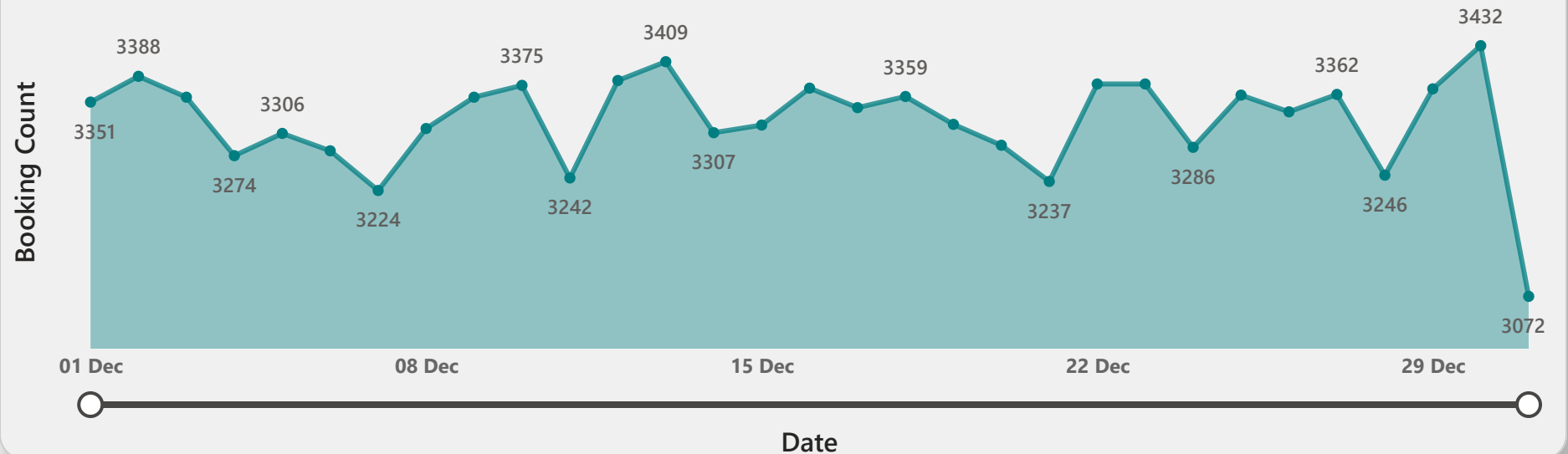
Booking Value

₹35M

Booking Status Breakdown



Ride Volume Over Time





Overall



Vehicle Type



Revenue










Cancellation



Ratings

01-12-2024

31-12-2024

Vehicle Type	Total Booking Value	Success Booking Value	Avg. Distance Travelled	Total Distance Travelled
 Prime Sedan	₹8.30M	₹5.22M	25.01	2,34,535
 Prime SUV	₹7.93M	₹4.88M	24.88	2,23,848
 Prime Plus	₹8.05M	₹5.02M	25.03	2,27,186
 Mini	₹7.99M	₹4.89M	24.98	2,25,703
 Auto	₹8.09M	₹5.05M	10.04	92,043
 Bike	₹7.99M	₹4.97M	24.93	2,27,746
 E-Bike	₹8.18M	₹5.05M	25.15	2,30,842



Overall



Vehicle Type



Revenue




Cancellation



Ratings

Revenue By Payment Method



01-12-2024

31-12-2024

Top 5 Customers

Customer_ID	Sum of Booking_Value
CID308763	₹6,281
CID353074	₹6,110
CID734557	₹6,177
CID785112	₹8,025
CID836942	₹6,019
Total	₹32,612

Total Value Generated

₹57M

Successful Booking Value

₹35M

Loss Value

₹21M

Pickup_Location	Drop_Location	Booking_Value	Vehicle_Type	Count
Banashankari	Banashankari	₹147	Prime Sedan	1
Banashankari	Banashankari	₹173	Prime Plus	1
Banashankari	Banashankari	₹191	Prime Plus	1
Banashankari	Banashankari	₹194	eBike	1
Banashankari	Banashankari	₹227	Mini	1
Banashankari	Banashankari	₹276	Prime SUV	1
Banashankari	Banashankari	₹304	Prime SUV	1
Banashankari	Banashankari	₹311	Prime SUV	1
Total				63967

Pickup_Location

- ☐ Banashankari
- ☐ Bannerghatta Road
- ☐ Basavanagudi
- ☐ Bellandur
- ☐ BTM Layout
- ☐ Chamarajpet
- ☐ Chickpet
- ☐ Cox Town
- ☐ Devanahalli
- ☐ Electronic City

Drop_Location

- ☐ Banashankari
- ☐ Bannerghatta Road
- ☐ Basavanagudi
- ☐ Bellandur
- ☐ BTM Layout
- ☐ Chamarajpet
- ☐ Chickpet
- ☐ Cox Town
- ☐ Devanahalli
- ☐ Electronic City



Overall



Vehicle Type



Revenue



Cancellation



Ratings

Date

01-12-2024



31-12-2024



Total Bookings

103K

Succeeded Bookings



64K

Cancelled Bookings



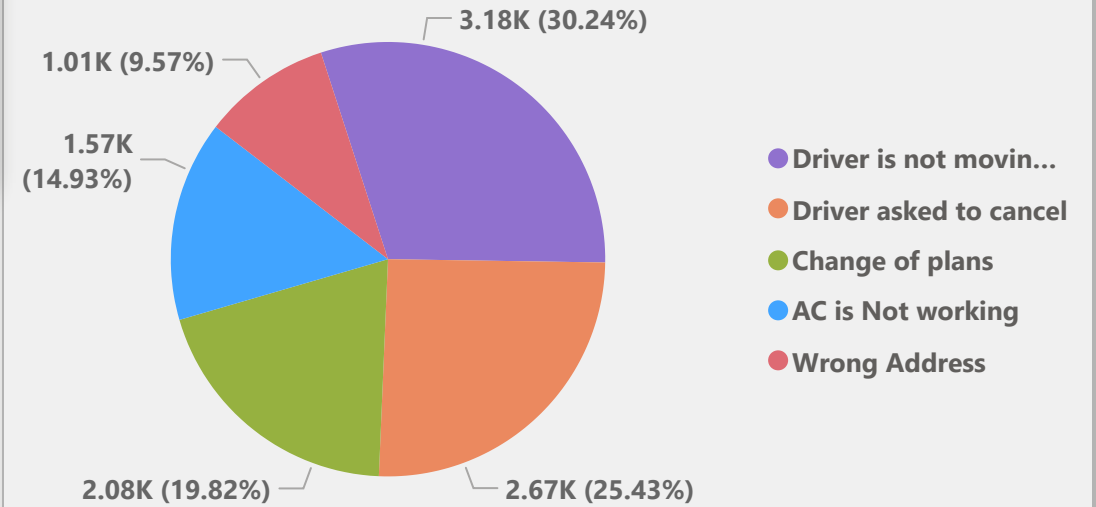
29K

Cancellation Rate

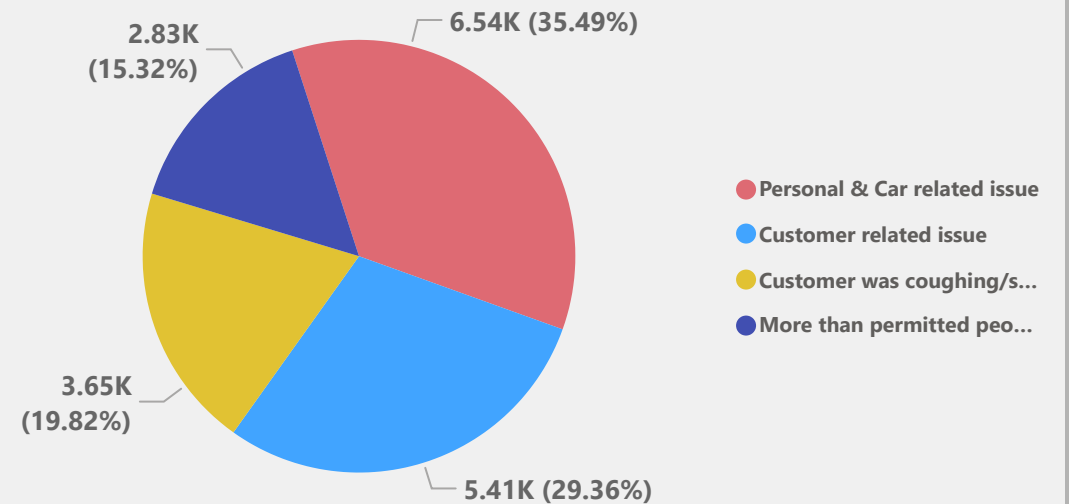


28.08%

Cancel Ride By Customers



Cancel Ride By Drivers





Overall



Vehicle Type



Revenue



Cancellation



Ratings

Date

01-12-2024



31-12-2024



Driver Ratings

Prime Sedan	Prime SUV	Prime Plus	Mini	Auto	Bike	E-Bike
4.042	4.055	4.048	4.044	4.053	4.035	4.058

Vehicles Booked

Prime Sedan	Prime SUV	Prime Plus	Mini	Auto	Bike	E-Bike
14,877	14,655	14,707	14,552	14,755	14,662	14,816