

Naan Mudhalvan Project

COLLEGE NAME: Alagappa Govt Arts college

PLACE : KARAIKUDI

DEPARTMENT : B.COM

PROJECT NAME: Edu Connect Learning center

Our Team Member

K.MANOJ

G.MOHANA SAKTHI MUGILAN

S.MUHILAN

K.MURUGANANTHAM

PROJECT REPORT TEMPLATE

1 INTRODUCTION

1.1 Overview

A brief description about your project

VOLTE

The use of this project. What can be achieved using this.

2 Problem Definition & Design Thinking

1.2 Purpose

2.1 Empathy Map

Paste the empathy map screenshot

2.2 Ideation & Brainstorming Map

Paste the Ideation & brainstorming map screenshot

3 RESULT

Final findings (Output) of the project along with screenshots.

4 ADVANTAGES & DISADVANTAGES

List of advantages and disadvantages of the proposed solution

5 APPLICATIONS

The areas where this solution can be applied

6 CONCLUSION

Conclusion summarizing the entire work and findings.

7 FUTURE SCOPE

Enhancements that can be made in the future.

8 APPENDIX

A. Source Code

Attach the code for the solution built.

INTRODUCTION

1.1 Overview

Learning Center Overview

A learning center, often referred to as an educational or resource center, is a physical or virtual space where individuals can access educational materials, resources, and guidance to support their learning and development. These centers can vary widely in terms of their focus and offerings, but here's an overview:

Purpose: Learning centers exist to facilitate and enhance the learning process. They provide a structured and supportive environment for individuals to acquire new knowledge and skills.

Academic Learning Centers: These are often found on college and university campuses and offer tutoring, academic advising, and study resources.

Early Childhood Learning Centers: Designed for young children, these centers provide a foundation for future learning and development.

Adult Education Centers: These centers offer courses, workshops, and resources for adults looking to further their education or acquire new skills.

Online Learning Platforms: Many online platforms serve as virtual learning centers, providing a wide range of courses and resources.

Key Features:

Resources: Learning centers typically offer access to books, digital materials, computers, and other learning resources.

Support: Trained staff or volunteers often provide guidance, tutoring, and mentoring.

Workshops and Courses: They may offer structured classes or workshops on various topics.

Accessibility: Learning centers aim to be accessible to a wide range of learners, including those with diverse needs.

Benefits:

Individualized Learning: Learning centers can cater to individual needs and learning styles.

Skill Development: They help individuals acquire specific skills or knowledge.

Community and Support: Many learning centers foster a sense of community and provide emotional and academic support.

2 Problem Definition and Design Thinking

2.2 Empathy Map



Says

What have we heard them say?
What can we imagine them saying?

What are
the
courses
available?

How
about the
teaching?

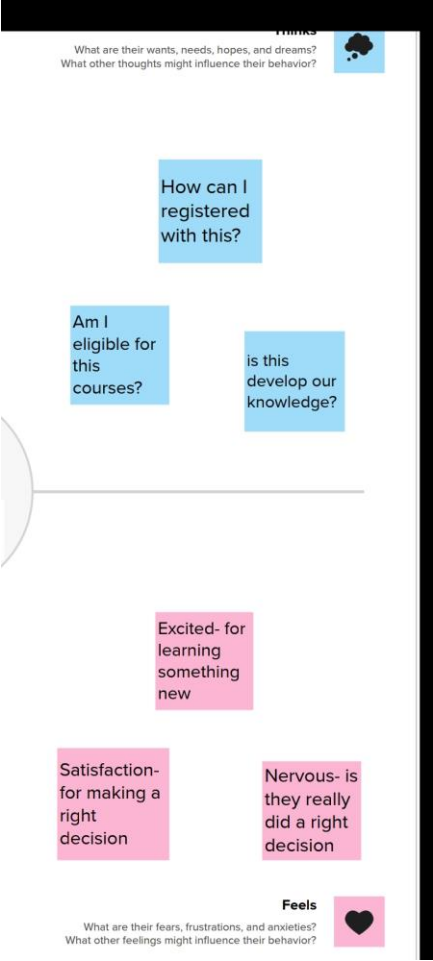
is the fees
expensive?



Check the
official
website
contact us


Make a
basic
research
about us

Join any
courses
suitable for
them




2.2 IDEATION AND BRAINSTORMING


Template




Brainstorm & idea prioritization

Use this template in your own brainstorming sessions so your team can unleash their imagination and start shaping concepts even if you're not sitting in the same room.

 10 minutes to prepare

 1 hour to collaborate

 2-8 people recommended



Before you collaborate

A little bit of preparation goes a long way with this session. Here's what you need to do to get going.

 10 minutes

A

Team gathering

Define who should participate in the session and send an invite. Share relevant information or pre-work ahead.

B

Set the goal

Think about the problem you'll be focusing on solving in the brainstorming session.

C

Learn how to use the facilitation tools

Use the Facilitation Superpowers to run a happy and productive session.

[Open article](#) 

2

Brainstorm

Write down any ideas that come to mind that address your problem statement.

🕒 10 minutes

Person 1

The student may get fee reduction by scoring more marks in the entrances exam

Person 2

If the students is below the poverty line, we may allow deduction

Pe

T
b
f

Person 5

Person 6

Pe



TIP

You can select a sticky note and hit the pencil [switch to sketch] icon to start drawing!



Person 3

The student must be a SC/ST to get the government privilege

Person 4

Orphans students can get the scholarship

Person 7



Person 8



3

Group ideas

Take turns sharing your ideas while clustering similar or related notes. Once sticky notes have been grouped, give each cluster a sentence-like title. If a cluster is bigger than six sticky notes, try and see if you can break it up into smaller groups.

 20 minutes

Collect details
from the students
for their future use

at
the

Create a health
environment for
the students

d notes as you go. Once all
>-like label. If a cluster is
into smaller sub-groups.

TIP


Add customizable tags to sticky
notes to make it easier to find,
browse, organize, and
categorize important ideas as
themes within your mural.

Give them
awareness about
the government
programmes

Make them easily
contact us

...to all be on the same page about what's important
d. Place your ideas on this grid to determine which
important and which are feasible.

sticky note
the grid. To
confirm th
the laser p
H key on l



confirm the spot by using
the laser pointer holding the
H key on the keyboard.

Our institution help
to develop the
literacy rate of our
country

Its induce
youngsters to
study feather





After you collaborate

You can export the mural as an image or pdf to share with members of your company who might find it helpful.

Quick add-ons



Share the mural

Share a view link to the mural with stakeholders to keep them in the loop about the outcomes of the session.



Export the mural

Export a copy of the mural as a PNG or PDF to attach to emails, include in slides, or save in your drive.

Keep moving forward



Strategy blueprint

Define the components of a new idea or strategy.

[Open the template →](#)



Customer experience journey map

Understand customer needs, motivations, and obstacles for an experience.

[Open the template →](#)



Strengths, weaknesses, opportunities & threats

Identify strengths, weaknesses, opportunities, and threats (SWOT) to develop a plan.

[Open the template →](#)



[Share template feedback](#)

BALANCE SHEET

EduConnect Learning Center	
Balance Sheet	
Basic: Accrual	
As of 31/03/2024	
Account	Total
Assets	
Current Assets	
Cash	
Petty Cash	5,000.00
Total for Cash	5,000.00
Bank	
ICICI Bank-001	14,97,200.00
Total for Bank	14,97,200.00
Other current assets	
Prepaid Expenses	1,18,000.00
Input Tax Credits	0.00
Input CGST	18,900.00
Input SGST	18,900.00
Total for Input Tax Credits	37,800.00
Total for Other current assets	1,55,800.00
Total for Current Assets	16,58,000.00
Total for Assets	16,58,000.00
Liabilities & Equities	
Liabilities	
Current Liabilities	
Accounts Payable	1,18,000.00
GST Payable	0.00
Output CGST	2,02,500.00
Output SGST	2,02,500.00
Total for GST Payable	4,05,000.00
Total for Current Liabilities	5,23,000.00
Total for Liabilities	5,23,000.00
Equities	
Owner's Equity	1,00,000.00


Edu Connect Learning

PROFIT AND LOSS ACCOUNT

EduConnect Learning Center	
Profit and Loss	
Basic Account	
From 01/04/2023 To 31/03/2024	
Account	Total
Operating Income	
Sales	22,50,000.00
Total For Operating Income	22,50,000.00
Cost of Goods Sold	
Cost of Goods Sold	1,10,000.00
Total For Cost of Goods Sold	1,10,000.00
Gross Profit	21,40,000.00
Operating Expense	
Other Expenses	5,000.00
Rent Expense	1,00,000.00
Salaries and Employee Wages	10,00,000.00
Total For Operating Expense	11,05,000.00
Operating Profit	10,35,000.00
Non Operating Income	
Total For Non Operating Income	0.00
Non Operating Expense	
Total For Non Operating Expense	0.00
Net Profit/Loss	10,35,000.00

**Amount is displayed in your base currency INR

GSTR-3B SUMMARY



Reports | Zoho Books

GSTR-3B Summary

From 01/04/2023 To 30/06/2023

3.1 Details of Outward Supplies and inward supplies liable to reverse charge

Nature of Supply	Taxable Value	Integrated Tax	Central Tax	State/UT Tax	CGST Tax
1	2	3	4	5	6
(a) Outward taxable supplies (other than zero rated, nil rated and exempted)	₹22,50,000.00	₹0.00	₹2,02,500.00	₹2,02,500.00	₹0.00
(b) Outward taxable supplies (zero rated)	₹0.00	₹0.00			₹0.00
(c) Other outward supplies (nil rated, exempted)	₹0.00				
(d) Inward supplies (liable to reverse charge)	₹0.00	₹0.00	₹0.00		₹0.00
(e) Non-GST outward supplies	₹0.00				
Total value	₹22,50,000.00	₹0.00	₹2,02,500.00	₹2,02,500.00	₹0.00

3.1.1 Details of supplies notified under sub-section (5) of section 9 of the Central Goods and Services Tax Act

Description	Taxable Value	Integrated Tax	Central Tax	State/UT Tax	CGST Tax
1	2	3	4	5	6
(i) Taxable supplies on which electronic commerce operator pays tax under Sub-section (5) of Section 9. (To be furnished by the electronic commerce operator)	0	0	0	0	0
(ii) Taxable supplies made by the registered person through electronic commerce operator, on which electronic commerce operator is required to pay tax under Sub-section (5) of Section 9. (To be furnished by the registered person making supplies through electronic commerce operator)	₹0.00				

3.2 Of the supplies shown in 3.1 (a) above, details of inter-State supplies made to unregistered persons, composition taxable persons and UIN holders

Particulars	Place Of Supply	Taxable Value	Integrated Tax
1	2	3	4
Supplies made to Unregistered Persons			
Supplies made to Composition Taxable Persons			
Supplies made to UIN holders			
We are not tracking supplies made to UIN holders			

4. Eligible ITC

Details	Integrated Tax	Central Tax	State/UT Tax	CGST Tax
1	2	3	4	5
(A) ITC Available (whether in full or part)				
(I) Import of Goods	₹0.00			₹0.00
(II) Import of Services	₹0.00	₹0.00		₹0.00
(B) Inward supplies liable to reverse charge (other than I & II above)	₹0.00	₹0.00	₹0.00	₹0.00
(C) Inward supplies from (B)		We do not support in Zoho Books		
(D) All other ITC	₹0.00	₹0,000.00	₹0,000.00	₹0.00

5. Values of exempt, nil-rated and non-GST inward supplies

Nature of Supply	Inter-State Supplies	Intra-State Supplies
1	2	3
Composition Scheme, Exempted, Nil Rated	₹0.00	₹0,000.00
Non-GST supply	₹0.00	₹0.00

AR Aging Summary



EduConnect Learning Center
A/R Aging Summary
As of 10/04/2023

Customer Name	Current	1 - 15 Days	16 - 30 Days	31 - 45 Days	> 45 Days	Total	Total (FCY)
Growthmore Careers	0.00	2,95,000.00	0.00	0.00	0.00	2,95,000.00	2,95,000.00
TOTAL	0.00	2,95,000.00	0.00	0.00	0.00	2,95,000.00	



AP Aging Summary

EduConnect Learning Center							
A/P Aging Summary							
As of 24/04/2023							
Vendor Name	Current	1 - 15 Days	16 - 30 Days	31 - 45 Days	> 45 Days	Total	FCY
Mega Stationary Mart	¥11,800.00	¥0.00	¥0.00	¥0.00	¥0.00	¥11,800.00	¥11,800.00
Total	¥11,800.00	¥0.00	¥0.00	¥0.00	¥0.00	¥11,800.00	

Advantage of learning Centre

Learning centers offer several advantages that contribute to effective and personalized learning experiences. Here are some key advantages of learning centers:

Individualized Learning: Learning centers can tailor their resources and support to the specific needs and pace of each learner, allowing for personalized learning plans.

Flexibility: They often provide flexible schedules and access to materials, accommodating a variety of learning styles and preferences.

Resource Abundance: Learning centers typically have a wide range of educational materials, from books to digital resources, fostering a rich learning environment.

Diverse Learning Opportunities: Learners can access a diverse range of courses, workshops, and resources, enabling them to explore different subjects and skills.

Academic Support: Many learning centers offer tutoring, mentoring, and academic support, assisting learners in achieving their educational goals.

Community and Collaboration: Learning centers can foster a sense of community and encourage collaboration among learners, enhancing the learning experience.

Accessibility: They aim to make education accessible to a broad audience, including individuals with varying abilities and needs.

Skill Development: Learning centers often focus on developing specific skills, helping learners acquire practical and job-related abilities.

Progress Monitoring: They may have mechanisms for tracking and assessing learner progress, allowing for continuous improvement.

Enhanced Motivation: Personalized attention and engaging resources can boost learners' motivation and enthusiasm for learning.

Lifelong Learning: Learning centers support ongoing education, making it possible for individuals to continue learning throughout their lives.

Professional Development: Many learning centers offer opportunities for professionals to enhance their skills and advance their careers.

Cultivation of Critical Thinking: They promote critical thinking and problem-solving skills by encouraging hands-on learning and exploration.

Cultural Enrichment: Learning centers often offer resources related to culture, history, and art, enriching learners' understanding of the world.

Career Advancement: For adults, learning centers can be a pathway to career advancement by providing relevant training and certifications.

Specialized Expertise: Some learning centers focus on specific fields or industries, providing access to specialized knowledge and expertise.

Innovation and Creativity: Learning centers may encourage innovation and creativity by offering opportunities for project-based learning.

Community Engagement: They can foster connections between learners and the local community by partnering with local businesses and organizations.

Preparation for Higher Education: Learning centers can prepare students for further education by providing foundational knowledge and skills.

Life Skills: They can teach essential life skills, such as financial literacy, time management, and communication.

→ In summary, learning centers offer a wide range of advantages that support and enhance the learning process for individuals of all ages. These advantages include personalized learning, diverse resources, academic support, community, skill development, and much more, making them valuable educational assets.

Disadvantage

While learning centers offer many advantages, they can also have some disadvantages and limitations. Here are some common disadvantages of learning centers:

Limited Access: Not everyone may have easy access to a learning center due to geographical constraints, transportation issues, or financial barriers.

Resource Limitations: Learning centers may have limited resources, especially in terms of specialized equipment, materials, or staff.

Inconsistent Quality: The quality of education and support provided at learning centers can vary widely depending on the center's funding, staff expertise, and organization.

Overcrowding: In some cases, popular learning centers can become overcrowded, making it challenging to provide personalized attention to each learner.

Cost: Even though some learning centers are free, others may require payment, which can be a barrier for those with financial constraints.

Limited Scope: Some learning centers may have a narrow focus, making them unsuitable for individuals seeking a more comprehensive or diverse education.

Dependency on Staff: The effectiveness of a learning center can depend on the skills and dedication of the staff, and turnover can affect consistency.

Lack of Real-World Experience: While learning centers can provide valuable knowledge, they may not always offer opportunities for practical, real-world experience.

Rigid Structure: Some learning centers may have a rigid curriculum or structure that doesn't allow for flexibility or adaptation to individual learning styles.

Inefficiency for Some Learners: For self-directed learners or those who thrive in more independent settings, the structured nature of learning centers may be less effective.

Limited Focus on Soft Skills: Some learning centers may emphasize academic or technical skills but may not provide sufficient attention to critical soft skills, like communication or problem-solving.

Transportation and Scheduling Challenges: Learning centers may not align with the schedules and transportation options of all potential learners.

Lack of Technology Integration: In the digital age, some learning centers may not effectively integrate technology or online resources, potentially limiting access and relevance.

Safety Concerns: In physical learning centers, safety and security issues may arise, especially for younger learners.

Cultural and Language Barriers: Learning centers may not always address the diverse cultural and linguistic needs of the community they serve.

External Distractions: Learning centers may not always provide an environment free from external distractions, making focused learning more challenging.

Waiting Lists: Some high-demand learning centers may have waiting lists, causing delays for learners seeking assistance.

- It's important to note that the specific disadvantages of learning centers can vary greatly depending on the center's nature, its resources, and the needs and goals of the learners. Addressing these disadvantages often requires careful planning, resource allocation, and a commitment to providing accessible, quality education.

APPLICATION

Access Education Center.

Centre of Excellence.

Learner in.

CONCLUSION

Me and my team members have completed all the activities in the respective manner.

FUTURE SCOPE

Personalized Learning.

Skill Development.

Emerging Technologies.

Therefore the future scope of Edu Connect Learning Centre is relatively very high.