

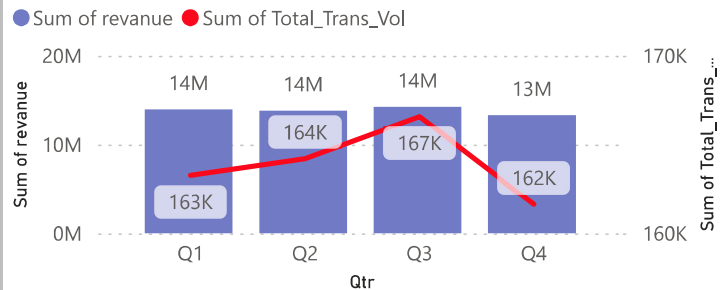
# Credit Card Transaction Report

Week\_Start\_Date  
All

Silver Blue Gold Platinum

Q4 Q3 Q2 Q1

### Total transaction per 3 month



Card_Category	Sum of revenue	Sum of Total_Trans_Amt	Sum of Interest_Earned
Platinum	1135608	953314	1,61,629.05
Gold	2454072	2024078	3,73,784.16
Silver	5586332	4586746	8,12,081.28
Blue	46139398	36957875	64,95,887.74
Total	55315410	44522013	78,43,382.23

Total Revenue

55M

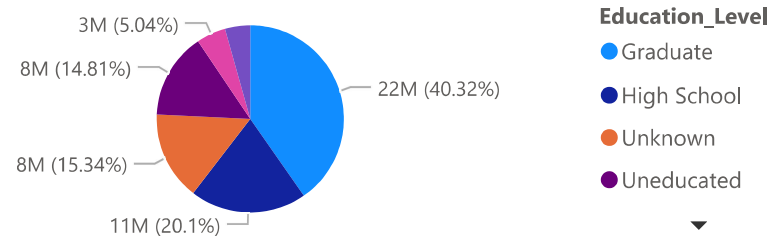
Total Transactions

45M

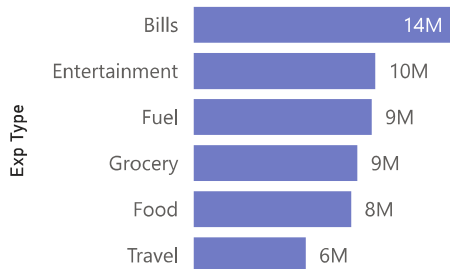
Transaction volume

656K

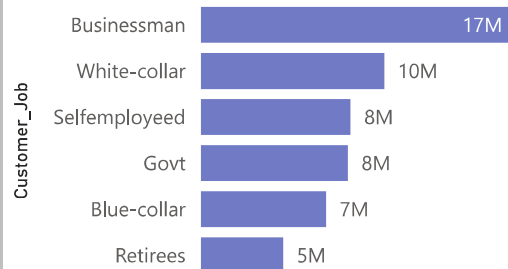
### Revenue by Education\_Level



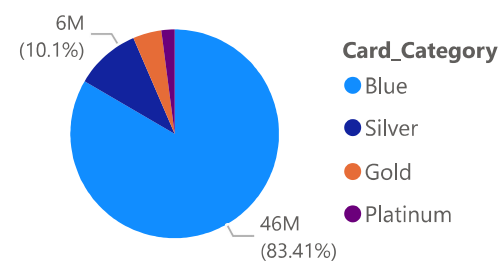
### Revenue by Exp Type



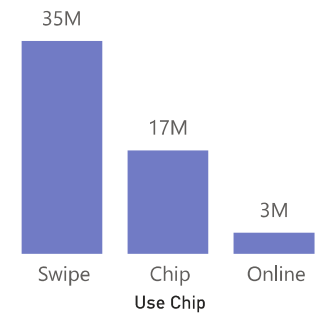
### Revenue by Customer\_Job



### Revenue by Card\_Category



### Transaction Type



Week\_Start\_Date

All

# Credit Card Customer Report

F

M

Silver

Blue

Gold

Platinum

Q4

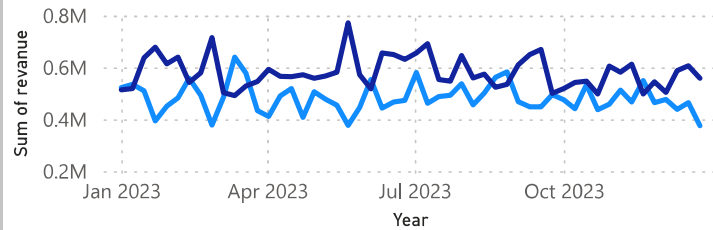
Q3

Q2

Q1

Sum of revenue by Year, Month, Day and Gender

Gender ● F ● M



Card_Category	Sum of revenue	Sum of Total_Trans_Amt	Sum of Interest_Earned
Platinum	1135608	953314	1,61,629.05
Gold	2454072	2024078	3,73,784.16
Silver	5586332	4586746	8,12,081.28
Blue	46139398	36957875	64,95,887.74
Total	55315410	44522013	78,43,382.23

Total Revenue

55M

Total Transactions

45M

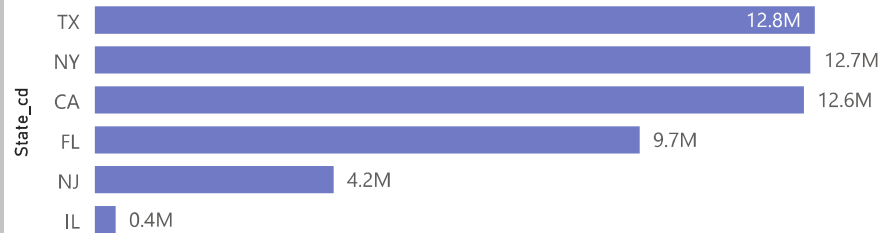
Transaction volume

656K

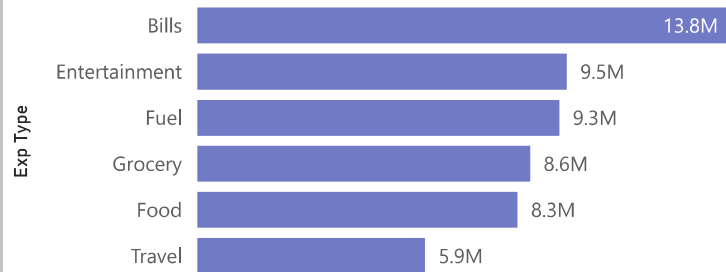
Income

576M

Revenue by State



Revenue by Exp Type



Sum of revenue by Customer\_Job

