

Investment Dashboard

No. of Male

25

No. of Female

15

Average_Age

28

Monitoring_Time

All


Mutual_Funds by gender



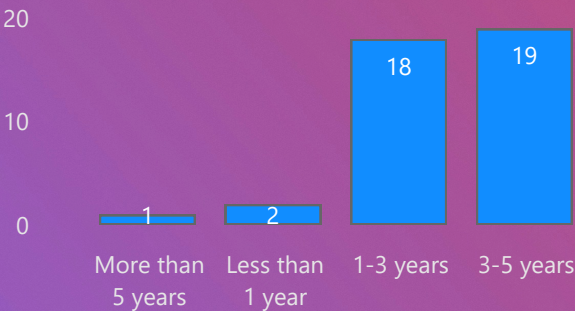
Government_Bonds by gender



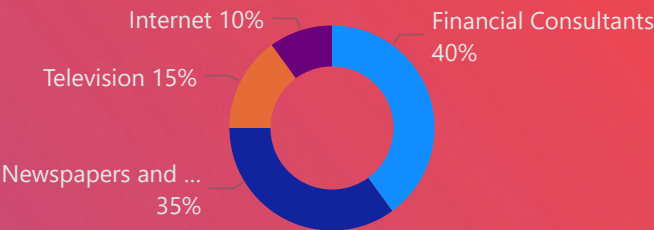
Equity by gender



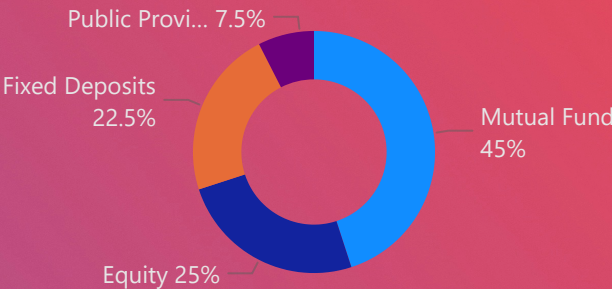
Investment_Avenues by Duration



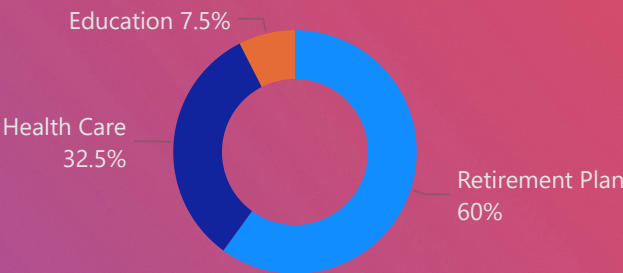
Investment_Avenues by Source



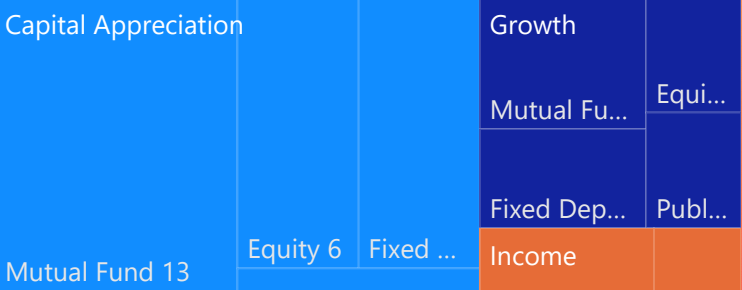
% of Investment



% of Saving Objectives



Objective and Avenue



Male

25

Female

15

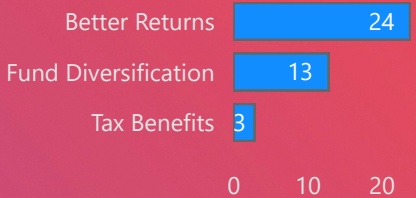
Investment_Avenues by Reason_Equity



Investment_Avenues by Reason_Bonds



Investment_Avenues by Reason_Mutual



Investment_Avenues by Reason_FD

