

Super Store Sales Dashboard

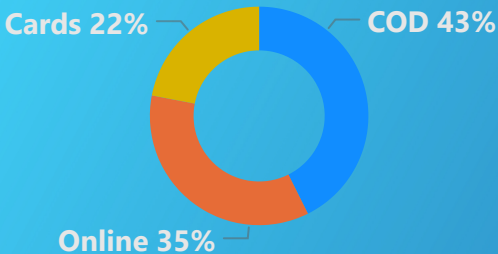
Central

East

South

West

Sales by Payment Mode



Orders

22.3K

Sales

1.6M

Profit

175.3K

Ship Days

3.9

Sales by Month

Year ● 2019 ● 2020

200K

100K

0K

January February March April May June July August September October November December

Sum of Sales by Ship Mode

Standard... 0.91M

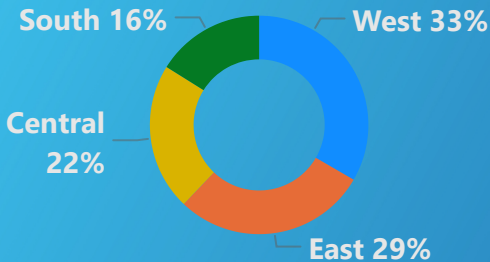
Second C... 0.31M

First Class 0.24M

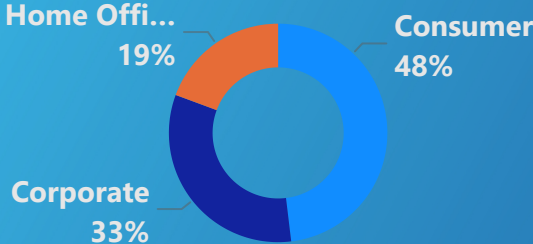
Same Day 0.10M

0.0M 0.5M 1.0M

Sales by Region



Sales by Segment



Profit by Month

Year ● 2019 ● 2020

20K

10K

0K

January February March April May June July August September October November December

Sales by Category

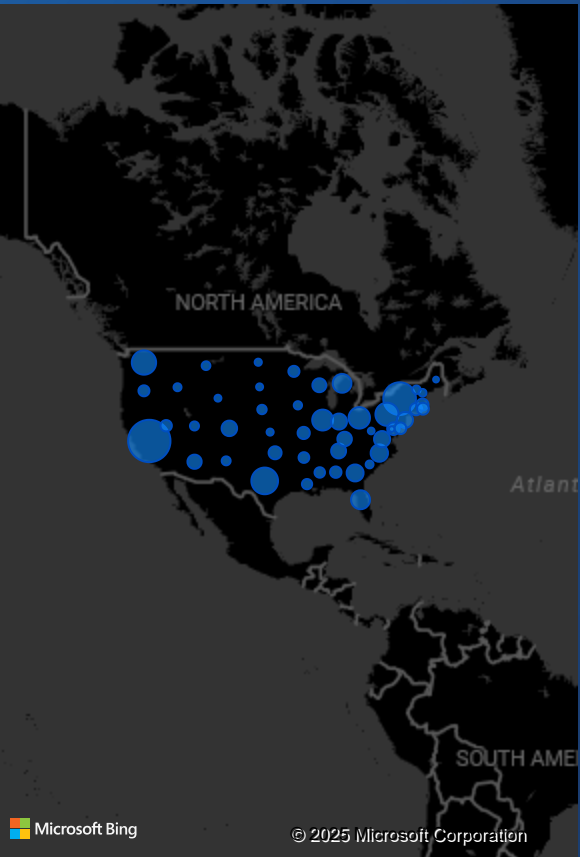
Office Su... 0.64M

Technolo... 0.47M

Furniture 0.45M

0.0M 0.5M

Sales and Profit by State



Sales by Sub-Category

Phones 0.20M

Chairs 0.18M

Binders 0.17M

Storage 0.15M

0.0M 0.1M 0.2M

Sum of Sales by Year, Quarter, Month and Day



Sales by Order Date with Forecasting

