

Internship Project

Page for submitting the student's record

Add Student Record

Welcome

Please fill all the form correctly.

*Note-Image file extension must be in jpg,png or jpeg only.

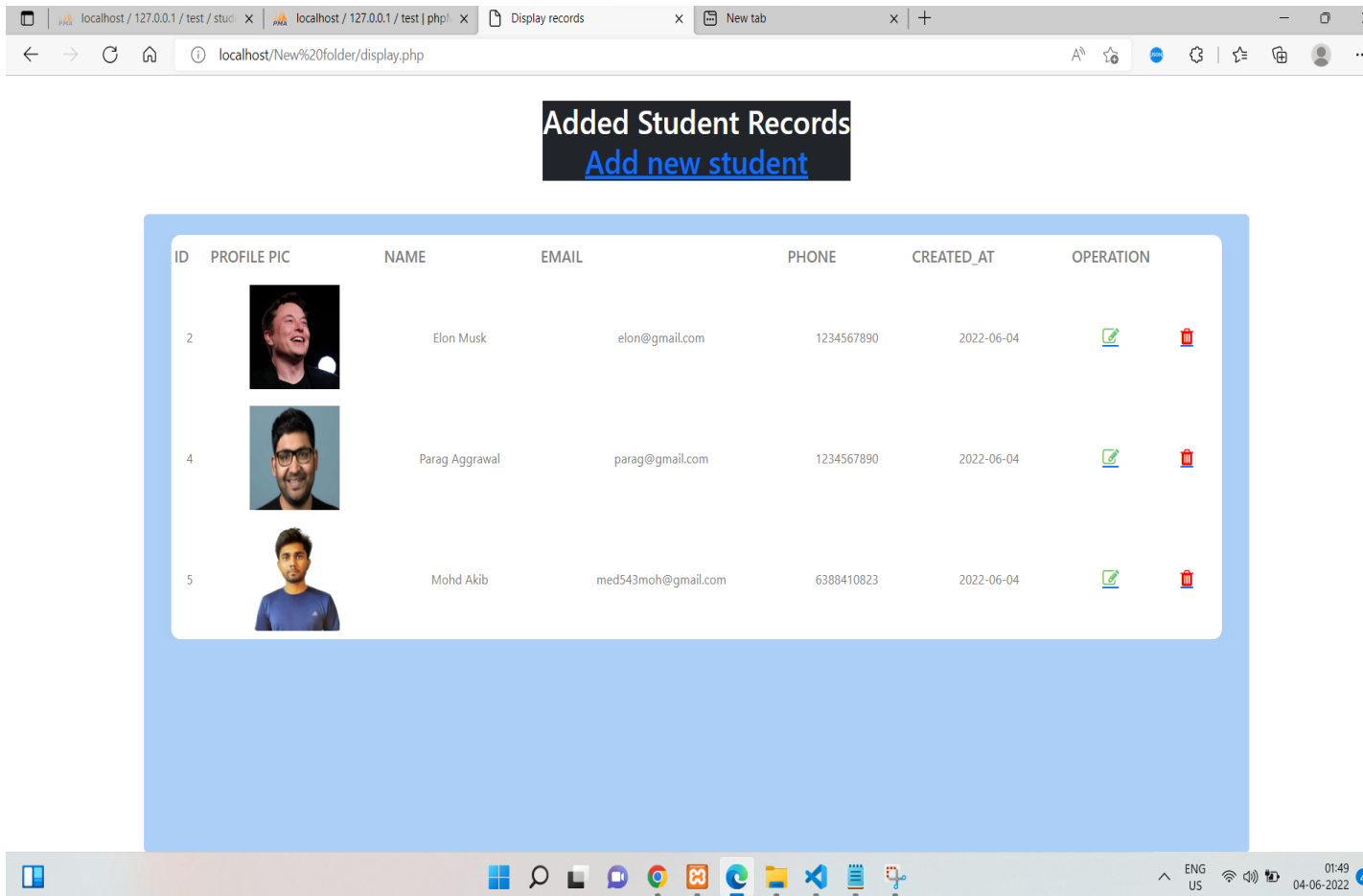
[Check Added student record](#)

Fill student's record










No file chosen



After filling the form the record will be saved to the database which will be fetched and will be shown in this format in display.php:



Added Student Records
[Add new student](#)

ID	PROFILE PIC	NAME	EMAIL	PHONE	CREATED_AT	OPERATION
2		Elon Musk	elon@gmail.com	1234567890	2022-06-04	 
4		Parag Aggrawal	parag@gmail.com	1234567890	2022-06-04	 
5		Mohd Akib	med543moh@gmail.com	6388410823	2022-06-04	 

Here from the the above page the user can click the icons to either delete or edit the data.If user clicks the delete icon then record will be deleted from both the front and from back-end. If the user clicks on the edit icon then the user will be directed to this page with already previously filled data.

localhost / 127.0.0.1 / test / studi × localhost / 127.0.0.1 / test | php| × Edit Record × New tab × +

localhost/New%20folder/edit.php?id=4

Edit Student Record System

Welcome

please Edit form correctly and carefully. *Note-Image file extension must be in jpg,png or jpeg only.

[Check Added student record](#)

Edit student's record

Windows taskbar: 01:54 04-06-2022