

BANK LOAN REPORT | SUMMARY



Summary

Overview

Details

Purpose

All

Grade

All

State

All

Total Loan Applications

38.6K

MTD 4.3K MoM 6.9%

Total Funded Amount

\$435.8M

MTD \$54.0M MoM 13.0%

Total Amount Received

\$473.1M

MTD \$58.1M MoM 15.8%

Avg. Interest Rate

12.0%

MTD 12.4% MoM 3.5%

Avg. DTI

13.3%

MTD 13.7% MoM 2.7%

GOOD LOAN ISSUED

86.2%

Good Loan Applications
33.2K

Good Loan Funded Amount
\$370.2M

Good Loan Received Amount
43578.6M%

BAD LOAN ISSUED

13.8%

Bad Loan Applications
5.3K

Bad Loan Funded Amount
\$65.5M

Bad Loan Received Amount
3728.5M%

LOAN STATUS							
loan_status	Total Loan Applications	Total Funded Amount	Total Amount Recived	MTD Funded Amount	MTD Total Amount Recived	Average Interest Rate	Avg DTI
Fully Paid	32145	\$351,358,350	\$411,586,256	\$41,302,025	\$47,815,851	11.64%	13.17%
Charged Off	5333	\$65,532,225	\$37,284,763	\$8,732,775	\$5,324,211	13.88%	14.00%
Current	1098	\$18,866,500	\$24,199,914	\$3,946,625	\$4,934,318	15.10%	14.72%
Grand Total	38576	\$435,757,075	\$473,070,933	\$53,981,425	\$58,074,380	12.05%	13.33%

BANK LOAN REPORT | Overview



Total Loan Applications

38.6K

MTD

4.3K

MoM

6.9%

Total Funded Amount

\$435.8M

MTD

\$54.0M

MoM

13.0%

Total Amount Received

\$473.1M

MTD

\$58.1M

MoM

15.8%

Avg. Interest Rate

12.0%

MTD

12.4%

MoM

3.5%

Avg. DTI

13.3%

MTD

13.7%

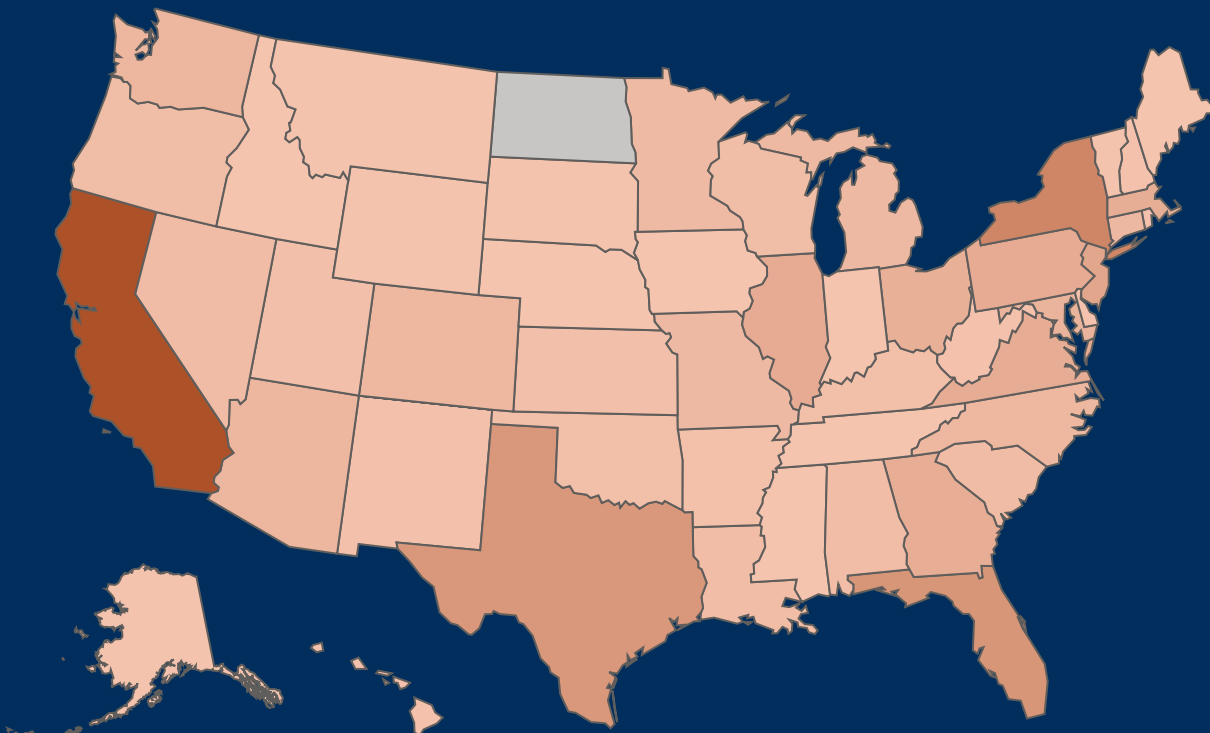
MoM

2.7%

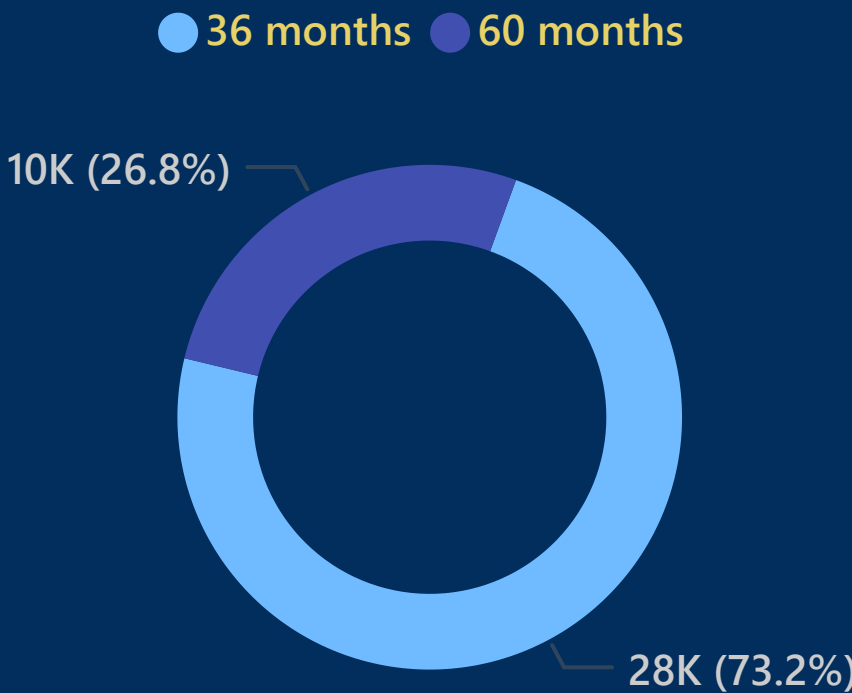
Total Loan Applications by Month



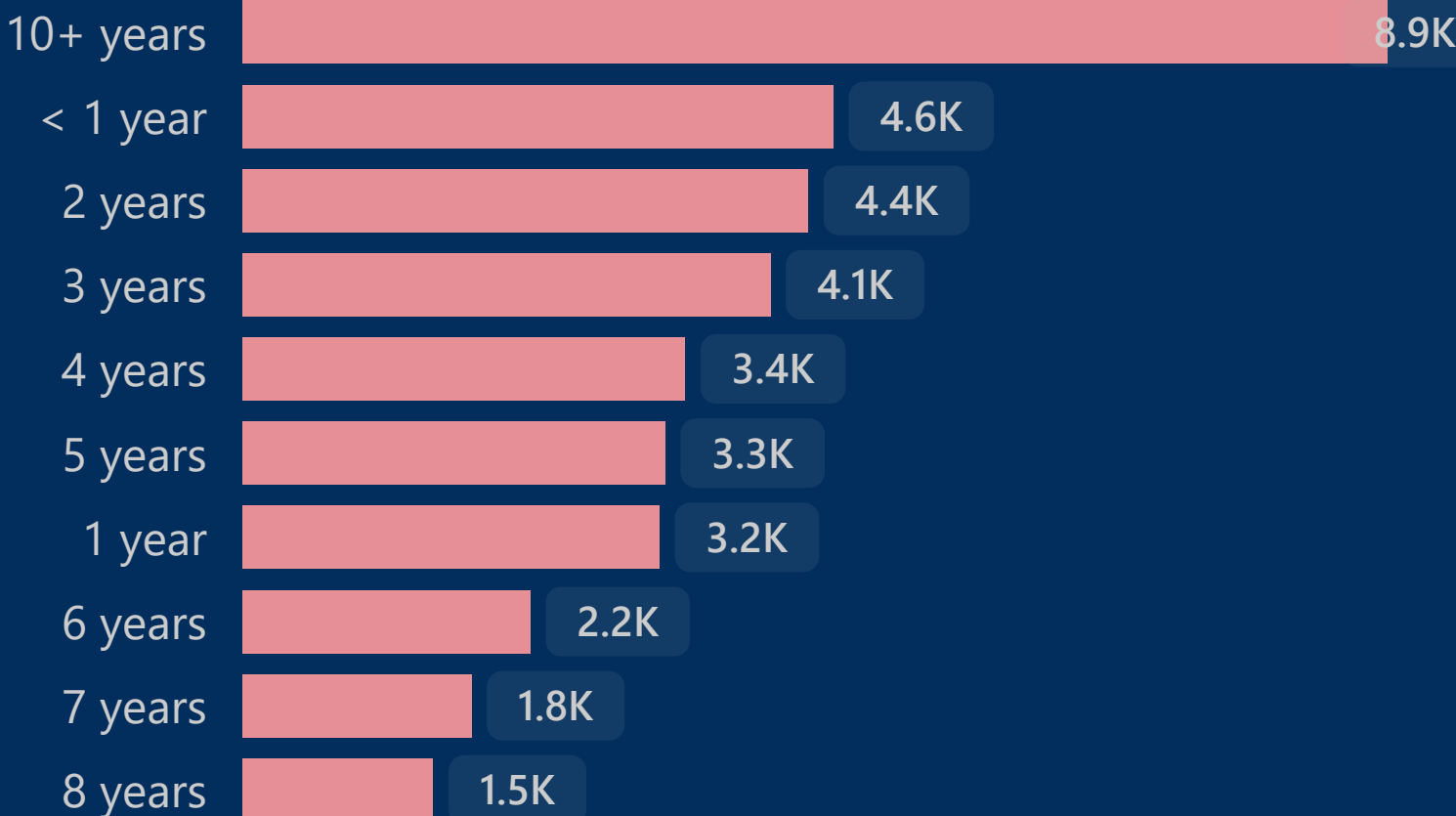
Total Loan Applications by State



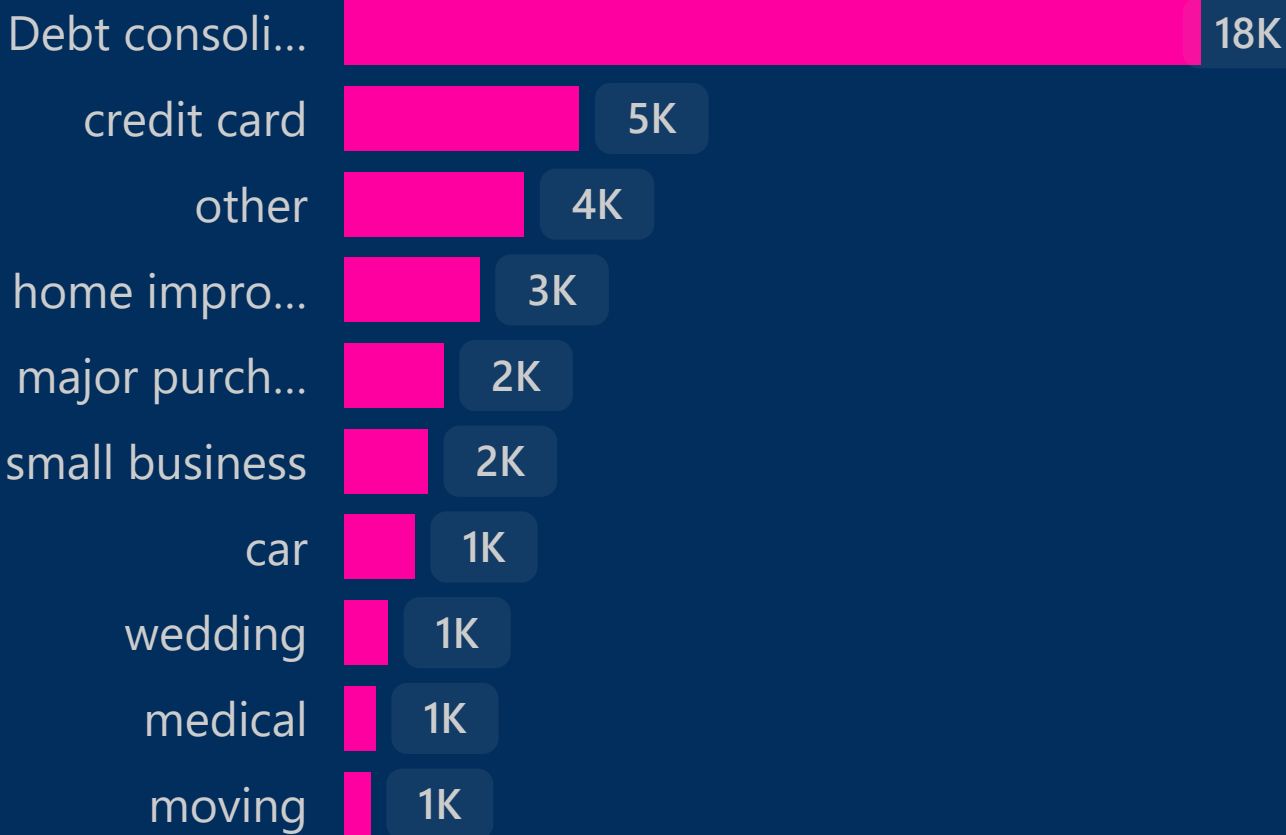
Total Loan Applications by Term



Total Loan Applications by Employee Length



Total Loan Applications by Purpose



Total Loan Applications by Home Ownership



Summary

Overview

Details

Select Measure

Total Loan Applicati...

Good V Bad Loan

All

Grade

All

State

All

BANK LOAN REPORT | Details



Total Loan Applications

38.6K

MTD

4.3K

MoM

6.9%

Total Funded Amount

\$435.8M

MTD

\$54.0M

MoM

13.0%

Total Amount Received

\$473.1M

MTD

\$58.1M

MoM

15.8%

Avg. Interest Rate

12.0%

MTD

12.4%

MoM

3.5%

Avg. DTI

13.3%

MTD

13.7%

MoM

2.7%

Summary

Overview

Details

Good V Bad Loan

All



Grade

All



State



All



id	Purpose	Home Ownership	Grade	Sub Grade	Issue Date	Funded Amount	Int Rate	Installment	Amount Recived
59006	credit card	MORTGAGE	C	C5	Thursday, September 09, 2021	\$3,000	0.14	102.92	\$3,705
61390	credit card	MORTGAGE	A	A5	Wednesday, February 10, 2021	\$4,000	0.08	125.13	\$4,452
65426	car	MORTGAGE	B	B1	Monday, August 09, 2021	\$4,000	0.11	131.22	\$2,755
65640	home improvement	MORTGAGE	C	C2	Saturday, May 08, 2021	\$5,000	0.11	87.19	\$3,154
66749	Debt consolidation	MORTGAGE	C	C4	Wednesday, December 08, 2021	\$10,625	0.13	360.43	\$12,975
66964	Debt consolidation	MORTGAGE	D	D3	Tuesday, June 08, 2021	\$7,500	0.13	253.58	\$9,129
67503	Debt consolidation	MORTGAGE	A	A4	Saturday, October 09, 2021	\$10,000	0.09	316.11	\$11,280
68163	small business	MORTGAGE	A	A3	Wednesday, February 10, 2021	\$3,000	0.07	92.82	\$3,342
68817	major purchase	MORTGAGE	C	C1	Monday, March 08, 2021	\$10,000	0.11	327.53	\$11,709
69001	credit card	MORTGAGE	A	A5	Thursday, September 09, 2021	\$15,000	0.09	476.58	\$17,136
69124	Debt consolidation	MORTGAGE	B	B4	Monday, March 08, 2021	\$18,000	0.10	584.12	\$21,028
69251	other	MORTGAGE	A	A3	Saturday, May 08, 2021	\$6,000	0.08	188.02	\$6,784
76597	other	MORTGAGE	B	B2	Wednesday, July 07, 2021	\$5,000	0.09	159.03	\$5,725
84918	other	MORTGAGE	A	A2	Tuesday, September 07, 2021	\$5,000	0.07	155.38	\$5,200
90376	other	MORTGAGE	A	A2	Wednesday, July 07, 2021	\$5,000	0.07	155.38	\$5,174
90395	Debt consolidation	MORTGAGE	A	A4	Wednesday, July 07, 2021	\$5,000	0.08	156.84	\$5,272
90966	home improvement	MORTGAGE	A	A2	Wednesday, July 07, 2021	\$5,000	0.07	155.38	\$5,174
92187	home improvement	MORTGAGE	A	A4	Wednesday, July 07, 2021	\$2,500	0.08	78.42	\$2,823
92402	credit card	MORTGAGE	B	B1	Wednesday, July 07, 2021	\$5,000	0.09	158.30	\$5,699