



Overall

Vehicle Type

₹ Revenue

Cancellation

Ratings

Date

01-07-2024

31-07-2024

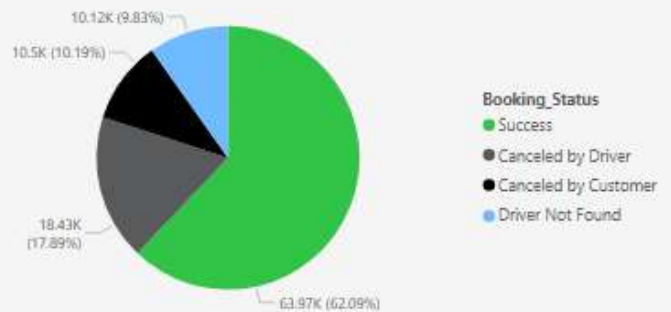
Total Bookings

103024

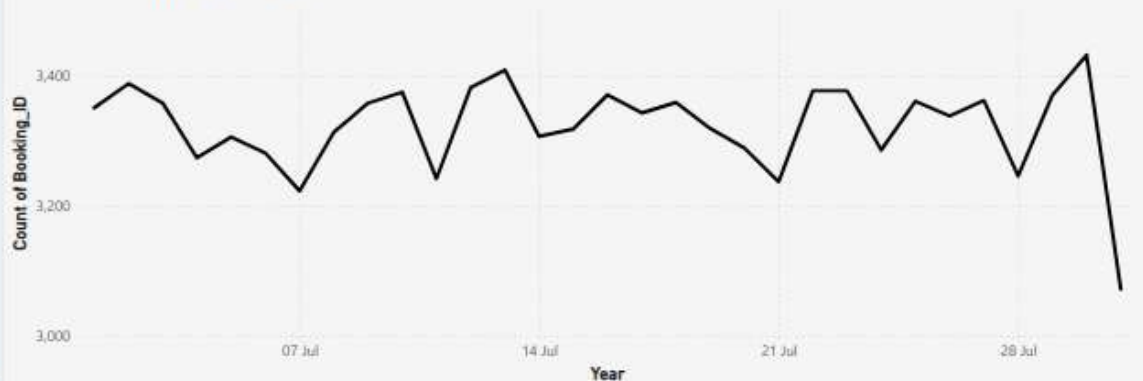
Booking Value

35M

Booking Status Breakdown



Ride Volume Over Time





Overall

Vehicle Type

Revenue

Cancellation

Ratings

01-07-2024

31-07-2024

Vehicle Type	Total Booking Value	Success Booking Value	Avg. Distance Travelled	Total Distance Travelled
 Prime Sedan	35.08M	5.22M	25.01	234.54K
 Prime SUV	4.88M	4.88M	24.88	223.85K
 Prime Plus	5.02M	5.02M	25.03	227.19K
 Mini	4.89M	4.89M	24.98	225.70K
 Auto	5.05M	5.05M	10.04	92.04K
 Bike	4.97M	4.97M	24.93	227.75K
 E-Bike	5.05M	4.97M	24.93	227.75K



Overall



Vehicle
Type



Revenue



Cancellati
on



Ratings

Revenue by Payment Method



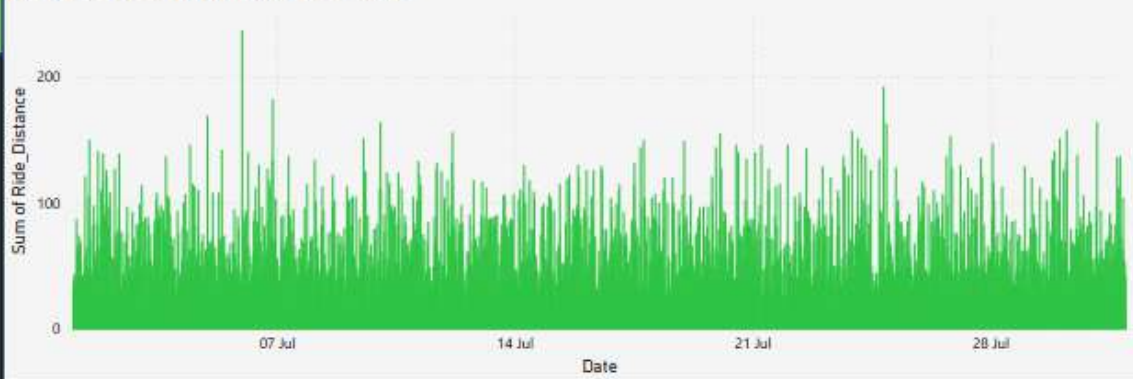
Date

01-07-2024

31-07-2024

Sum of Booking_Value	Customer_ID
6281	CD308763
6110	CD353074
6177	CD734557
8025	CD785112
32612	

Ride Distance Distribution Per Day





Overall



Vehicle
Type



Revenue



Cancellati
on



Ratings

Date

01-07-2024

31-07-2024

Total Bookings

103024

Success Bookings

63967

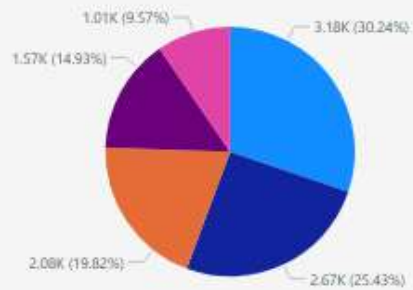
Canceled Bookings

92900

Cancellation Rate

28.08

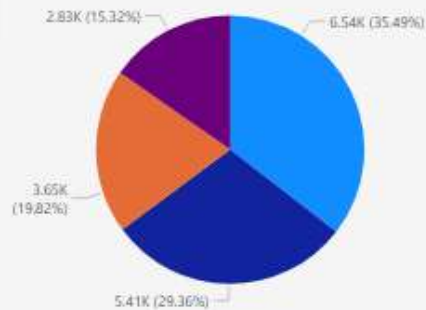
Cancelled Rides Reasons (Customer)



Cancelled_Rides_by_Custo...

- Driver is not moving to...
- Driver asked to cancel
- Change of plans
- AC is Not working
- Wrong Address

cancelled Rides Reasons(Drivers)



Cancelled_Rides_by_Driver

- Personal & Car related i...
- Customer related issue
- Customer was coughing...
- More than permitted pe...



Overall



Vehicle
Type



Revenue



Cancellation



Ratings

Driver Rating

Prime Sedan	Prime SUV	Prime Plus	Mini	Auto	Bike	E-Bike
3.99	4.01	4.00	3.99	4.00	3.98	4.01

Customer Rating

Prime Sedan	Prime SUV	Prime Plus	Mini	Auto	Bike	E-Bike
4.00	4.00	4.01	4.00	4.00	3.99	3.99