

Food and Beverage Sales Analysis

ProductCategory

Drink

Food

\$17.91M

Revenue

\$340.7

ATP

53K

Order

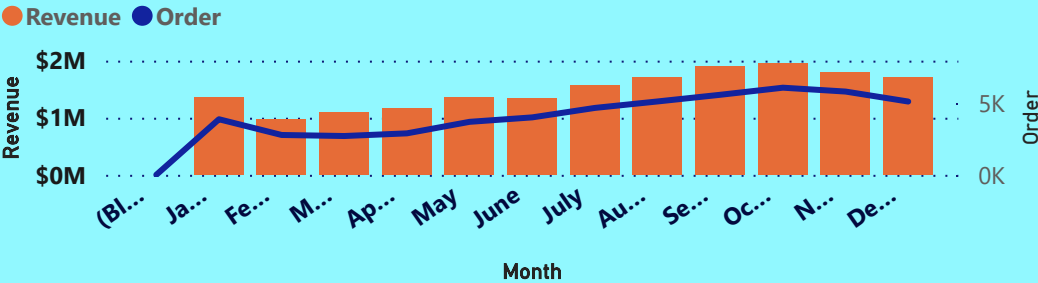
Channel

Distr...

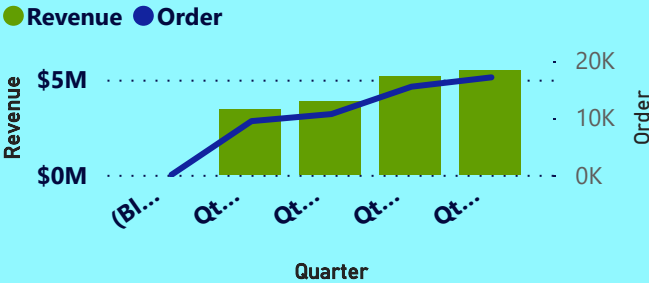
Online

Retail

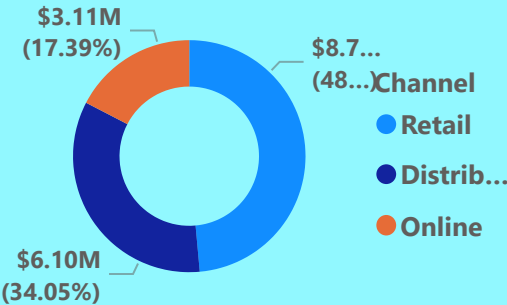
Revenue and Order by Month



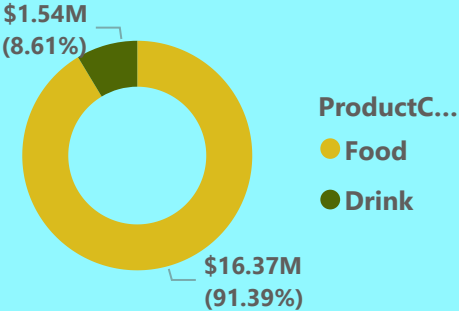
Revenue and Order by Quarter




Revenue by Channel



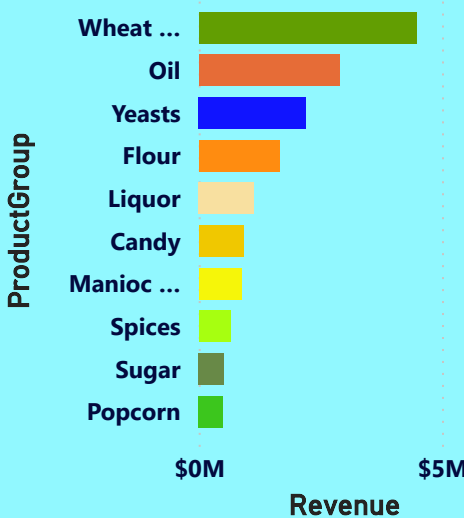
Revenue by ProductCategory




Order by TOP 3 Salesperson



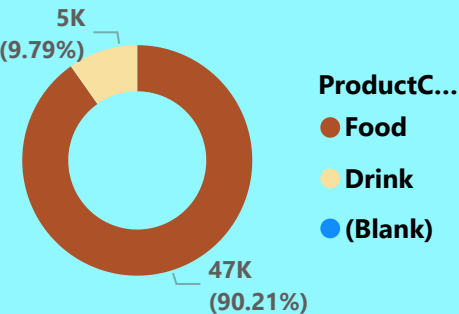
Revenue by ProductGroup



Revenue by TOP 3 Salesperson



Order by ProductCategory



Quarter

Qtr 1

Qtr 2

Qtr 3

Qtr 4

Salesperson	Order	ATP	Revenue
Carla Ferreira	9570	\$491.9	\$47,07,402.55
Estevan Souza	1455	\$240.5	\$3,49,897.22
Felipe Goncalves	6285	\$266.7	\$16,76,337.10
Gustavo Barros	2497	\$266.0	\$6,64,172.30
Gustavo Gomes	6790	\$360.4	\$24,47,136.24
Isabella Sousa	1772	\$491.1	\$8,70,301.84
Julia Silva	2973	\$219.3	\$6,52,072.53
Julieta Gomes	99	\$263.2	\$26,053.51
Julio Lima	10022	\$329.4	\$33,01,482.32
Kaua Araujo	2429	\$338.2	\$8,21,424.61
Leonardo Cardoso	5901	\$272.4	\$16,07,711.70
Mateus Costa	2767	\$283.8	\$7,85,240.57
Total	52560	\$340.7	\$1,79,09,232.49