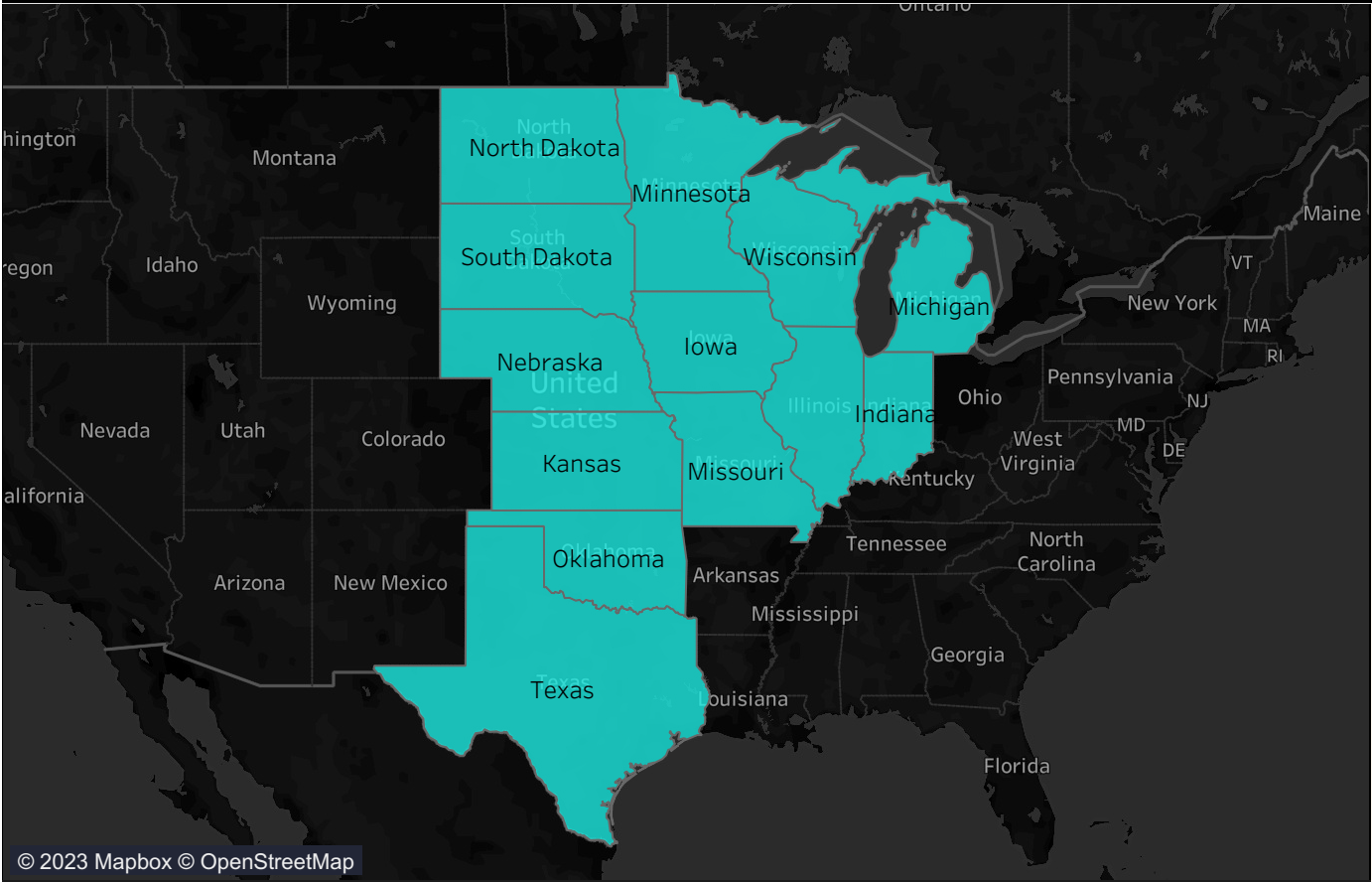
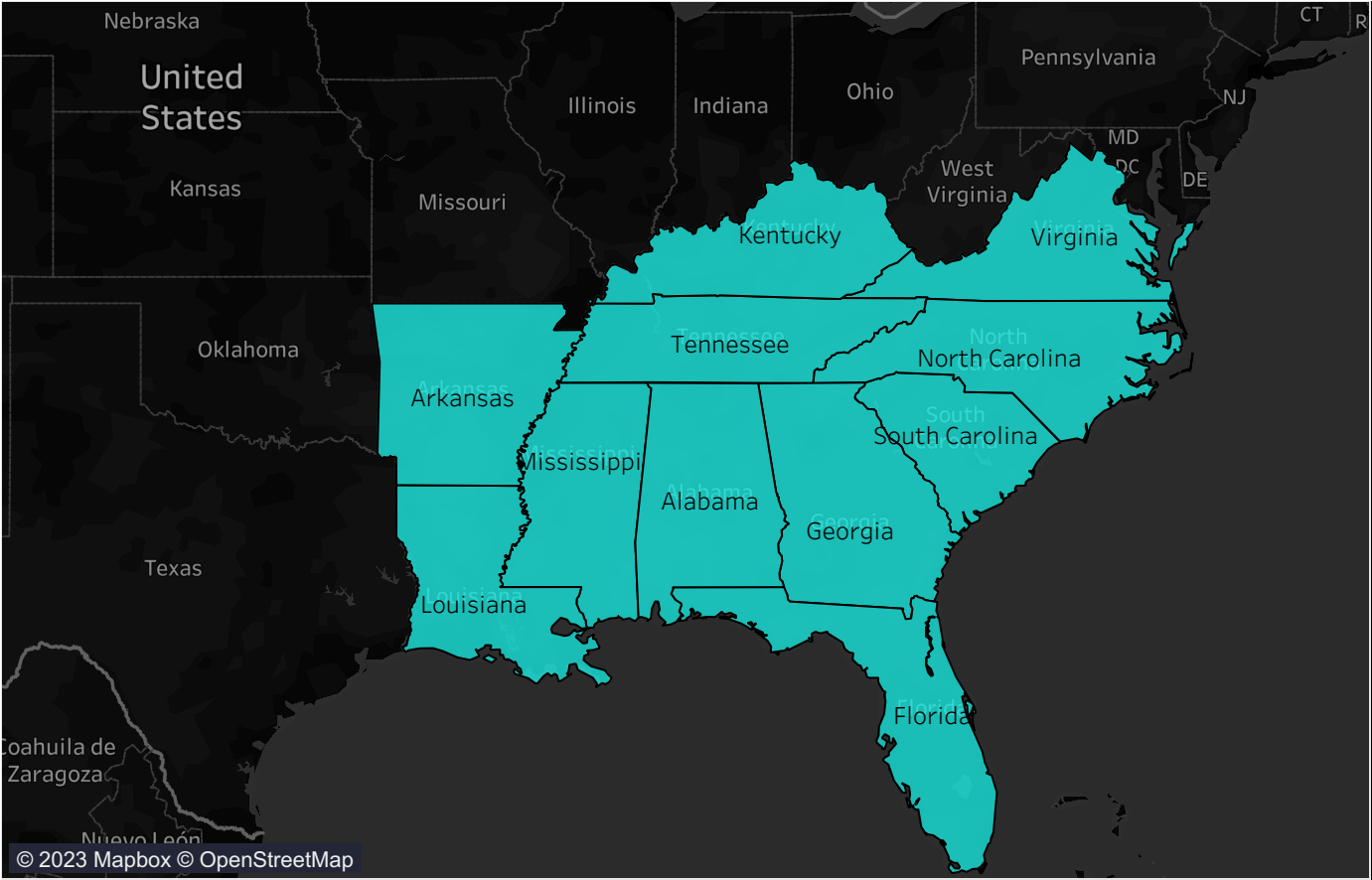


primary map



secondary map



primary kpi

First Order Date: 03/01/2014

Total Sales: \$501,240

Average sales per order:\$216

No of customers: 629

No of order : 1,175

No of products in sales :1,310

secondary kpi

First Order Date: 06/01/2014

Total Sales: \$391,722

Average sales per order:\$242

No of customers: 512

No of order : 822

No of products in sales :1,057


primary sub category

Sub-Catego..	Total sales	Minimum sales	Maximum sales
Accessories	33,956	2	1,929
Appliances	23,582	0	2,405
Art	5,765	1	210
Binders	56,923	1	9,893
Bookcases	24,157	68	2,396
Chairs	85,231	27	3,505
Copiers	37,260	320	17,500
Envelopes	4,637	2	605
Fasteners	778	2	58
Furnishings	15,254	2	1,336
Labels	2,451	2	492
Machines	26,797	84	8,160
Paper	17,492	4	629
Phones	72,403	6	2,736
Storage	45,930	9	1,555
Supplies	9,467	2	4,164
Tables	39,155	67	2,679


secondary sub category

Sub-Catego..	Total sales	Minimum sales	Maximum sales
Accessories	27,277	2	2,250
Appliances	19,525	5	2,105
Art	4,656	1	266
Binders	37,030	1	6,355
Bookcases	10,899	62	1,629
Chairs	45,176	34	2,804
Copiers	9,300	480	3,000
Envelopes	3,346	3	311
Fasteners	503	2	55
Furnishings	17,307	3	1,197
Labels	2,353	3	492
Machines	53,891	33	22,638
Paper	14,151	3	629
Phones	58,304	8	4,368
Storage	35,768	4	1,802
Supplies	8,319	3	4,164
Tables	43,916	80	4,298


primary bar map



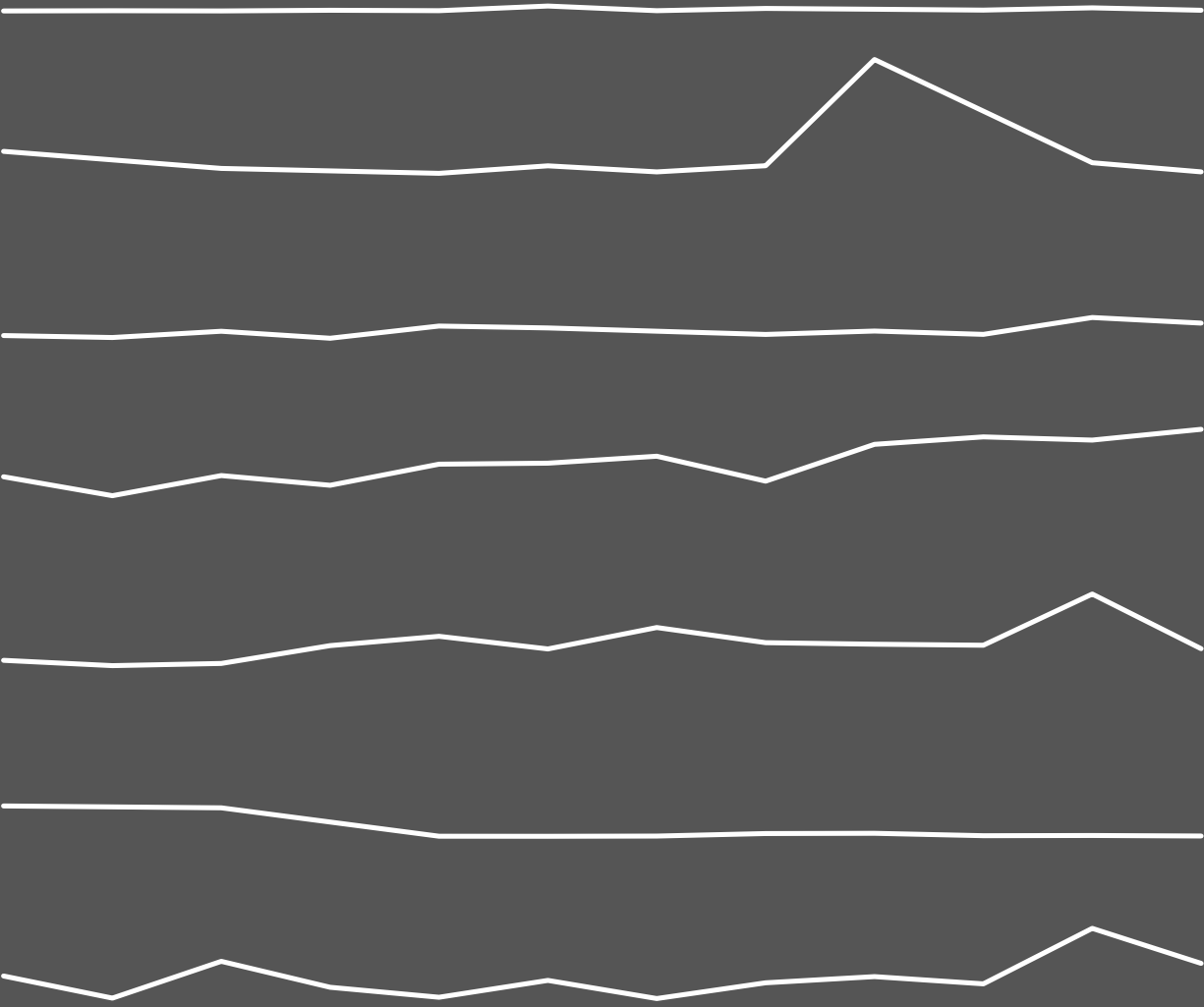
secondary bar map



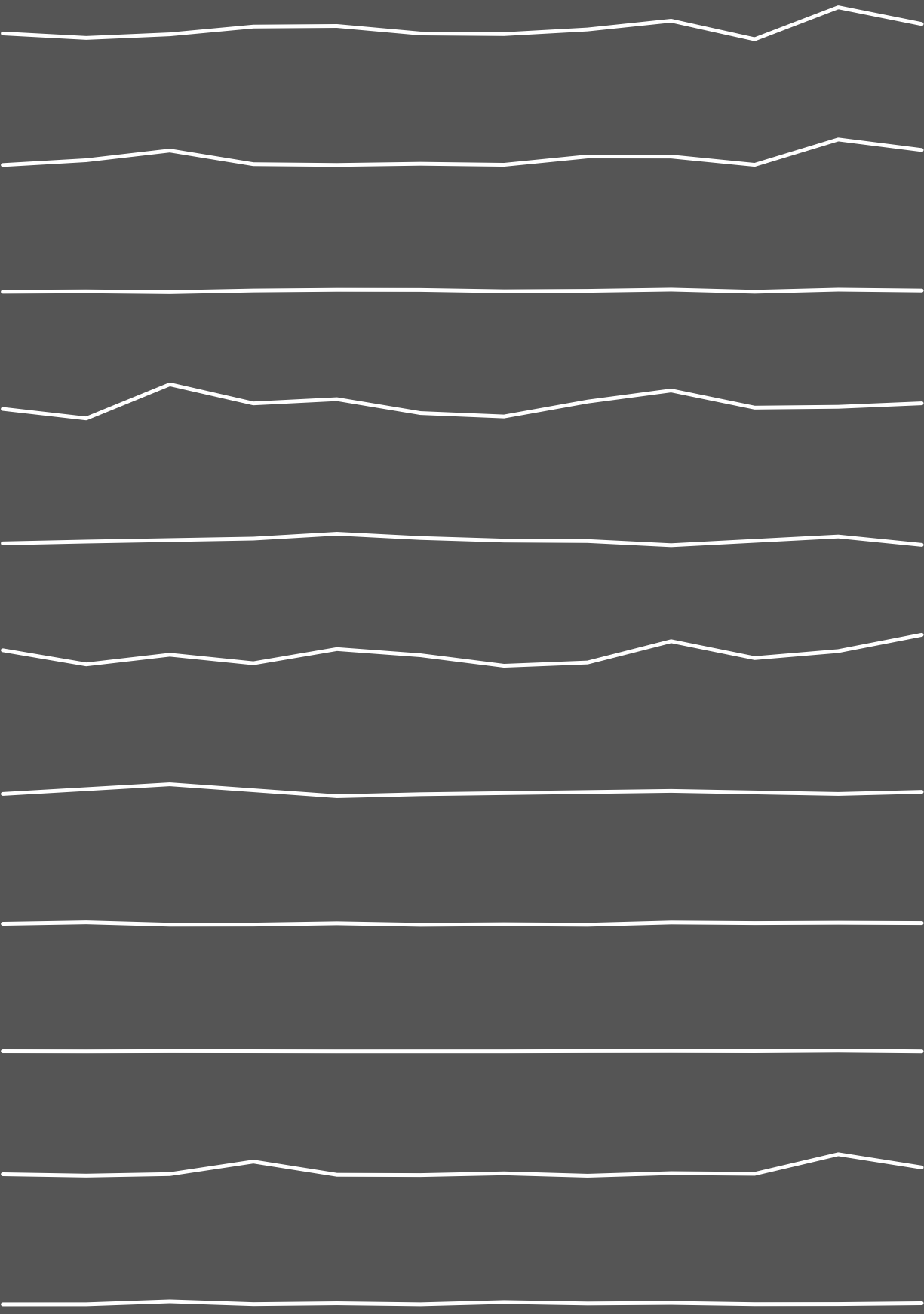
Line Graph




Line Graph



Line Graph



Line Graph



Sales Comparisons by Region

Central

First Order Date: 03/01/2014

Total Sales: \$501,240

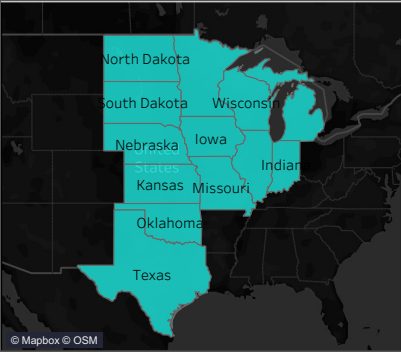
Average sales per order:\$216

No of customers: 629

No of order : 1,175

No of products in sales :1,310

primary region



South

First Order Date: 06/01/2014

Total Sales: \$391,722

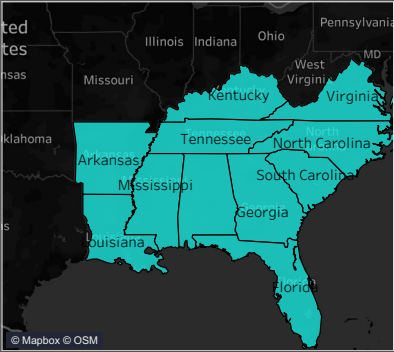
Average sales per order:\$242

No of customers: 512


No of order : 822

No of products in sales :1,057

Secondary Region



Sub-Catego..	Total sales	Minimum..	Maximu..
Accessories	33,956	2	1,929
Appliances	23,582	0	2,405
Art	5,765	1	210
Binders	56,923	1	9,893
Bookcases	24,157	68	2,396
Chairs	85,231	27	3,505
Copiers	37,260	320	17,500
Envelopes	4,637	2	605
Fasteners	778	2	58
Furnishings	15,254	2	1,336
Labels	2,451	2	492
Machines	26,797	84	8,160
Paper	17,492	4	629
Phones	72,403	6	2,736
Storage	45,930	9	1,555
Supplies	9,467	2	4,164
Tables	39,155	67	2,679



Sub-Catego..	Total s..	Minimu..	Maxim..
Accessories	27,277	2	2,250
Appliances	19,525	5	2,105
Art	4,656	1	266
Binders	37,030	1	6,355
Bookcases	10,899	62	1,629
Chairs	45,176	34	2,804
Copiers	9,300	480	3,000
Envelopes	3,346	3	311
Fasteners	503	2	55
Furnishings	17,307	3	1,197
Labels	2,353	3	492
Machines	53,891	33	22,638
Paper	14,151	3	629
Phones	58,304	8	4,368
Storage	35,768	4	1,802
Supplies	8,319	3	4,164
Tables	43,916	80	4,298

