

Credit Card Customer Report

Revenue

55M

Transaction
Amount

45M

Total Income

576M

CSS

3.19

Q4

796.68M

Q3

734.04M

Q2

715.38M

Q1

710.63M

Week_Start_Date

All

M

30M

F

25M

Silver

740.41M

Blue

738.99M

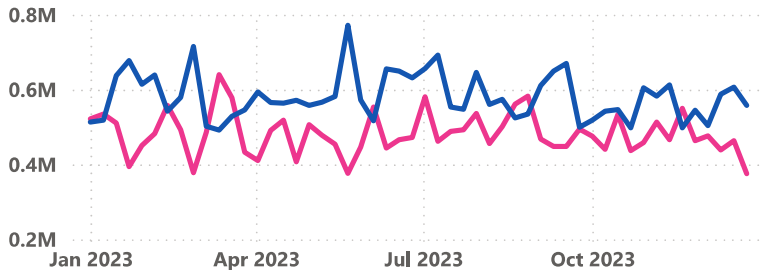
Gold

738.42M

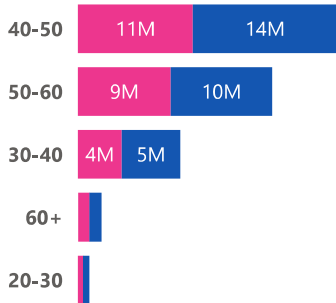
Platinum

729.88M

Revenue by week

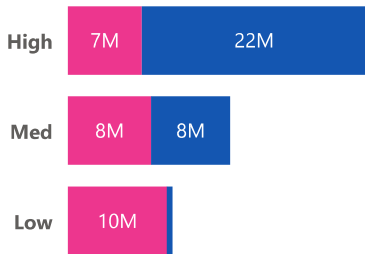


Revenue by Age Group

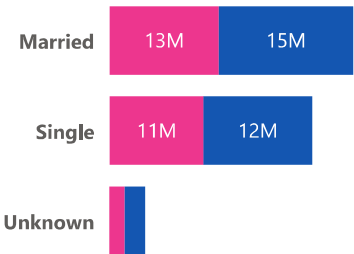


Customer_Job	Sum of Revenue	Sum of Income	Sum of Interest_Earned
Businessman	17387832	186959919	25,39,390.31
White-collar	10114656	103930055	14,41,073.93
Selfemployeed	8261758	75313288	11,19,741.81
Govt	8111701	88773989	11,60,016.37
Blue-collar	6904279	72262158	9,52,800.57
Retirees	4535184	48675030	6,30,359.24
Total	55315410	575914439	78,43,382.23

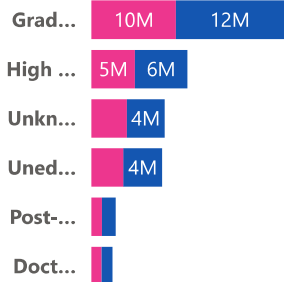
Revenue by Income Group



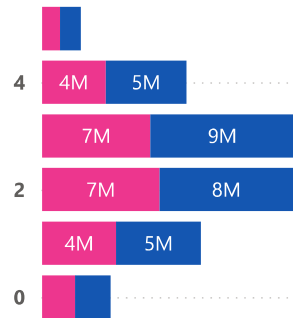
Revenue by Marital Status



Revenue by Education



Revenue by Dependant



Top 5 State

