

Credit Card Customer Report

Q4

Q3

Q2

Q1

Week_Start_Date

All

Revenue

57M

Total Interest

8M

Customer Staification

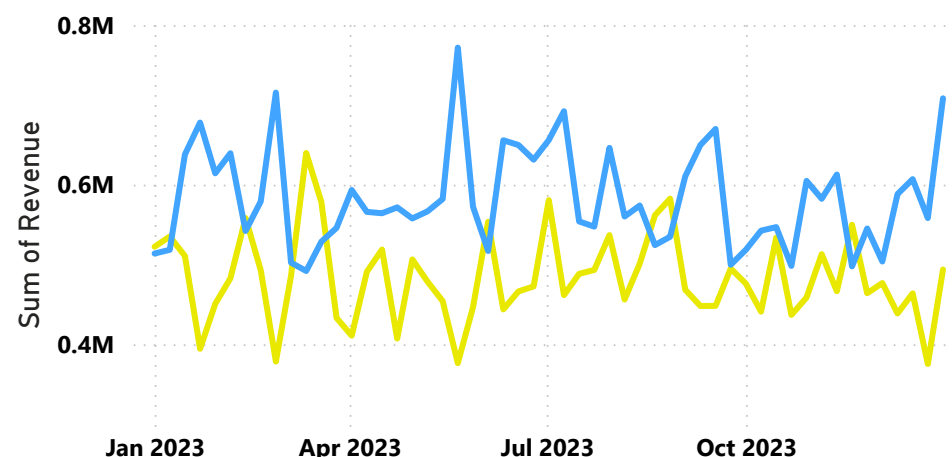
3.2

Income

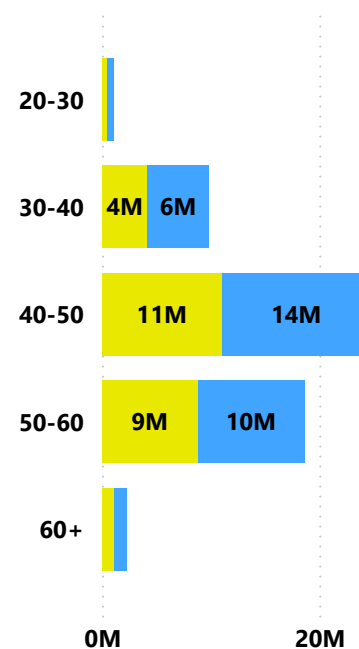
588M

Revenue by Year, Month, Day and Gender

Gender ● F ● M



Revenue by Age Group



M

31M

F

26M

Swipe

Online

Chip

Gold

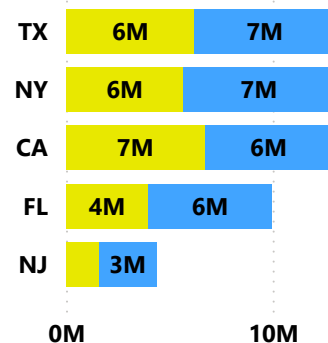
Silver

Blue

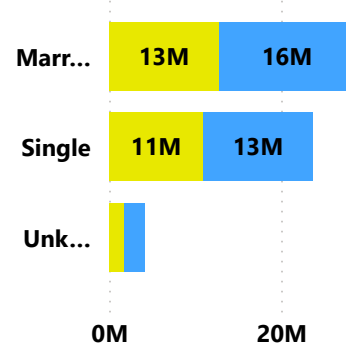
Platinu...

Customer_Job	Sum of Revenue	Sum of Interest_Earned	Sum of Income
Blue-collar	7040606	967751	73516911
Businessman	17697472	2584604	190350431
Govt	8335534	1182231	90834727
Retirees	4617448	641692	49619308
Selfemployeed	8542826	1141510	77659931
White-collar	10283124	1464691	105618475
Total	56517011	7982480	587599783

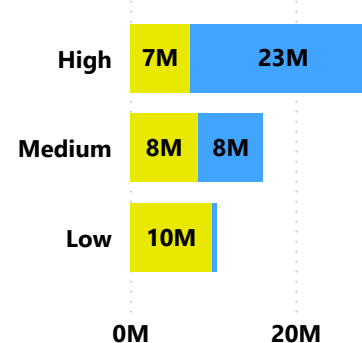
Top 5 State



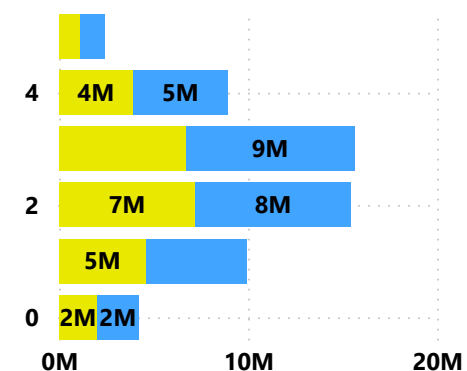
Revenue by Marital Status



Revenue by Income Group



Revenue by Dependent Count



Revenue by Education Level

