

Week_Num1	previous_Week_Revenue	Current_Week_Revenue	wow_char
52	1,070,439.10	933,134.43	-12.
51	1,026,549.11	1,070,439.10	4.
50	980,152.37	1,026,549.11	4.
49	1,008,776.60	980,152.37	-2.
48	1,047,120.33	1,008,776.60	-3.
47	1,078,915.24	1,047,120.33	-2.
46	1,094,926.59	1,078,915.24	-1.
45	1,063,063.37	1,094,926.59	3.
44	934,631.07	1,063,063.37	13.
43	1,080,205.07	934,631.07	-13.
42	982,074.00	1,080,205.07	9.

Delinquent_Acc	%GT Count of Delinquent_Acc
0	93.93%
1	6.07%
Total	100.00%

Activation_30_Days	%GT Count of Activation_30_Days
0	42.53%
1	57.47%
Total	100.00%

Sum of Total_Trans_Amt by Year, Quarter, Month and Day



Credit Card Transaction Report

Revenue

55M

Amount

45M

Interest

8M

Count

656K

Low

Medium

High

Week_Start_Date

All

Q2

Q3

Q1

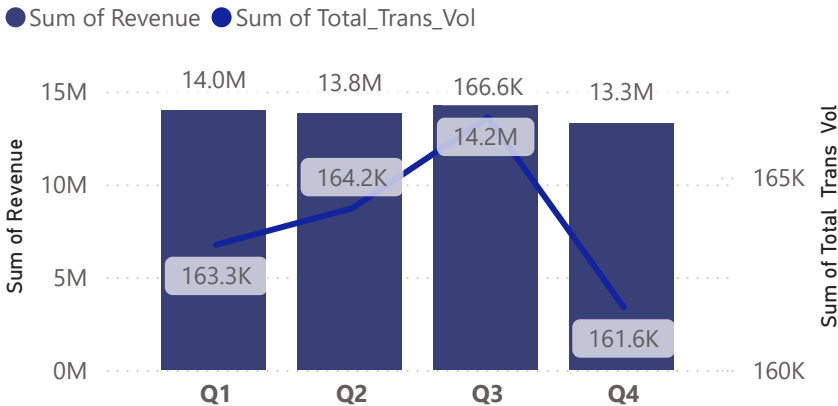
Q4

F

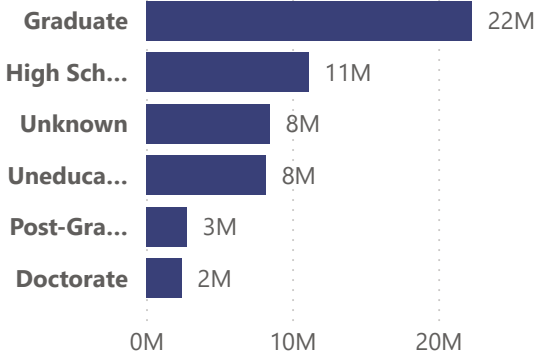
M

Card_Category	Sum of Revenue	Sum of Total_Trans_Amt	Sum of Interest_Earned
Blue	46139398	36957875	6495888
Silver	5586332	4586746	812081
Gold	2454072	2024078	373784
Platinum	1135608	953314	161629
Total	55315410	44522013	7843382

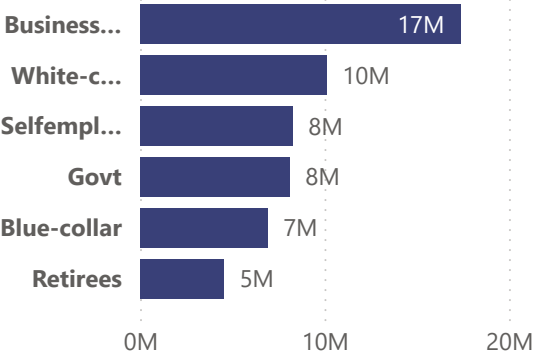
QTR Revenue and Total Transactions Count



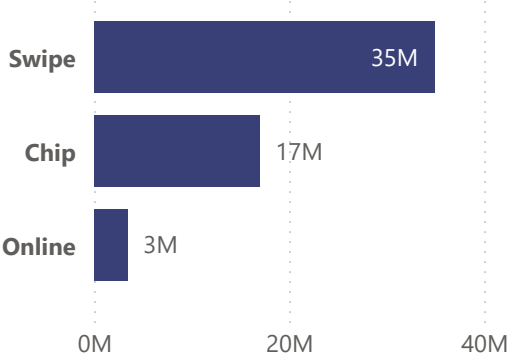
Sum of Revenue by Education_Level



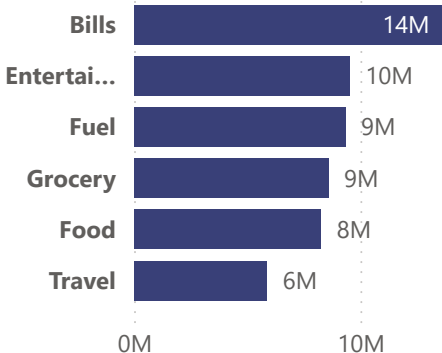
Sum of Revenue by Customer_Job



Sum of Revenue by Use Chip



Sum of Revenue by Exp Type



Credit Card Customer Report

Revenue

55M

Income

576M

Interest

8M

CSS

3.19

Q2

Q3

Q1

Q4

Week_Start_Date

All

M

30M

F

25M

Blue

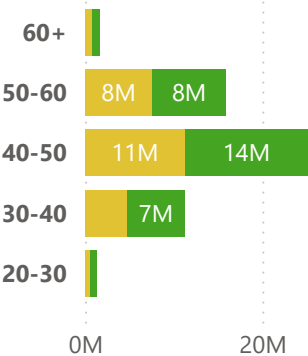
Gold

Plati...

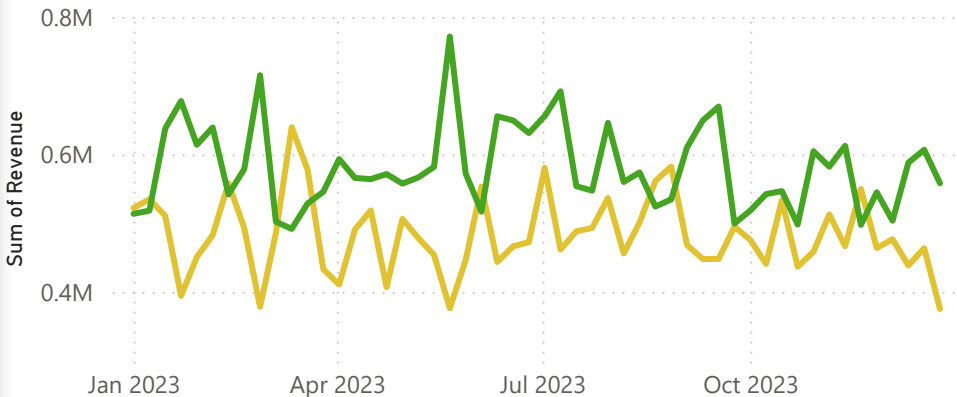
Silver

Customer_Job	Sum of Revenue	Sum of Interest_Earned	Sum of Income
Businessman	17387832	2539390	186959919
White-collar	10114656	1441074	103930055
Govt	8111701	1160016	88773989
Selfemployeed	8261758	1119742	75313288
Blue-collar	6904279	952801	72262158
Retirees	4535184	630359	48675030
Total	55315410	7843382	575914439

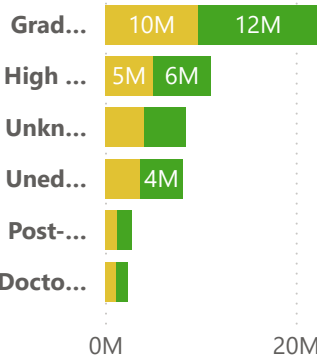
Revenue by AgeGroup



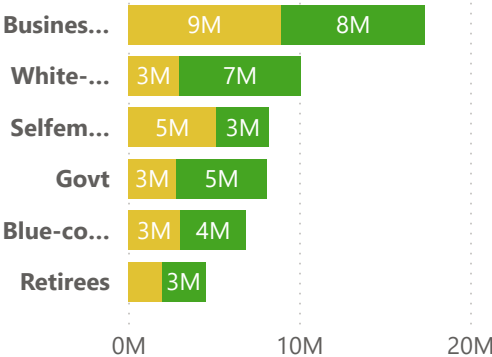
Revenue by Start of Week



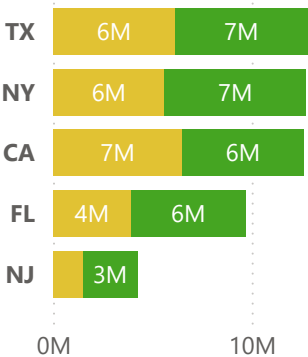
Revenue by Education



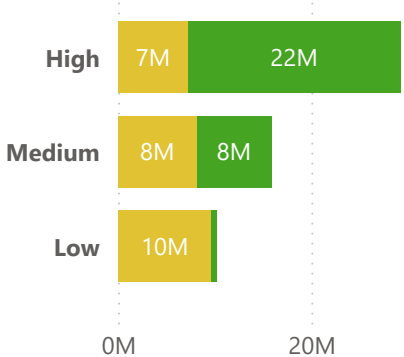
Revenue by Customer_Job



Revenue by state_cd



Revenue by IncomeGroup



Revenue by Marital_Status

