

# Credit Card Customer Report

Total Revenue

57M

Total Interest

8M

Income

588M

CSS

3.19

Q4

Q3

Q2

Q1

Week Start Date

All

High

Medium

Low

Gold

Silver

Blue

Platinum

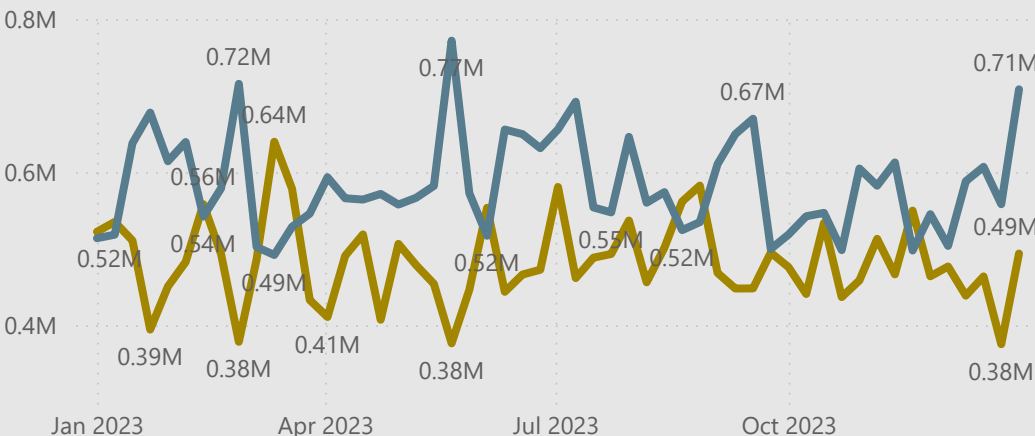
M

31M

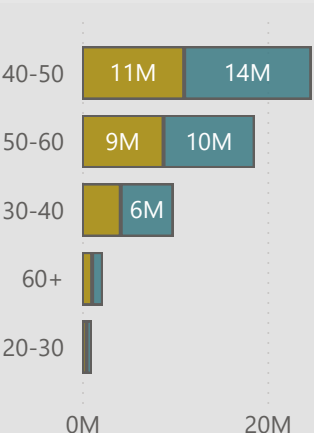
F

26M

## Revenue vs Gender

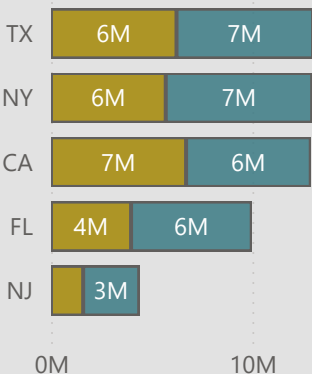


## Age Group

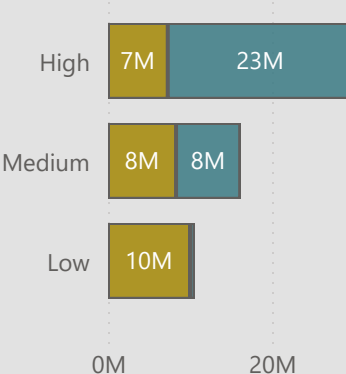


customer_job	Sum of Revenue	Sum of income	Sum of total_trans_amt
Blue-collar	7,040,606	73,516,911	5,602,930
Businessman	17,697,472	190,350,431	14,538,883
Govt	8,335,534	90,834,727	6,701,573
Retirees	4,617,448	49,619,308	3,689,646
Selfemployed	8,542,826	77,659,931	6,640,301
White-collar	10,283,124	105,618,475	8,359,688
Total	56,517,011	587,599,783	45,533,021

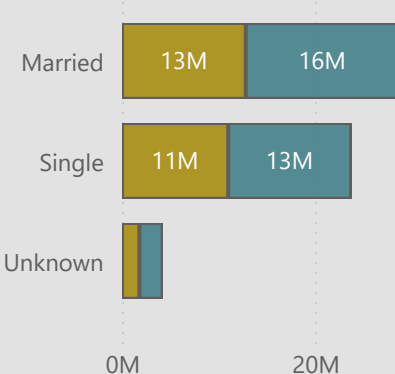
## Top 5 States



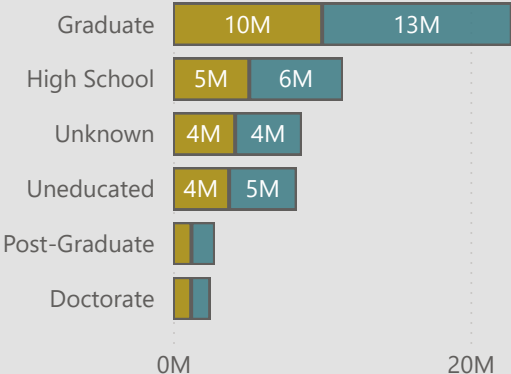
## Income Group



## Marital Status



## Education Level



## Expenditure Type

