



Home



Best/Worst Sellers

BUSIEST DAYS & TIMES

DAYS

Orders are **highest** on weekends
Thursday, Friday, Saturday evening,

MONTHLY

There are **maximum** orders from
month of **January, March, May, July, August**

SALES PERFORMANCE

CATEGORY

Classic & Supreme contributes to
maximum sales & total orders,

SIZE

Large size pizza contributes to
maximum sales



\$817.9K

Total Revenue



21,350

Total Orders



38.31

Avg Order Value



49,574

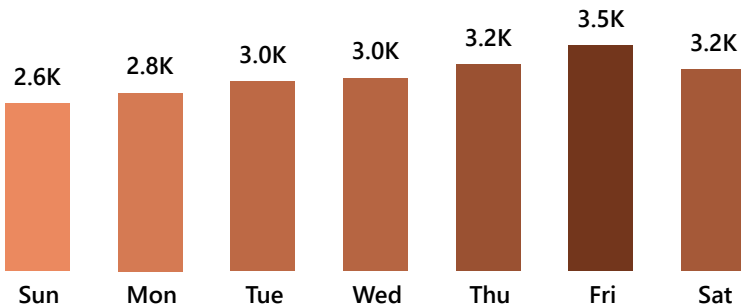
Total Pizzas Sold



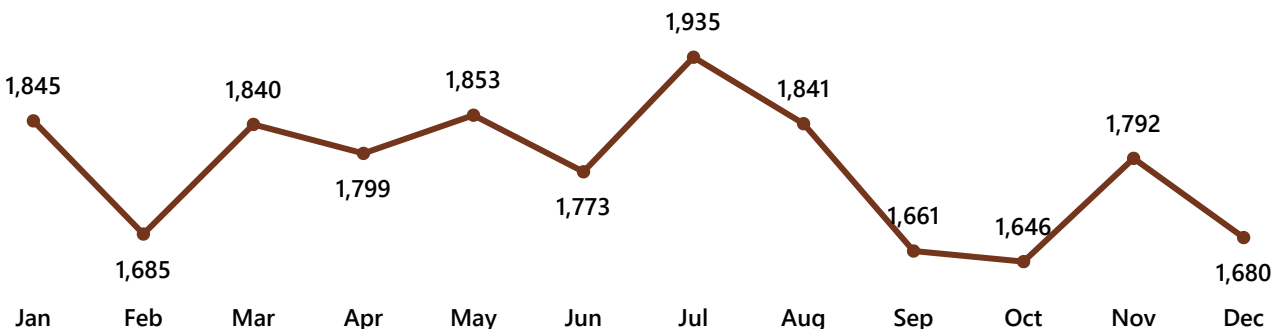
2.32

Avg Pizzas Per Order

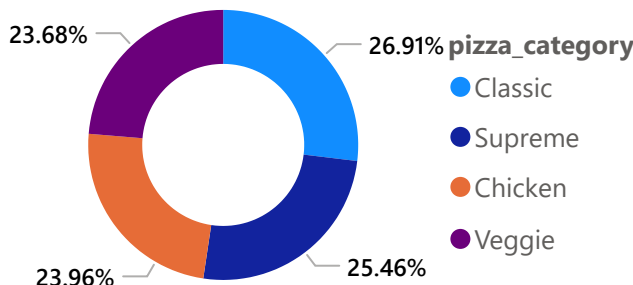
Daily Trend for Total Orders



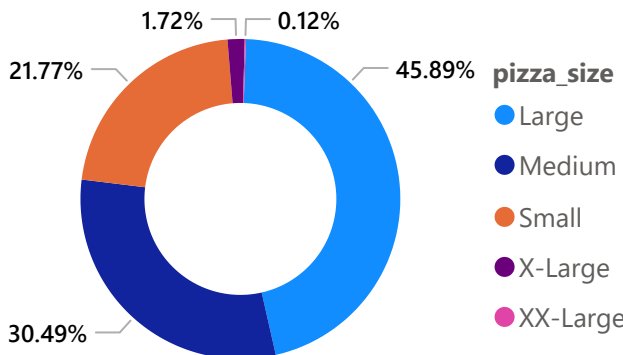
Monthly Trend for Total Orders



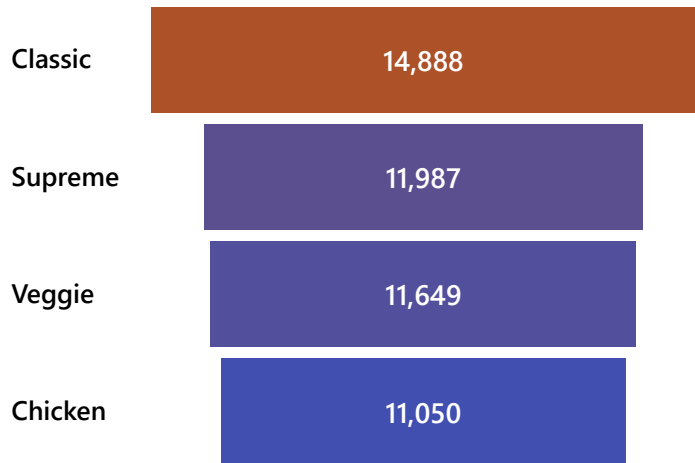
% of Sales by Pizza Category



% of Sales by Pizza Size



Total Pizzas Sold by Pizza Category





Home



Best/Worst Sellers



BEST SELLERS

REVENUE

The Thai Chicken Pizza contributes to maximum Revenue

QUANTITY

The Classic Deluxe Pizza contributes to maximum Total Quantities

TOTAL ORDERS

The Classic Deluxe Pizza contributes to maximum Total Orders

WORST SELLERS

REVENUE

The Brie Carre Pizza contributes to minimum Revenue

QUANTITY

The Brie Carre Pizza contributes to minimum Total Quantities

TOTAL ORDERS

The Brie Carre Pizza contributes to minimum Total Orders



\$817.9K

Total Revenue



21,350

Total Orders



38.31

Avg Order Value



49,574


Total Pizzas Sold




2.32

Avg Pizzas Per Order


Top 5 Best Pizzas by Revenue



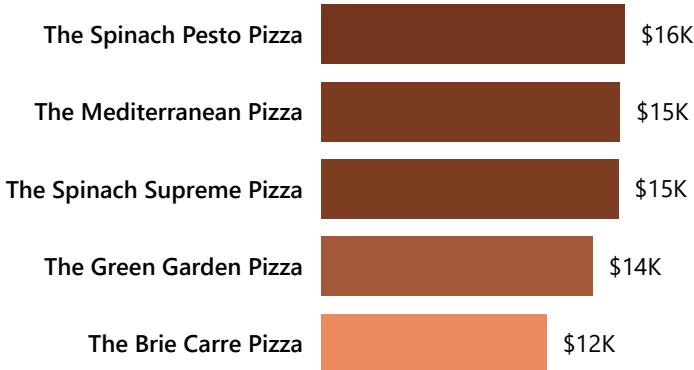
Top 5 Best Pizzas by Quantity



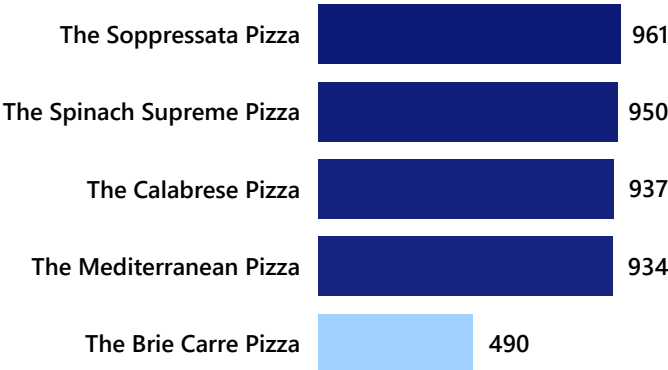
Top 5 Best Pizzas by Total Orders



Bottom 5 Pizzas by Revenue



Bottom 5 Pizzas by Quantity



Bottom 5 Pizzas by Total Orders

