

# Credit Card Transaction Report

Tra Count

656K

Revenue

55M

Tr\_Amount

45M

Interest

8M

Card_Category	Sum of Revenue	Sum of Total_Trans_Amt	Sum of Interest_Earned
Platinum	11,35,608.05	953314	1,61,629.05
Gold	24,54,072.16	2024078	3,73,784.16
Silver	55,86,332.28	4586746	8,12,081.28
Blue	4,61,39,397.74	36957875	64,95,887.74
<b>Total</b>	<b>5,53,15,410.23</b>	<b>44522013</b>	<b>78,43,382.23</b>

Week Start Date

All

Card Category

All

F

M

Low

Med...

High

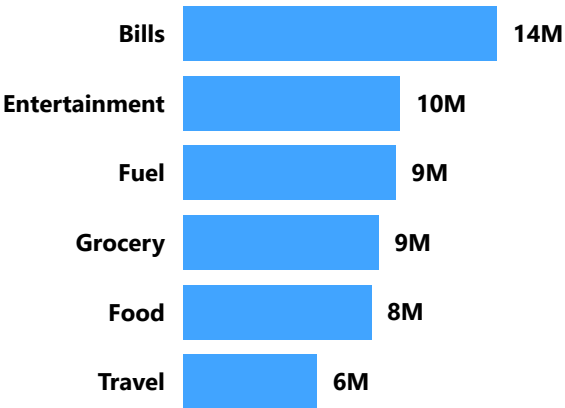
Q4

Q2

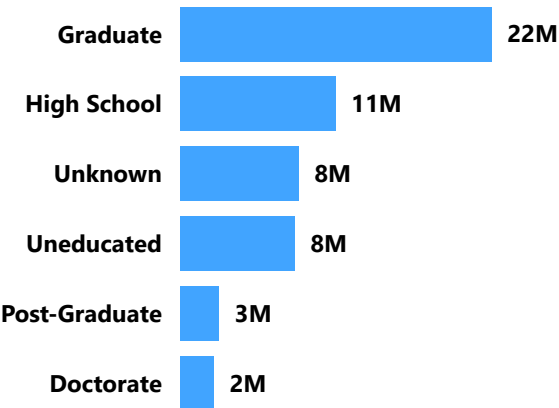
Q3

Q1

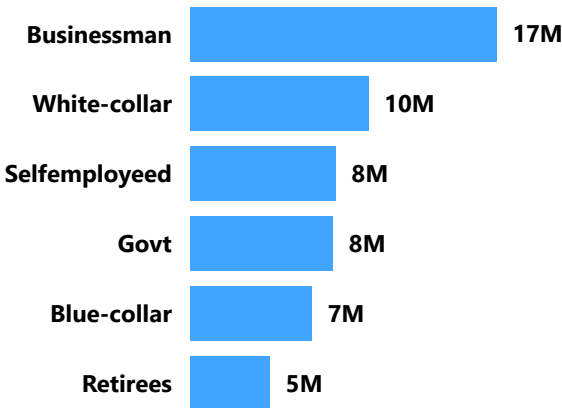
## Revenue by Exe type



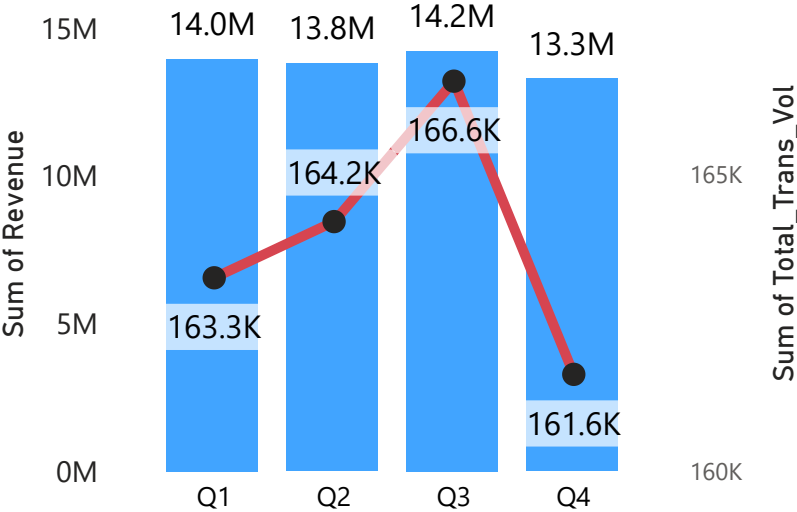
## Revenue by Edu Level



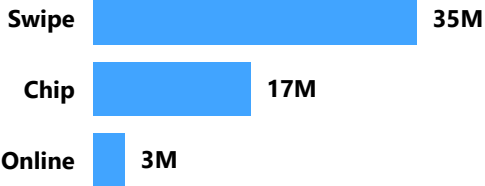
## Revenue by Job type



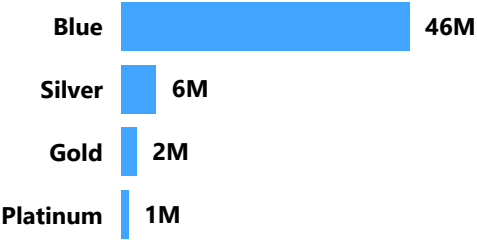
## Revenue and total\_Trans\_by Qtr



## Revenue by Card use



## Revenue by Card Category



# Credit Card Customer Report

Week Start Date

All

Card Category

All

Q4

Q3

Q2

Q1

CSS

3.19

Revenue

55M

Income

576M

Interest

8M

M

30.22M

F

25.09M

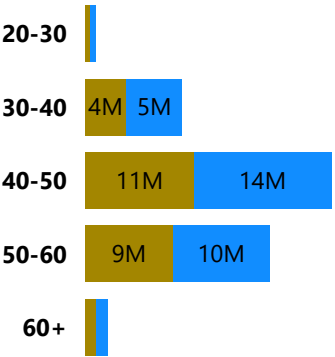
Swipe

Online

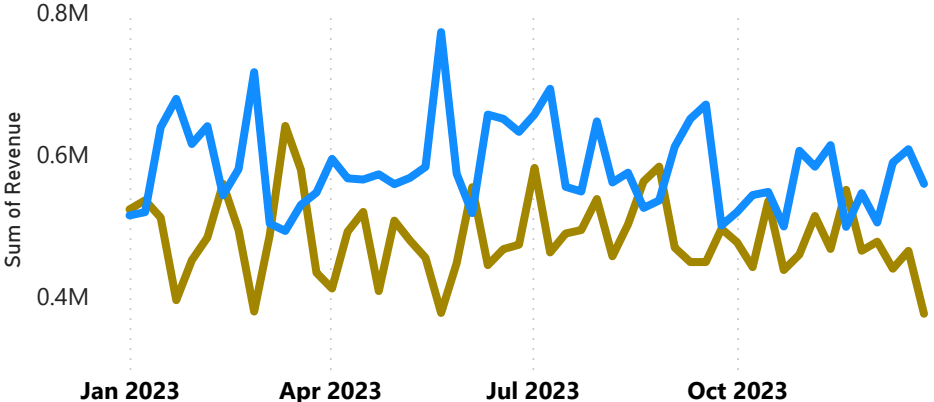
Chip

Customer_Job	Sum of Revenue	Sum of Income	Sum of Interest_Earned
Blue-collar	69,04,278.57	72262158	9,52,800.57
Businessman	1,73,87,832.31	186959919	25,39,390.31
Govt	81,11,701.37	88773989	11,60,016.37
Retirees	45,35,184.24	48675030	6,30,359.24
Selfemployed	82,61,757.81	75313288	11,19,741.81
White-collar	1,01,14,655.93	103930055	14,41,073.93
<b>Total</b>	<b>5,53,15,410.23</b>	<b>575914439</b>	<b>78,43,382.23</b>


Revenue by Age Group



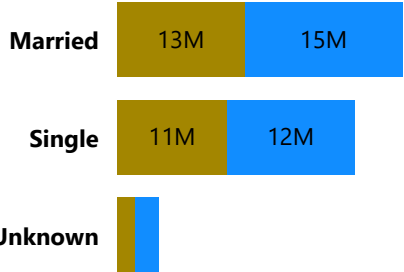
Revenue By Week



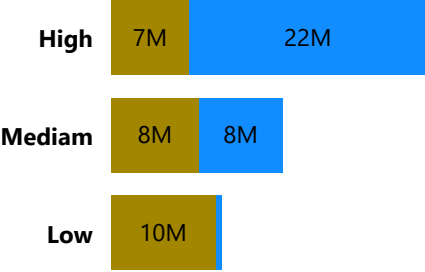
Revenue by Top 5 State



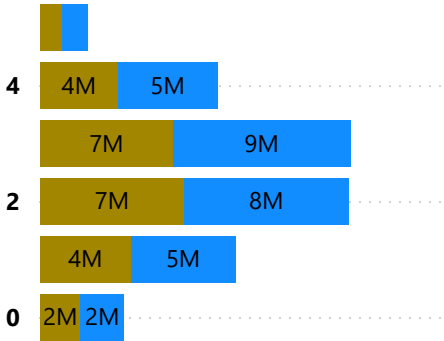
Revenue by Marital Status



Revenue by Income Group



Revenue by Dependent count



Total Revenue by Age Group

