



Overall



Vehicle Type



Revenue



Cancellation



Ratings

Date

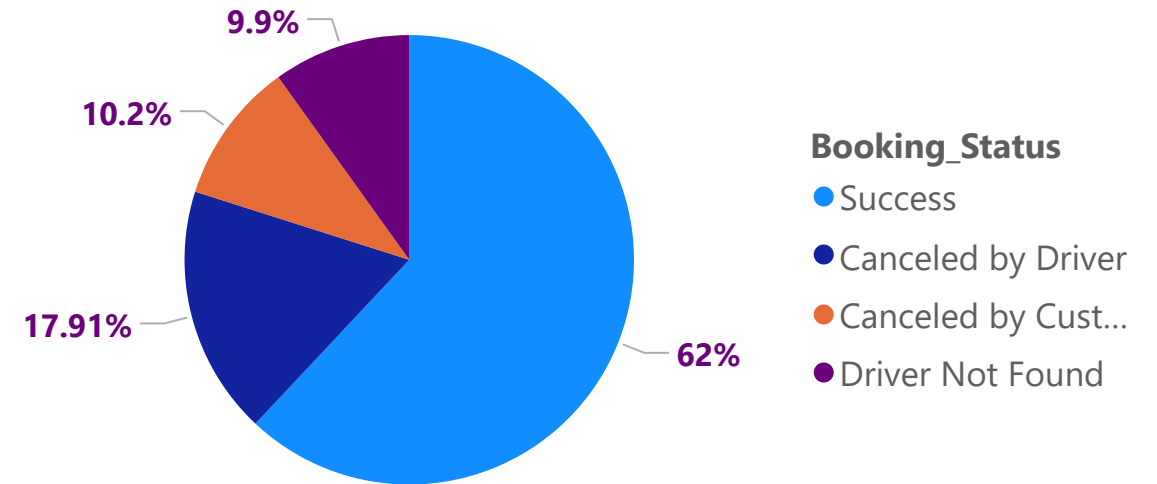
01-07-2024

30-07-2024

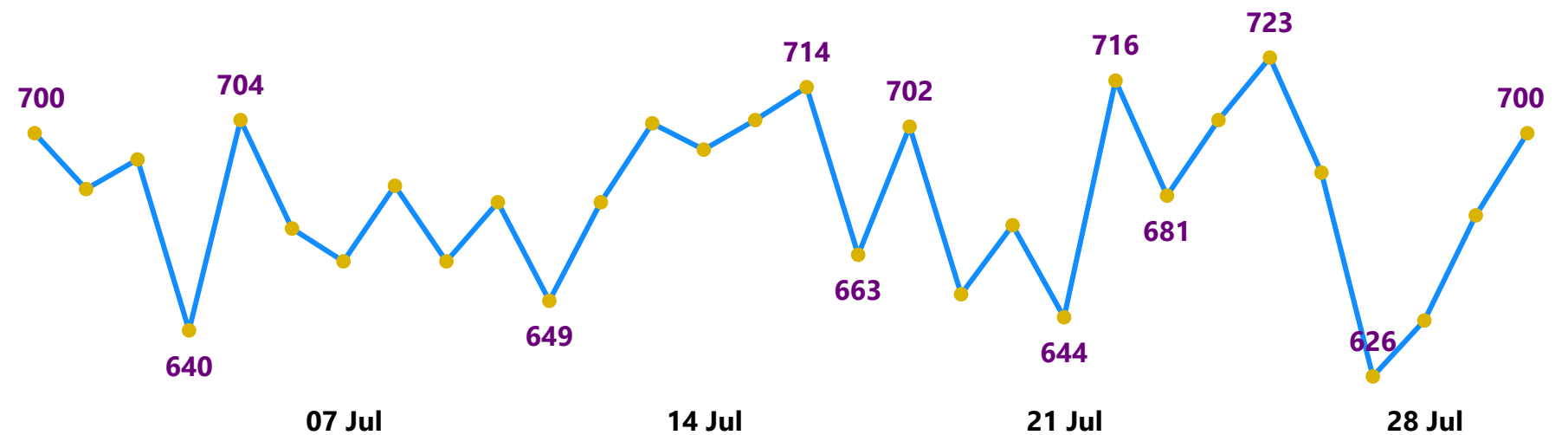
Total Booking
20407

Total Value
7M

Booking status Background



Ride valuem over Time





Overall



Vehicle Type



Revenue



Cancellation



Ratings

01-07-2024



30-07-2024



Vehicle Type	Total Booking Value	Success Booking Value	Avg. Distance Travelled	Total Distance Travelled
 Prime Sedan	1.67M	1.06M	15.27	44.97K
 Prime SUV	1.58M	0.96M	15.19	44.73K
 Prime Plus	1.54M	0.93M	14.87	41.46K
 Mini	1.57M	0.97M	15.72	45.06K
 Auto	1.59M	0.99M	6.21	18.12K
 Bike	1.58M	0.99M	16.16	47.64K
 E-Bike	1.62M	0.99M	15.68	46.99K



Overall



Vehicle Type



Revenue

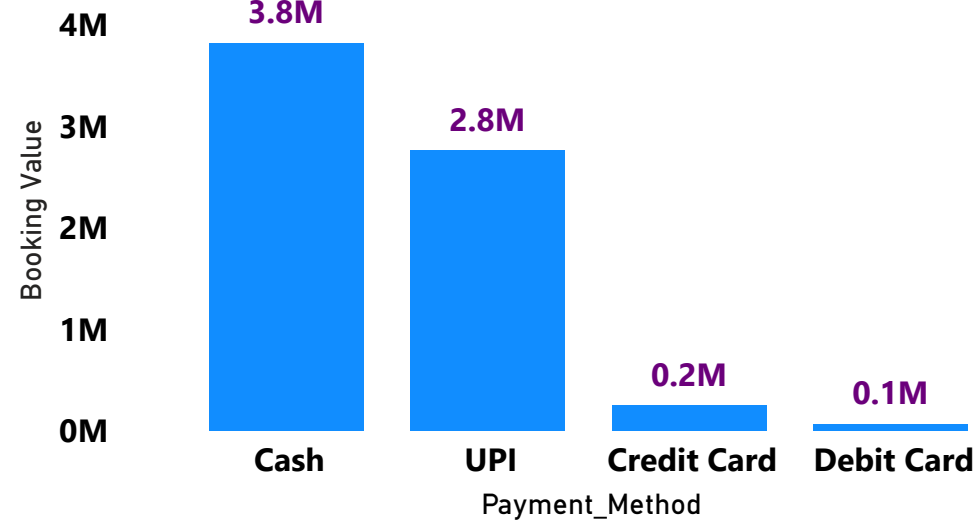


Cancellation



Ratings

Revenue By Payment_Method



Date

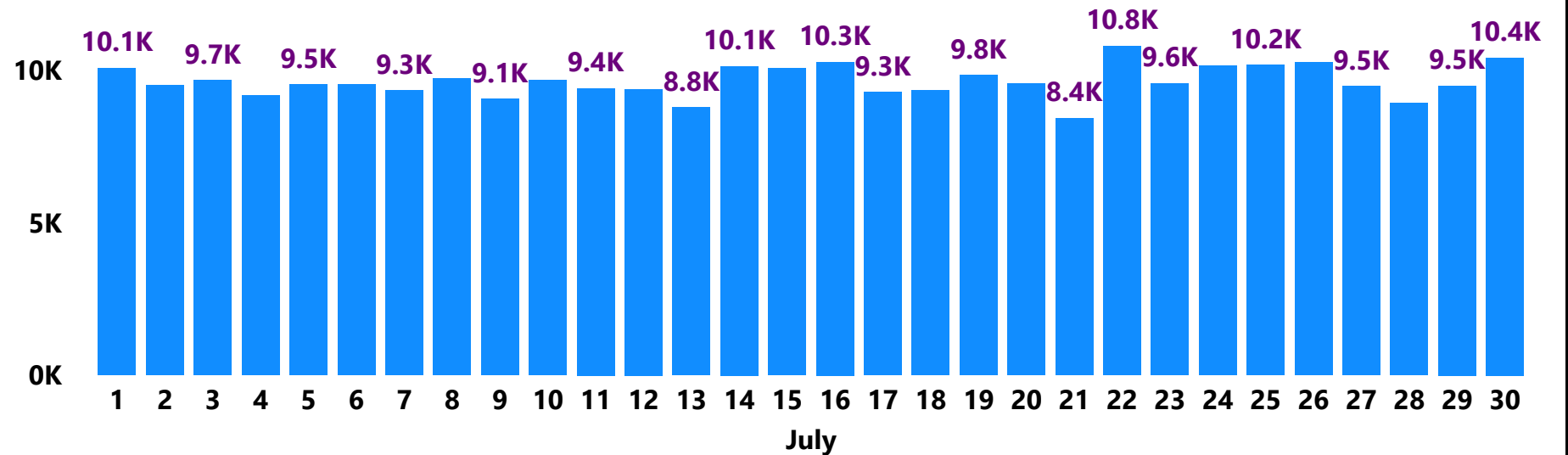
01-07-2024

30-07-2024

Top 5 Customers

Booking_ID	Sum of Booking_Value
CNR2811284234	2994
CNR4371152749	2999
CNR6303751055	2887
Total	14981

Day Wise Ride Distance





Overall



Vehicle Type



Revenue



Cancellation



Ratings

Date

01-07-2024



30-07-2024



Total Booking

20407

Success Booking

12652

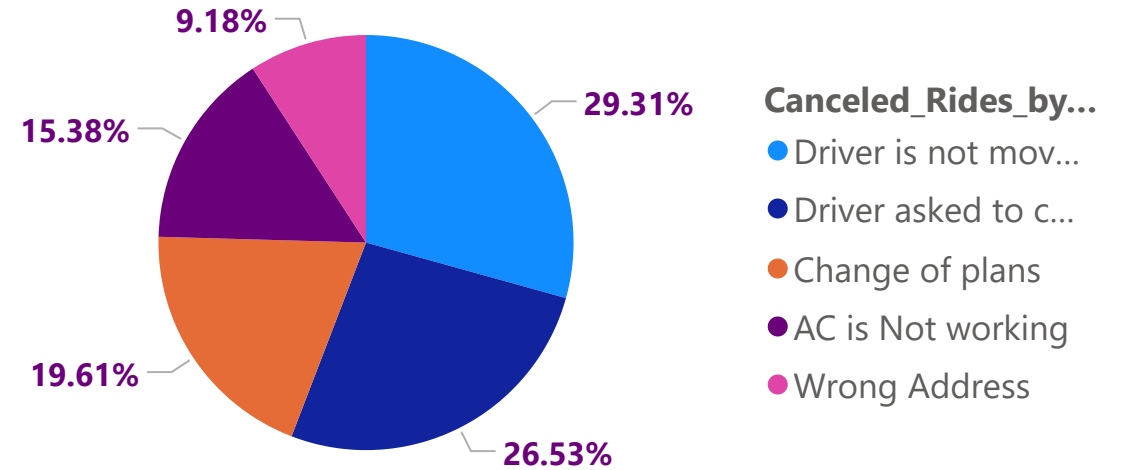
Cancelled Booking

5735

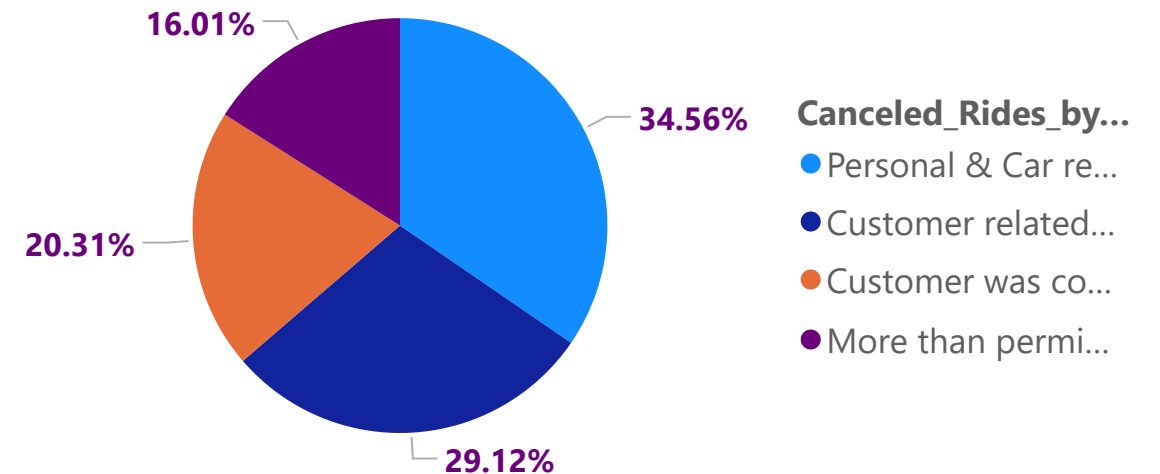
Cancellation Rate(%)

28.10

Cancelled Ride By Customer



Cancelled Ride By Driver





Overall



Vehicle Type



Revenue



Cancellation



Ratings

Date

01-07-2024



30-07-2024



Driver Rating

Prime Sedan	Prime SUV	Prime Plus	Mini	Auto	Bike	E-Bike
4.00	4.00	4.01	3.99	3.99	3.99	4.00

Customer Rating

Prime Sedan	Prime SUV	Prime Plus	Mini	Auto	Bike	E-Bike
3.99	3.98	4.00	4.02	4.00	3.98	3.98