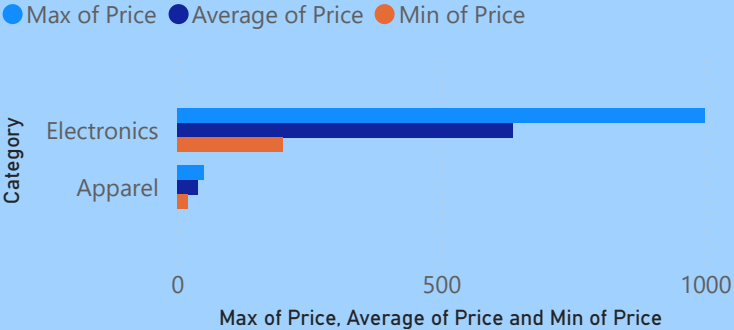
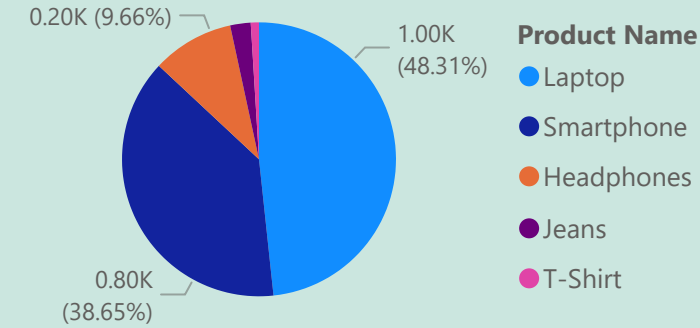


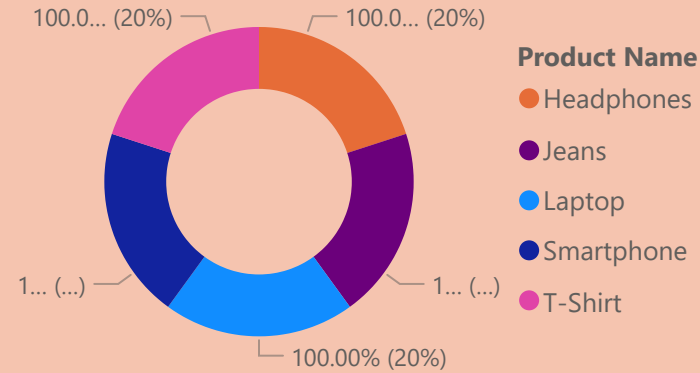
Max of Price, Average of Price and Min of Price by Category



Average of Price by Product Name



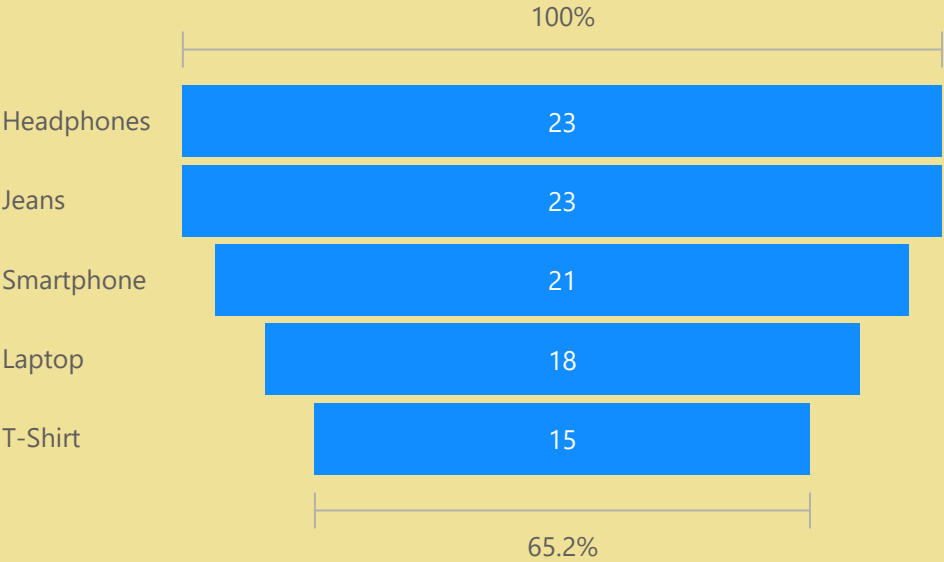
%GT Count of Gender by Product Name



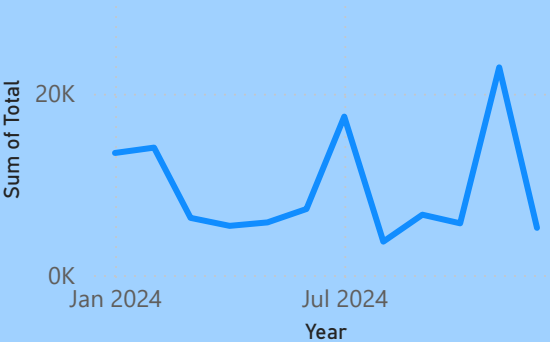
Dashboard

Age	Count of Age	Name	Customer ID	Gender	Regi
46	1	Abigail Taylor	C0010	Female	R000
24	1	Alexandra Wilson	C0030	Male	R000
31	1	Amanda Curtis	C0043	Female	R000
32	1	Andrea Thomas	C0018	Male	R000
24	1	Angel Zamora	C0023	Male	R000
19	1	Anthony Carlson	C0011	Female	R000
69	1	Anthony Salazar	C0039	Male	R000
45	1	Anthony Taylor	C0036	Male	R000
22	1	Austin Hanson	C0035	Male	R000
Total		50			

Count of Quantity by Product Name



Sum of Total by Year and Month



Product Name

- ☐ Headphones
- ☐ Jeans
- ☐ Laptop
- ☐ Smartphone
- ☐ T-Shirt

Sum of Total by Product Name

