

## Credit Card Transaction Report

Revenue

55M

Amount

45M

Count

656K

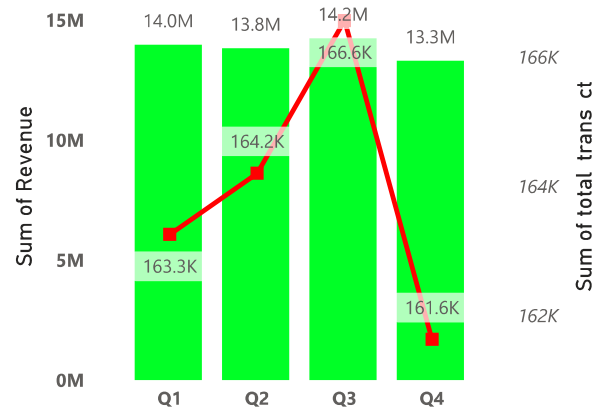
Interest

8M

card_category	Sum of Revenue	Sum of total_trans_amt	Sum of interest_earned
Blue	46139398	36957875	6495888
Silver	5586332	4586746	812081
Gold	2454072	2024078	373784
Platinum	1135608	953314	161629
Total	55315410	44522013	7843382

### Qtr Revenue and Total Trans count

● Sum of Revenue ■ Sum of total\_trans\_ct



week\_start\_date

All

Q4

Q3

Q2

Q1

F

M

Silver

Blue

Gold

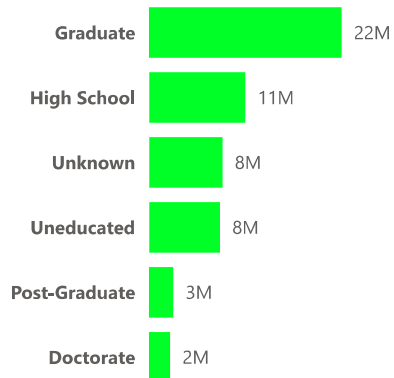
Platinum

less than 35K (low)

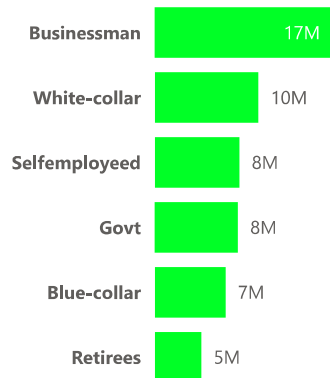
35K-70K (Mid)

70K+ (High)


### Revenue by Education level



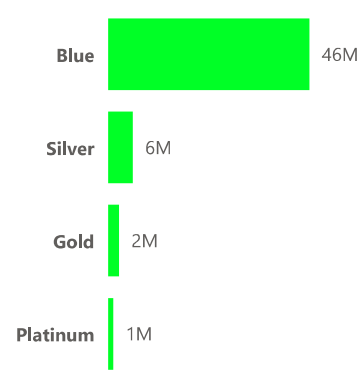
### Revenue by Job type



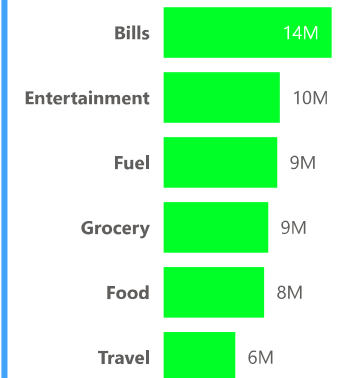
### Revenue by Used Chip



### Revenue by Card Category



### Revenue by Expenditure type



Quick measure