

Financial Analysis Dashboard

\$127.41M

Total Revenue

\$39.04K

Average Revenue

9

Total Country

3,264

Total Transaction

Years

All

Quarter

QTR 1

QTR 2

QTR 3

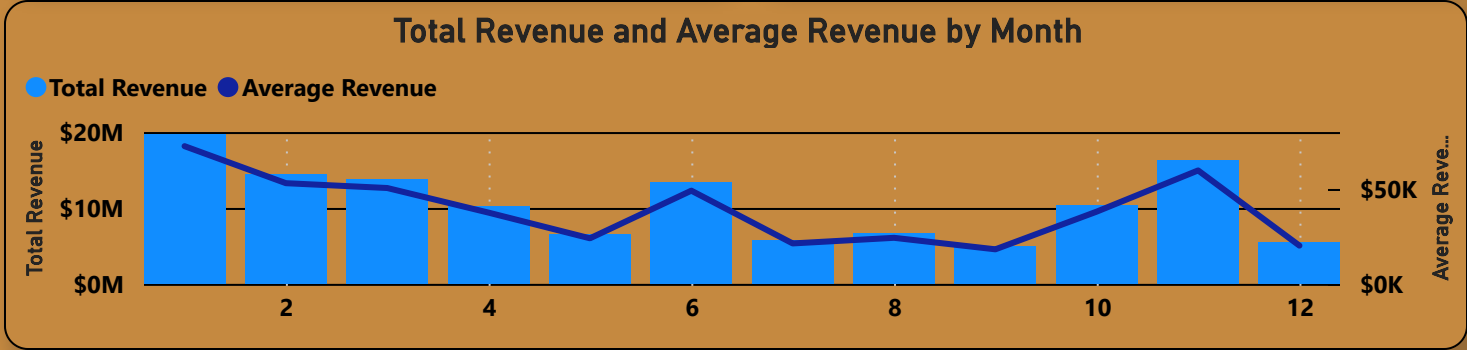
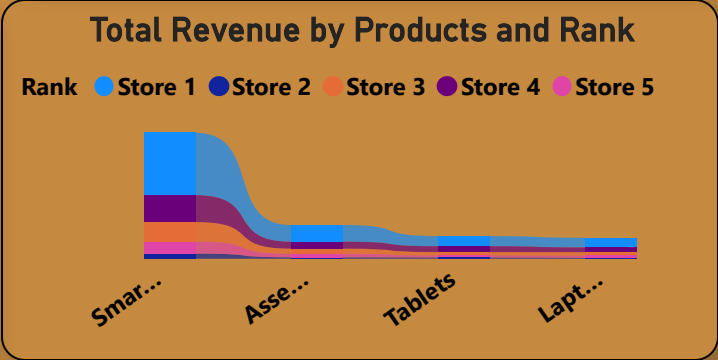
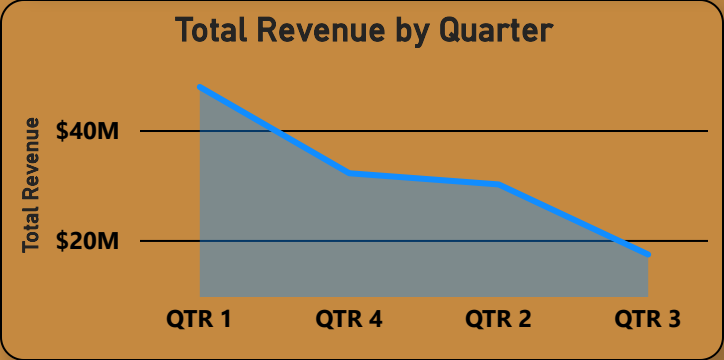
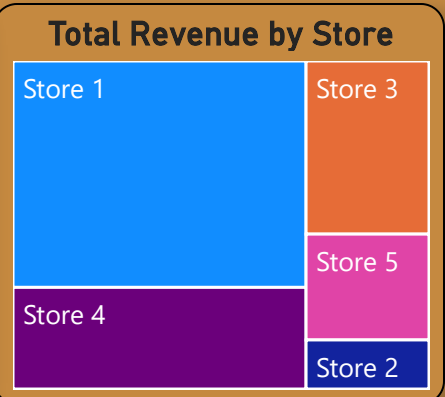
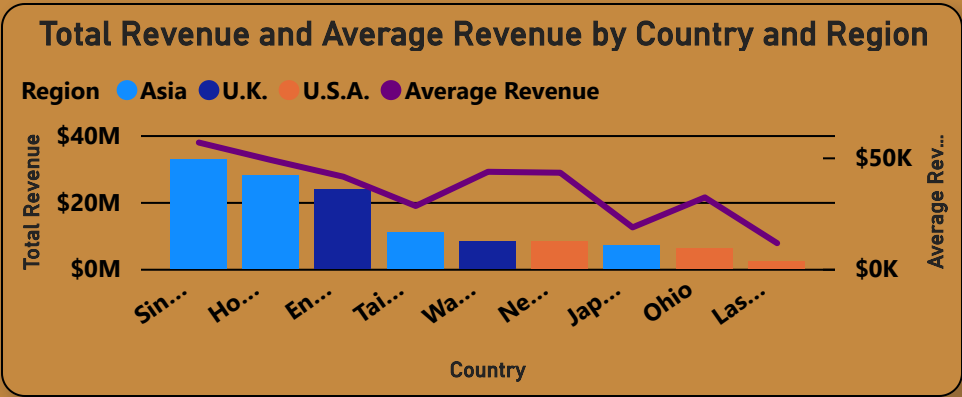
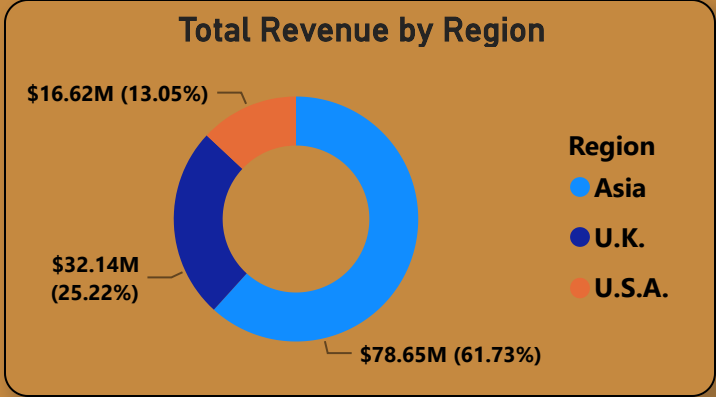
QTR 4

Rank

Store 1

Store 2

Store 3



Sales Reps	Total Transaction	Total Revenue
Aaron C.	192	\$2,163,330.7071
Andrew T.	192	\$20,920,686.972
Bryan K.	192	\$8,273,187.8874
Claire P.	192	\$6,930,946.2836
Dennis C.	192	\$8,649,488.0586
Edson L.	192	\$3,453,300.7095
Emma J.	192	\$2,200,990.7687
George C.	192	\$6,147,842.0364
Jansen B.	192	\$13,743,773.059
Jason W.	192	\$8,313,976.4537
Louis N.	192	\$19,008,610.840
Michelle L.	192	\$3,384,749.7755
Simon W.	192	\$2,113,133.0432
Total	3,264	\$127,414,058.92