

HR ANALYTICS DASHBOARD

Human Resources

Research & Development

Sales

Count of Employee

1470

Attrition

237

Attrition Rate

16,1 %

Avg. Age

37

Avg. Salary

6,5K

Avg. Years

7,0

Attrition by Gender

Male

150

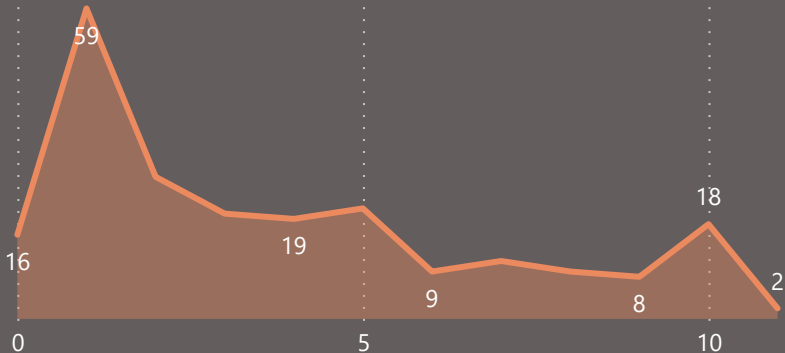
Female

87

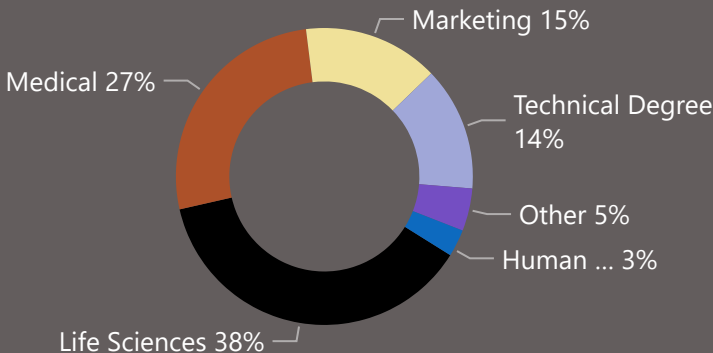
Job Satisfaction Pole

JobRole	1	2	3	4	Total
Healthcare Representative	2	2	1	4	9
Human Resources	5	2	3	2	12
Laboratory Technician	20	8	21	13	62
Manager	1	2	1	1	5
Manufacturing Director	2	2	4	2	10
Research Director	0	1	1	0	2
Research Scientist	13	10	15	9	47
Sales Executive	16	9	18	14	57
Sales Representative	7	10	9	7	33
Total	66	46	73	52	237

Attrition by Job Experience



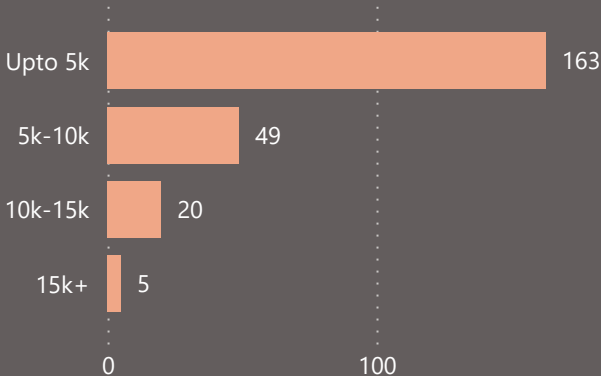
Attrition by Education



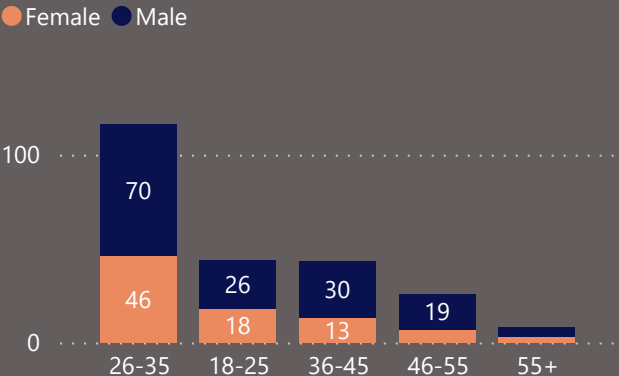
Satisfaction Rate



Attrition by Salary



Attrition by Age & Gender



Attrition by Job Role

