



Product_Brand	Total Transaction	Total Profit	Profit Margin	Return Rate
BBB Best	5.254	\$19.375	62,10 %	0,90 %
Best Choice	6.000	\$25.901	60,60 %	0,84 %
Better	4.073	\$13.193	61,14 %	1,04 %
Big Time	5.797	\$23.710	60,26 %	0,97 %
Bravo	3.689	\$16.322	59,01 %	0,85 %
Carlson	3.724	\$15.266	61,09 %	1,08 %
Carrington	5.622	\$21.468	59,52 %	0,89 %
CDR	4.574	\$18.008	59,03 %	1,00 %
Cormorant	5.382	\$22.502	61,52 %	0,90 %
Denny	5.223	\$23.050	58,07 %	0,91 %
Ebony	7.685	\$29.749	59,82 %	0,95 %
Fast	6.188	\$24.747	61,05 %	1,09 %
Fort West	6.175	\$23.951	59,79 %	0,92 %
Golden	5.218	\$19.403	58,71 %	0,91 %
Hermanos	8.071	\$33.167	58,54 %	1,11 %
High Quality	5.323	\$24.008	60,00 %	1,03 %
High Top	7.153	\$28.503	60,39 %	1,01 %
Horatio	6.121	\$25.589	58,44 %	1,25 %
Imagine	5.225	\$21.742	61,51 %	0,98 %
Just Right	3.906	\$14.249	59,54 %	0,87 %
Landslide	4.951	\$15.987	58,63 %	0,97 %
Nationeel	6.499	\$27.446	60,47 %	1,11 %
PigTail	5.180	\$17.338	60,68 %	0,96 %
Plato	4.912	\$18.503	63,55 %	1,04 %
Pleasant	3.757	\$14.966	60,19 %	0,98 %
Red Wing	5.806	\$23.624	59,37 %	1,09 %
Sunset	5.856	\$20.803	60,49 %	1,04 %
Super	5.120	\$19.600	60,66 %	0,94 %
Tell Tale	7.694	\$29.926	58,04 %	1,00 %

Current Month Transaction

18.325✓
(+5.69%)

Current Month Profit

\$71,7K✓
(+5.61%)

Current Month Return

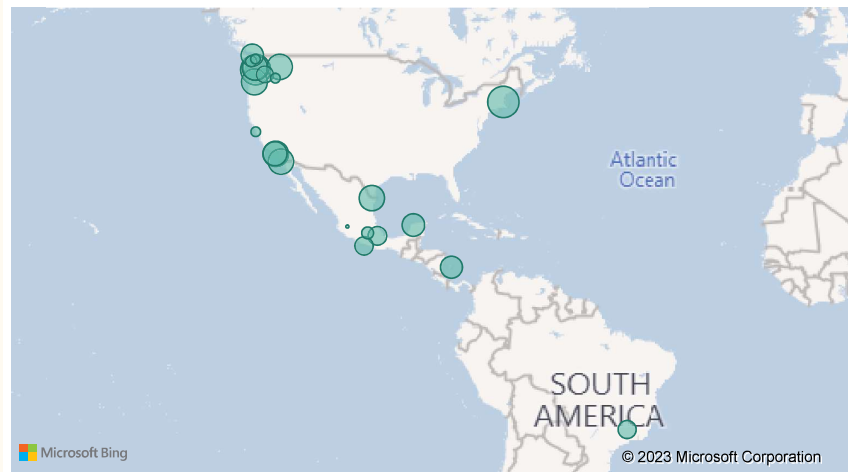
496!
(-2.9%)

Select all

Canada

Mexico

USA



USA

Mexico

Canada

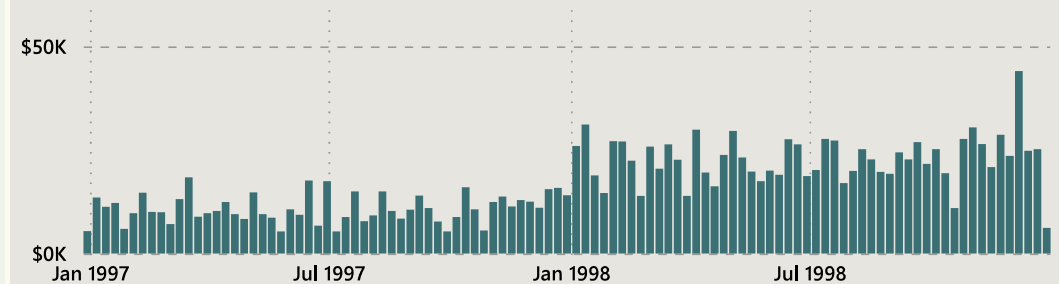
Revenue vs Target

\$125,17K
\$120,16K

Top 5 Store by Profit

Store_Name	Total Profit
Store 13	\$101.715
Store 17	\$94.088
Store 15	\$69.148
Store 11	\$68.857
Store 24	\$66.460

Weekly Revenue



269.720

Total Transection

\$1.764.546,44

Total Revenue

\$1.052.819

Total Profit

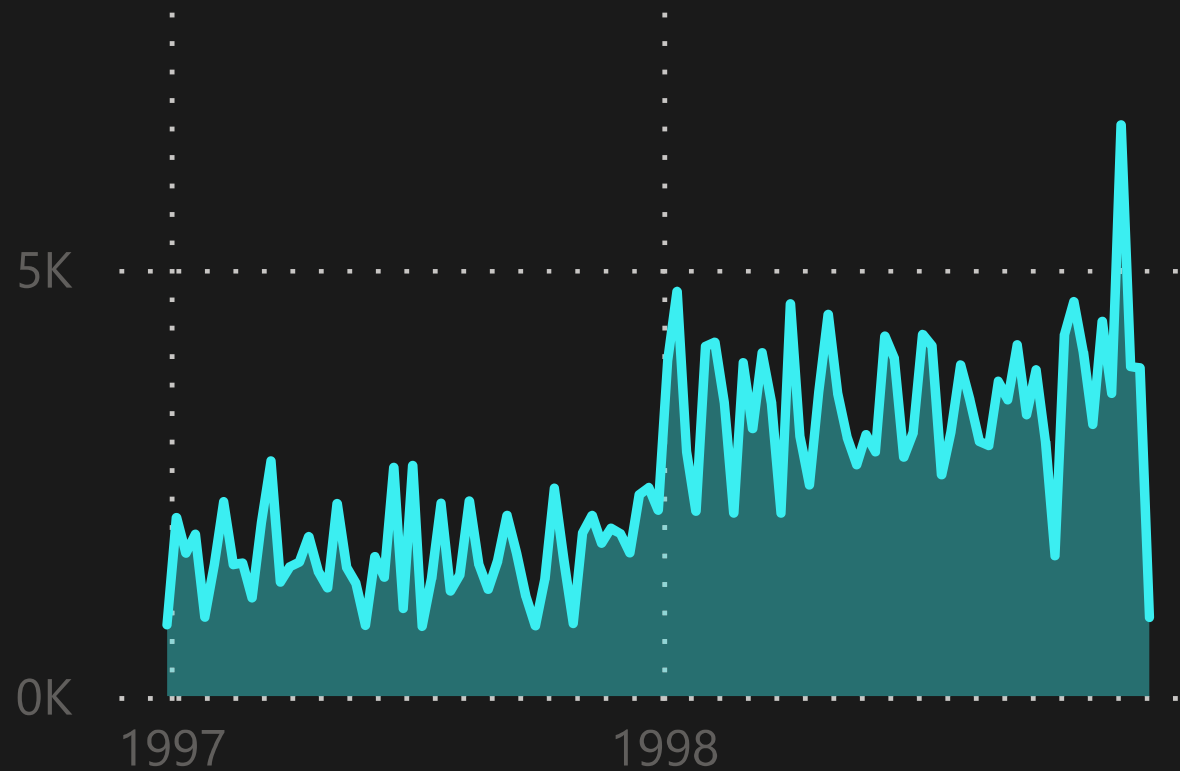
7087

Total Return

0,99 %

Return Rate

Weekly Transection



Store_Country	Total Revenue	Total Transection	Total Profit	Total Return
USA	\$1.177.956,44	180.823	\$702.790	4645
Mexico	\$478.915,66	72.806	\$285.687	1975
Canada	\$107.674,34	16.091	\$64.341	467
Total	\$1.764.546,44	269.720	\$1.052.819	7087